

# The Province of British Columbia's Approach to CONTINUOUS WATER-QUALITY SAMPLING PROGRAMS

#### Part 1 – Field and Lab Methods

George Butcher M.Sc. Water Stewardship Division Ministry of Environment

Linda Gregory PhD Consultant Mill Bay, BC

# Ideal Program

- Coordinated / Centralized
- Integrated
- Consistent
- Quality data
- Web-based, real-time

# **BC** Situation

- Forest Renewal BC / FIA (Forest Investment Account)
  - Community Watersheds
  - "Results Based" / Professional Reliance

Past Practise

"the water quality probes and data loggers used in these studies failed to generate usable data due to vandalism, as well as lack of maintenance, lack of calibration and general trouble shooting by field staff.

There is no evidence that the equipment installed was not capable of performing as anticipated"

# Present sites

## **Purpose / Applications**

- Monitor logging impacts
- Develop Water Quality Objectives
- Aid in development of watershed plan
- Trend monitoring and climate change
- Monitor Mountain Pine Beetle impacts
- Taste & Odour precursor study
- Post wildfire study

## **BC Protocol**

**Station Design** 

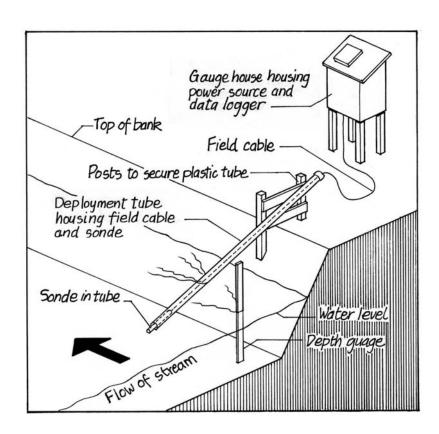
Field and Laboratory Procedures

**Validation** 

**Data Management** 

## **Station Design**





# Typical Sensor Lifespans

Temperature 5+ years

Conductivity 5+ years

pH / ORP 1-3 years

Dissolved Oxygen 3-5 years

Turbidity/ Chlorophyll 5+ years

ISE's months -1yr

# Station Design Field and

Field and Laboratory Procedures

**Validation** 

"3 judgements or premises"

**Data Management** 

# Field and Laboratory Procedures

**Field Visit** 



Priority #1: Ensure that the sensors are properly serviced

# Field and Laboratory Procedures

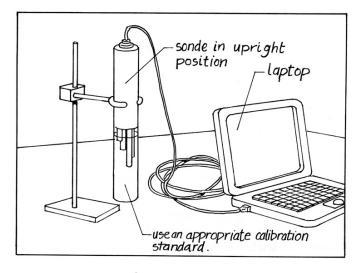
### Only One Sonde per site



Inspect



Clean




**Calibrate** 

#### **BC Field Conditions - Need for Stable Environment**



#### **BC Field Conditions - Need for Stable Environment**



## STABLE ENVIRONMENT

- Stable temperature
- Bench or table
- Storage facility for calibration standards and water
- Access to water and cleaning facilities
- Good lighting

# Stable Environment

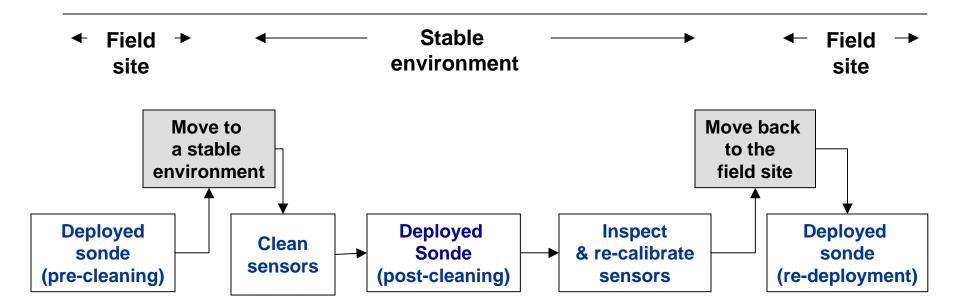








#### **Recommended Protocol in BC - 1**

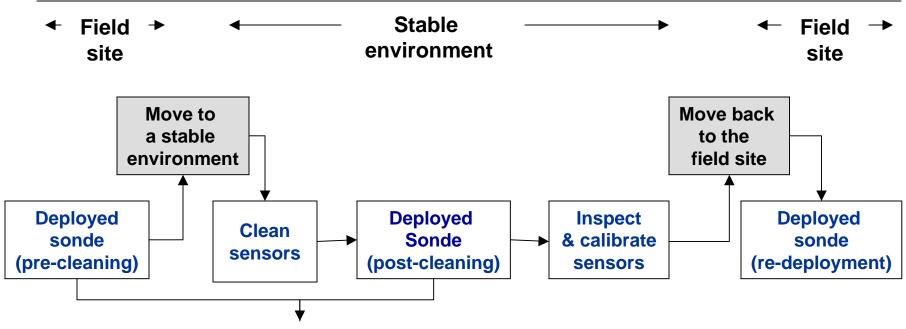


✓ a fresh sample of stream water is collected

✓ Sonde is transported separately

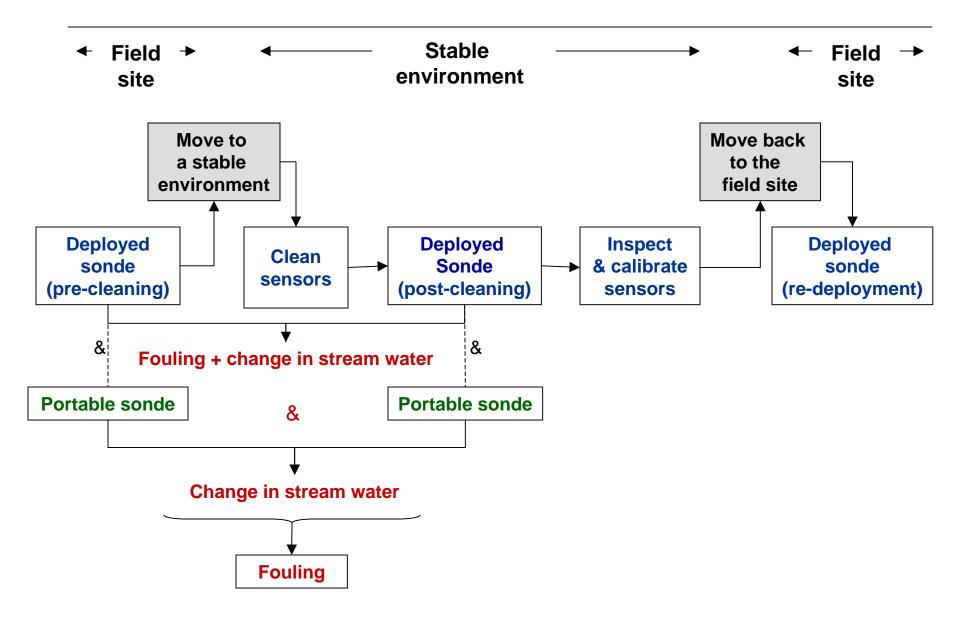
✓ Stream water used for both measurements

#### Recommended Protocol in BC - 2



Fouling + Change in stream water

#### Recommended Protocol in BC - 3

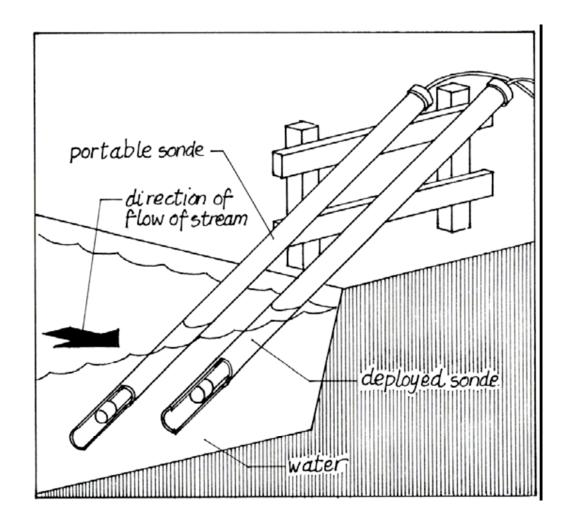


#### Minimal disturbance of the deployed sonde before cleaning

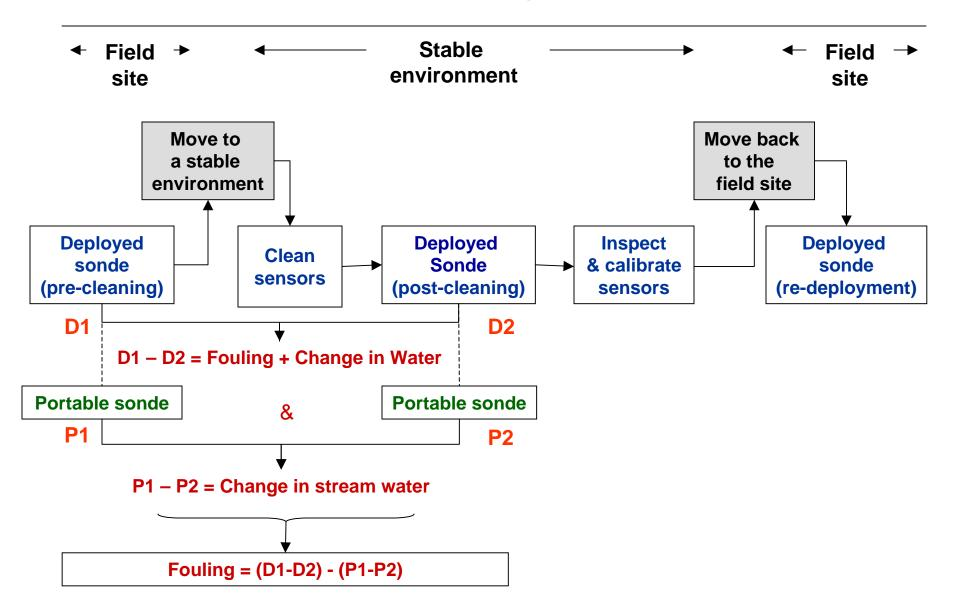


Portable sonde – in 2<sup>nd</sup> tube

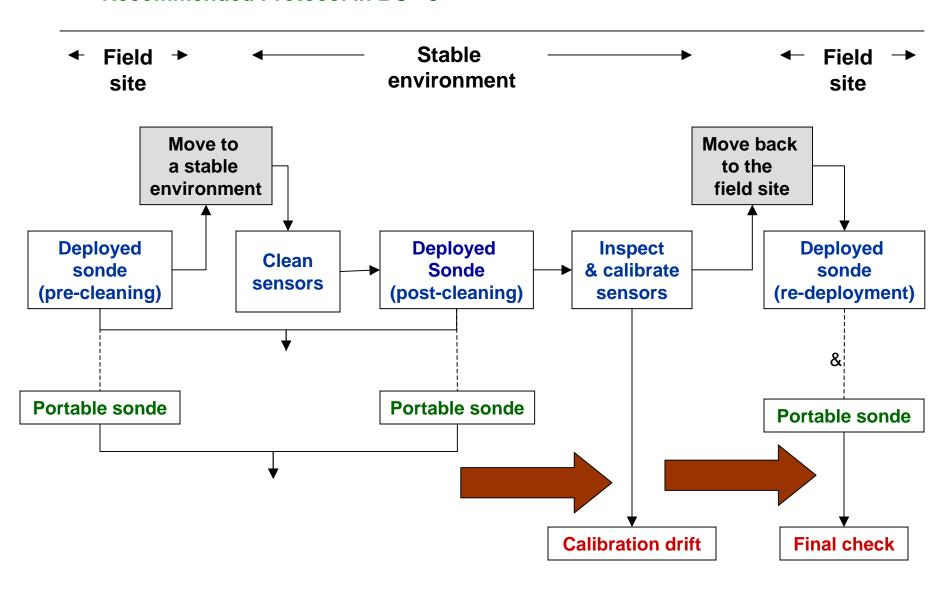
Deployed sonde



#### Recommended Protocol in BC – 4 Fouling Calculations



#### Recommended Protocol in BC - 5



# **Potential Limitations**

One Sonde; No replicates

Data Gaps - Moving to stable environment

## **BC Protocol**

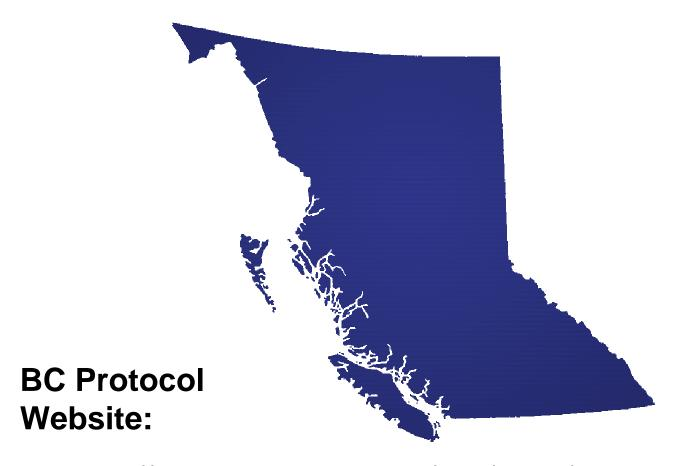
Station Design

Field and Laboratory Procedures

**Validation** 

**Data Management** 





http://ilmbwww.gov.bc.ca/risc/pubs/aquatic/index.htm