Religious Education 1

Curriculum Guide 2016



Education and Early Childhood Development

Acknowledgements

The Primary Religious Education Curriculum Guide was developed by Primary Religious Education Curriculum Committees for Kindergarten to Grade 3. The Department of Education wishes to acknowledge the time, energy and expertise provided by the following educators in the development of this guide.

Grades K-3

Kathy Benoit, Teacher, Random Island Academy, Random Island

Marie-Louise Greene, Program Development Specialist, French Immersion K-6, Division of Program Development, Department of Education

Bryce Hodder, Program Development Specialist for Religious Education, Division of Program Development, Department of Education

Jill Monk, Teacher, Anthony Paddon Elementary, Musgravetown

Sharon Stoodley, Teacher, Wooodland Primary, Grand Falls-Windsor

Janice Walsh, Teacher, Clarenville Primary, Clarenville

Pamela Williams, Teacher, Balbo Elementary, Shoal Harbour

Grades K-1

Joanne Cleary, Teacher, C.C. Loughlin, Corner Brook

Mary Foley, Teacher, Sacred Heart, Conche

Bryce Hodder, Program Development Specialist for Religious Education, Division of Program Development, Department of Education

Jill Handrigan, Program Development Specialist, Division of Program Development, Department of Education

Irma Moores, Program Specialist, Western School District, Lower Cove Regional Office

Gerene O'Dell, Teacher, C.C. Loughlin, Corner Brook

Wayne Park, Vice-Principal, Humber Elementary, Corner Brook

Renee Sherstobetoff, Program Specialist, Western School District, Corner Brook

Michelle Smith, Teacher, St. Michael's Elementary, Stephenville Crossing

Marie Wiseman, Program Specialist, Western School District

Grade 2-3

Rita Burke, Teacher, Fogo Island Central Academy, Fogo

Phyllis Deering, Teacher, Woodland Primary, Grand Falls-Windsor

Ruth Down-Robinson, Program Specialist, Nova Central School District

Rhonda Earle, Teacher, Lakewood Academy, Glenwood

Dina Healey, Program Specialist, Nova Central School District, Gander

Bryce Hodder, Program Development Specialist for Religious Education, Division of Program Development, Department of Education

Jill Handrigan, Program Development Specialist, Division of Program Development, Department of Education

Carla Hull, Teacher, Indian River Academy, Springdale

Nicole Kelly, Program Specialist, Nova Central School District

Trudy McKay, Teacher, Indian River Academy, Springdale

Jane O'Callaghan, Teacher, Sprucewood Academy, Grand Falls-Windsor

Susan Power, Teacher, Woodland Primary, Grand Falls-Windsor

Trina Sharpe, Teacher, Woodland Primary, Grand Falls-Windsor

Sharon Stoodley, Teacher, Woodland Primary, Grand Falls-Windsor

Marilyn Walbourne, Program Specialist, Nova Central School District

The Department of Education also wishes to acknowledge the time and efforts of field test and pilot teachers.

Table of Contents

Section 1:	Vision Statement	1
Section 1.	Rationale for Religious Education	1
Program Overview	Key Principles Underlying the Religious Education	
and Rationale	Curriculum	3
and nationale	Meeting the Needs of All Learners	4
	The Teaching and Learning Context	6
	Learning Environments	9
	Instructional Strategies	13
	Effective Assessment and Evaluation Practices	14
	Overview of Religious Education K-6	18
Section 2:	Curriculum Outcomes Framework	21
	Meeting the Essential Graduation Learnings Through	
Curriculum Design	Religious Education	22
and Components	General Curriculum Outcomes for Religious Education	25
and Components	Key-Stage Curriculum Outcomes	
	Annotated Four-Column Spreads	29
	How to use the Strand Overview	
Section 3:	Historical Concepts	36
	Personal Concepts	
Specific Curriculum Outcomes	Community and Environment Concepts	50
Section 4: Appendices	Appendix A — A Brief Introduction to the Religious Faiths ar Spiritual Beliefs Included in the Primary Religious Education Program	tion 61
	Appendix B — Sample Letter for Parents and Guardians Appendix C — Note to Teachers: Exploring Sacred and	103
	Special	105
	Appendix D — Characters and Concepts in K-1 Religious	
	Education	107
	Appendix E — Sample Clip Art and World Map	109
	Appendix F — Selected Poetry and Songs	115
	Appendix G — Progressive Storytelling Activities	117
	Appendix H — Balance in Nature Activities	121
	Appendix I — Cooperative Learning Strategies	123
	Appendix J — Suggested Instructional Strategies	129
	Appendix K — Sample Rubrics	133

Section 5: Resources	Authorized Resources Suggested Teacher Resources	
Bibliography	Bibliography	141

Section 1: Program Overview and Rationale

Vision Statement

The Newfoundland and Labrador religious education curriculum is shaped by a vision of enabling and encouraging students to grow religiously, spiritually and morally into informed, caring and contributing members of society, who appreciate their own beliefs and values, and the beliefs and values of others, and who understand the contribution that Christianity and other belief systems make to human life.

Rationale for Religious Education

Because religion plays significant roles in history and society, study about religion is essential to understanding both the nation and the world. Omission of facts about religion can give students the false impression that the religious life of humankind is insignificant or unimportant. Failure to understand even the basic symbols, practices, and concepts of the various religions makes much of history. literature, art, and contemporary life unintelligible. (Warren A. Nord, Charles C. Haynes, Taking Religion Seriously Across the Curriculum. Alexandria, VA: ASCD, 1998, p. 36.)

Throughout history people have had a quest for the spiritual side of existence and the purpose of life. From early humanity up to the present age the religious realm has continued to occupy people's thoughts and influence their behaviour. In the western world our society and culture have been greatly influenced and shaped by the Judaeo-Christian tradition. Beliefs have evolved and traditions have varied but the religious component of humanity has continued to survive. It has been instrumental in determining attitudes toward God (Ultimate Reality) and attitudes and approaches toward the world in which we live. Now, in the twenty-first century the majority of the world's population continues to believe in a spiritual side of humanity.

Fundamental questions about life continue to be asked. From a young age, children set out on a quest for answers, not always simple answers but answers relating to the profound questions of life and life beyond. This quest is lifelong and includes a search for answers related to questions about the purpose of life, where we fit into the scheme of things, what is the ultimate mystery which embraces our entire existence, what makes us different from other living things, what the source of suffering is, how happiness can be found, what happens after death, and other fundamental questions. These are questions addressed by all major religions and, because of their importance, they are given attention in a K-12 curriculum. While a religious education program should provide a forum to address such questions, it must be noted that central to the faith development of the young person is the family and faith community. The religious education program can support the role of each, where appropriate. Students should be given structured and unstructured opportunities to search in their own religious heritage for the answers to these questions, and to compare these with the answers or frameworks provided in other religious traditions.

In their search for meaning students will develop an awareness of what it means to be human and the inherent responsibilities which come with this. Out of this realization should come a sense of value for humanity and all of creation. In their personal search for meaning it is important that students acquire the knowledge, understanding and skills needed to interpret religious ideas. They need to see themselves as an integral part of creation. When this conclusion is reached behaviour and attitudes toward all creation will be caring and affirming. The religious education curriculum can help students explore their role in the natural order.

In a world that is truly multi-cultural and multi-faith it is important that each person can value and celebrate his/her own faith (religious heritage or commitment). However, with accurate information about other living belief systems* the individual should recognize that others have religious beliefs that they value and celebrate as well. Religious and denominational intolerance will be eliminated only when people are more understanding of the intrinsic worth of religious views and traditions that are not their own. An effective religious education program gives accurate information and demonstrates respect for all world faiths.

Many of the values and morals upheld by any society have their origins in religious teachings. Through discussion and study of various issues confronting society, students will be in a better position to develop a value system and adopt moral standards that give them principles by which to live. Students will come to understand and appreciate that most religions have sacred writings and all teach values, ethics and morals.

There are other considerations for the importance of religious education being included in the curriculum.

- Religion has been a determining factor in history and in our cultural heritage. Major decisions have been made in light of religious teachings. While it is true that at times religions have been responsible for conflicts in the world it is also true that they have served to bring about resolutions, peace, and social justice. Our students need to be aware of the role religion has played historically. An effective religious education program will enable the student to understand and appreciate the relationship between religion and history.
- Religion is also a large contributing factor in current national and international events. By coming to a realization of the importance of religion in these events the student will better understand some of the underlying causes and complexities.

M. Stackhouse in *Creeds, Society and Human Rights* writes:

Persons demand beliefs; societies need convictions; and civilizations require a basic social ethical vision by which to guide behavior. (M. Stackhouse, Creeds, Society and Human Rights. Grand Rapids, Michigan: W.B. Eerdmans Publishing Co., 1984, p. 4.)

^{*}The terms living belief systems, religions, and faith communities are used interchangeably throughout this document. However there are some living belief systems which are not regarded as a religion by adherents.

According to John M. Hull:

Religion is too important a part of history, culture, and current experience of [humankind] to be left to believers alone. There is a role for the school in preparing pupils to take an informed and thoughtful part in a pluralistic society. When the society contains not one but several religions, the need for a thoughtful study of religion becomes greater, not less. ("Religious Education in a Pluralistic Society", **Studies in Religion and Education.** London: Falmer Press, 1984, p. 48.)

- Consideration and recognition should be given to the impact and contributions made by religion in the areas of literature, architecture, art, music, film, and theatre.
- Young people develop intellectually, physically, emotionally, socially, and spiritually. It is important to have a religious education component in the school because the school addresses the development and education of the whole child.

The Atlantic Canada Framework for Essential Graduation Learnings in Schools states that the mission of Public Education is "to enable and encourage every individual to acquire, through lifelong learning, the knowledge, skills and values necessary for personal growth and the development of society." In addition to the six Essential Graduation Learnings outlined elsewhere in the Framework, a specific Learning for Newfoundland and Labrador references: "Graduates will demonstrate understanding and appreciation for the place of belief systems in shaping the development of moral values and ethical conduct." An effective religious education program contributes to this intended outcome. Also, there are aspects of the religious education curriculum that support each of the Essential Graduation Learnings.

Key Principles Underlying the Religious Education Curriculum

Students should be aware that religion influences local and global events. It is imperative that they be educated regarding other religions. They should acquire knowledge of the founders, beliefs, main practices, symbols and festivals of various religions. They should also understand the similarities and unique qualities among the religions studied.

Throughout the ages, religion has had an influence on, and has been expressed through, the arts, including music, art, drama, literature, and architecture. As students study religious education, they also study history, music, literature, and vice versa.

This religious education curriculum acknowledges and supports the notion that young people have a spiritual dimension and grow spiritually as well as physically, emotionally, psychologically and intellectually.

This religious education curriculum acknowledges that the essence of all inter-faith dialogue is the awareness that human beings share essential truths and experiences that are much more important than those which divide them.

(For information and theories on spiritual and moral development the following authors are recommended: Fritz Oser, James Fowler, Lawrence Kolberg and Carol Gilligan.) This religious education curriculum respects the place and role of family and faith communities as primary influences on the faith lives of young people. At the same time it acknowledges the complementary and supplementary role of partnership that the school can play in the spiritual, moral, and faith development of young people.

Through their study, students should come to appreciate the intrinsic worth of each religion for its adherents.

While there are outcomes pertaining to belief systems other than Christianity at all primary levels, it is recognized that any formal study of these may be very challenging for primary children. However, teachers are encouraged to be inclusive of other faiths, to help children appreciate differences in beliefs, and to ensure that any information given about other faiths is accurate. Any methodology used must be pedagogically and developmentally sound. For primary teachers this means that teachers are not expected to be experts on multiple religions and students are not expected to memorize terminology and facts associated with all belief systems they are exposed to.

In this regard, teachers are strongly encouraged to avail of community resources for materials to support these goals. Adherents of the various faith communities, if available, can be sources of information, stories and symbols. Suitable materials may be available in school resource centres, public libraries or on the Internet. If teachers are aware of students in their class whose family is an adherent of a living belief system not included in the program, they are encouraged to include these as part of the program.

Seven major living belief systems and Aboriginal Spirituality are included in the religious education primary program with a different focus at each grade level. An overview is provided on page 19 of this guide.

Meeting the Needs of all Learners

The Religious
Education Learning
Environment: A
Multi-faith Approach

An effective learning environment will be one where sensitivity and respect is shown for all religious traditions. The learning environment should be such that it fosters in students a positive attitude towards other people and their right to hold different beliefs. It should prepare students for living in a society of diverse religions. Recognizing students' varying backgrounds and experiences, the religious education instructional environment must incorporate principles and strategies which celebrate diversity while recognizing the varied learning styles, multiple intelligences, and abilities of the individual.

It is not enough, however, that students learn about other faiths. In addition to attending to the cognitive domain (intellectual), the learning environment must be conducive to, and supportive of, the affective domain (emotional).

Religious Education should give access to the great spiritual traditions – the vocabulary used, and the kind of symbolism. In so doing, any hint of attempted indoctrination, conditioning, manipulation, even influencing and persuading, is misplaced because this dimension can only be grasped in freedom, or it is not grasped at all. (Barbara Watson, The Effective Teaching of Religious Education. New York: Longman Publishing, 1993, p.83)

The learning environment has to be appropriate to the age and developmental needs of the student, with activities being student-centered. It may include experiences through celebrations, festivals, food, drama and field trips. An opportunity for reflection is important. The learning environment, however, should be sensitive to aspects of any living belief system that can only be experienced and fully appreciated by adherents of that particular belief system. It should never be the intent to turn any of these celebrations or observances into "pretend" sessions in which students pretend to be adherents of a belief system. In many instances the teacher will have to decide to what degree practices or celebrations can be facilitated in the school with the sincerity, dignity, and reverence they deserve. Therefore, an effective religious education environment must be:

student-centered;

· reflective and celebratory;

engaging and relevant;

integrative;

respectful of diversity;

challenging;

inviting and inclusive;

inquiry based;

· participatory, interactive and collaborative.

The Primary Learner

Our pedagogy is to actively engage people's whole "being" in place and time – their physical, mental and volitional capacities, their head, heart and action, their intellect, desire, and will, their reasons, memory, and imagination, and enable them to reclaim their past, embrace their present, and take responsibility for their own and other's future. (Thomas H. Groome, Sharing Faith, A Comprehensive Approach to Religious Education and Pastoral Ministry. San Francisco: Harper, 1991, p. 430.)

People have many ways of understanding the world. A basic need for all learners is to make sense of their experiences as they grow intellectually, physically, emotionally, socially, morally and spiritually. Developing self-awareness and a sensitive appreciation of others, and becoming responsible members of society are fundamental to the lifelong learning process.

While some general characteristics of primary students have been identified, there is a need to recognize that changing characteristics are on a continuum with many variations at each grade and for different ages. While each student is unique, in general, the primary student

- is at the early stages of exploring ultimate questions (e.g., purpose, meaning and value of life)
- is beginning to explore concrete and literal levels of meaning
- is capable of creating personal knowledge and meaning based on experiences (e.g., exploratory and experiential learning)
- · is beginning to develop a growing sense of self-awareness
- is beginning to value the importance of one's relationships with others
- is using reasoning and problem solving skills with increasing ability
- is enthusiastic about communicating ideas and experiences
- is thinking critically by asking questions and questioning answers

- is responsive in settings that promote physical activity or handson experiences
- is reliant on adult guidance and instruction in new situations
- is developing a sense of justice (i.e., fairness, right and wrong, equality)
- · is capable of reflection

The Role of the Teacher

One view on the inquiry-based classroom: "My students and I didn't know the answers to all these questions ... we planned to keep searching and asking. On the way to finding answers, we knew we would find more questions." (Cowhey, Mary (2006) Black Ants and Buddhists: Thinking Critically and Teaching Differently in the Primary Grades. Portland, Maine: Stenhouse Publishers, p.12)

It is the role of the teacher to create a supportive environment. The teacher of religious education:

- · is a facilitator;
- · is not "all-knowing" about different religions;
- uses people from the faith communities as resource people;
- · is sensitive to diverse religious beliefs;
- fosters a sense of acceptance, trust and comfort in the classroom;
- · demonstrates a valuing of all learners;
- · helps each student form individual beliefs and attitudes;
- allows time for reflection;
- · challenges students to act upon their learning;
- provides time for students to ask questions.

While it is understood that each teacher brings his or her own beliefs to the classroom, it should also be understood that a teacher should not make any attempt to promote their personal beliefs (indoctrinate or proselytize) or denigrate any student's beliefs. Because of the inherent influential role teachers have, expressions of personal beliefs should be done within a relevant context that is meaningful for students.

The Teaching and Learning Context

Thinking is the link among all other discrete domains, including reading, creating, listening and oral language. These domains are the foundation of literacy in its various and complex facets. Literacies, such as media literacy and critical literacy, are not specific to a subject area, but are foundational to students' thinking and learning and transferable between and among academic subjects. Cultural and social literacies are also acknowledged as relevant for a diverse student population and for 21st Century Learning.

21st Century Learning

The impact of 21st Century Learning includes:

- Physical organization of schools (e.g., resources within the school facilities, size of classrooms, location of technology resources)
- Physical organization of students (e.g.,class sizes, scheduling, teacher allocation)
- Professional learning opportunities for teachers (e.g., digital supports, virtual networks)
- Emphasis on teaching and learning strategies that include differentiated instruction
- · Inquiry-based learning using current technologies

21st Century skills include critical thinking, collaboration, creative problem solving, effective communication, technological literacy, personal development, leadership, and an awareness of oneself as an individual and global citizen. The religious education curriculum can support and develop these skills.

The Inclusive Classroom

"Effective inclusive schools have the following characteristics: supportive environment, positive relationships, feelings of competence and opportunities to participate." (The Centre for Inclusive Education, University of Western Ontario) The religious education curriculum can support teaching and learning in an inclusive classroom. By fostering and celebrating the contributions of individuals, teachers can provide a variety of opportunities for students to engage in discussions about assumptions, stereotypes, labels and perceptions.

An inclusive classroom values the social and ethno-cultural backgrounds of all students while creating opportunities for community building. Diverse family customs, history, traditions, values, beliefs and unique ways of seeing and making sense of the world are important contexts for enriched learning through religious education.

Religious education activities can provide opportunities in a safe and caring environment for students to express feelings, to think critically about problem solving, or to simply reflect on current issues. All students need to see their lives and experiences reflected in their school community. All students need opportunities to share in their own and others' cultures by examining local, regional, and global belief systems. The promotion of these attitudes builds respect for one another, creates positive interdependence and allows for varied perspectives.



Learning Environments

On Constructivism: "... meaning is intimately connected with experience. Students come into a classroom with their own experiences and a cognitive structure based on those experiences. These preconceived structures are valid, invalid or incomplete. The learner will reformulate his/her existing structures only if new information or experiences are connected to knowledge already in memory. Inferences, elaborations and relationships between old perceptions and new ideas must be personally drawn by the student in order for the new idea to become an integrated, useful part of his/her memory. Memorized facts or information that has not been connected with the learner's prior experiences will be quickly forgotten. In short, the learner must actively construct new information onto his/her existing mental framework for meaningful learning to occur." (Hanley, Susan (1994) "On Constructivism" [online] http://www.inform.umd. edu/UMS+State/UMD-Projects/ MCTP/Essays/Constructivism.txt> Maryland Collaborative for Teacher Education)

Whole Class Learning

There is no one best way to teach. Effective instruction encompasses a variety and combination of approaches – within a program, within a course, within a unit, within a lesson.

Effective instruction facilitates, promotes and results in student learning. Effective teachers know how to differentiate assessment and instruction to meet a wide variety of student needs and strengths. Effective teachers make decisions about curriculum selection, organization and implementation based on sound research and a wide range of practical and theoretical knowledge. They engage the student in the learning process. Effective instruction begins with the assessment of student learning needs, interests and abilities, continues with planning and delivering instruction in an appropriate manner. It includes monitoring student growth and understanding, and concludes with evaluating student progress and achievement in preparation for the next learning experience. Evaluation instruments should complement instructional strategies by encouraging thinking as well as the acquisition of information.

Instructional strategies should vary so that there is opportunity for direct instruction, independent work, assessment, cooperative small group work, and learning beyond a prescribed text. No matter what the instructional strategy, assessment, especially formative assessment, should be ongoing. The learning activities and instructional strategies occurring in classrooms should promote a school climate where teachers and learners collaborate about learning. The climate teachers create in any class should foster a sense of acceptance by teachers and peers, as well as a sense of comfort and order. Such a climate is enhanced when time is provided for students to ask and answer questions; when teachers restate/rephrase questions for a student; when teachers guide a student in finding solutions to problems assigned; when teachers acknowledge the worth and dignity of a particular response.

It is important that general and specific curriculum outcomes be used as reference points for planning learning experiences. These experiences should create learning communities that foster complex, creative, critical and ethical thought. There are many options for instructional strategies that teachers may select and combine in planning learning experiences for whole class, small group and independent learning.

Whole class learning often focuses on an individual (teacher or student) or on a specific group. It may be used effectively to present strategies, provide information, or communicate directions. This approach is often used to introduce and support other methods of instruction. For example, instructions and explanations can be given to the whole class before they begin to work in smaller groups. Whole-class learning can also be used when the entire class is involved in a common process, for example, in

sharing group or individual experiences, or in planning and making decisions about a class project or other shared learning experience.

Whole-class learning activities may include the following:

Questioning and discussion	Various levels of questioning can be used to stimulate thinking, encourage expression and reflection, and may draw on prior learning experience
Demonstrations and presentations	Allow students to receive verbal and non-verbal information through tactile and visual means; may illustrate a model or end product of a process; teachers or students may demonstrate or present to a whole class
Modelling	 A teacher-centered strategy that may involve examples of how a process works
Overviews, outlines and goal-setting	A teacher-centered strategy that involves identifying a goal for an activity and the steps associated with achieving it
Explicit teaching (mini-lessons)	A teacher-centered strategy that may involve giving information or directions and explaining procedures
Brainstorming	A process of rapidly generating ideas or responses

Although large amounts of information transmitted through direct instruction may not always be retained, mini-lessons (short periods of whole class instruction) provided as the need or opportunity arises, can challenge the imagination, stimulate reflection, and develop a sense of inquiry. They can provide a forum for critical thinking and challenge students to revise and extend their own knowledge base as they encounter the practices and beliefs of others. Teachers should match their level of questioning (i.e., Q Matrix, Bloom) to the needs and interests of their students.

Small Group Learning

Small group experiences should be planned to help students learn how to interact effectively and productively as members of a group or team. Group work will decrease students' dependence on the teacher and increase positive interdependence. As groups take on various learning tasks, students will develop and consolidate the skills, abilities, and attitudes involved in group processes. Group processes require students to:

- participate, collaborate, co-operate, and negotiate;
- consider different ways of going about a task;
- discuss, brainstorm, react, and respond;
- · build on their own ideas and extend the ideas of others;
- share their own expertise and employ the expertise of others;
- · establish group goals and manage tasks;

- · identify and solve problems;
- negotiate and make decisions;
- become sensitive to non-verbal communication their own and others.

Small group learning experiences demonstrate to students how their patterns of learning, experience, and expertise are different from and similar to those of others. As students become more aware of their individual strengths as learners, they will become better equipped to deal with the demands placed on them by independent learning tasks.

Independent Learning

Learning is both personal and social. Religious Education recognizes the diverse interests, learning styles, prior knowledge, experiences and beliefs students bring to the classroom. Providing opportunities for independent learning is one of many strategies teachers can use to help students learn. Through the study of various religious beliefs and practices, students will be in a better position to make informed decisions and choices.

While primary students are reliant on adults for direction in encountering new situations, there are opportunities for students to explore their level of independence. Teachers can support informed risk-taking and learning from errors in such a way as to allow students to reflect on their own learning strategies and promote their progress toward becoming independent learners.

Independent learning fosters the development of individual student initiative, responsible decision making, self reliance and independence. This type of learning may include learning in partnership with others. Independent learning allows students to explore in depth personal interests related to educational outcomes and may allow for natural cross-curricular links to emerge. It motivates learners to make connections to their everyday lives and see the relevance of what they are learning.

Independent learning may include:

Journal reflection	Allows individuals to think about and reflect on their level of knowledge, their beliefs and values
Projects and investigation	Usually involves learners, alone or in small groups, working on a task for an extended time period (the actual time frame should depend on the ages of the learners involved), usually to produce a tangible product such as a model, a demonstration, a report or a presentation
Assigned questions	Various <i>levels of questioning</i> can be used to stimulate thinking, encourage expression and reflection, and may draw on prior learning experience
Learning centres	Designated areas of the classroom for specific tasks that may be linked thematically or on a skills continuum but provide a variety of entry points for student learning
Computer-assisted instruction	An instructional mode which incorporates the computer into the lesson plan; can include word processing, tutorial, problem solving, critical thinking, creativity, simulation
Guided practice	Can be individual, student centred and needs based to monitor student performance and practices (e.g., signs of respect, appropriate behaviour)
Conferencing	Occurs when teachers meet with individual or small groups of students to discuss their learning and ideas in a supportive setting

Experiential Learning

Experiential learning is inductive, student centred, activity rich and multi-sensory. Experiential learning may require the application and consolidation of previous knowledge, skills and values to a new situation and/or may emphasize the acquisition of new knowledge, skills and ideas. Experiential learning can occur both inside and outside the regular classroom setting. It can involve first hand experiences, such as going whale watching, hands-on experiences, reproduce religious symbols with clay and/or vicarious experiences such as exploring art through the Internet. Current technology permits numerous simulations to be shared through various media such as DVDs, videos, cassettes, and computer programs. School visitations by outside resource people can also provide excellent opportunities for learners to connect learned information to real life situations. Students are more motivated to learn when they actively participate. Experiential learning increases student understanding and retention.

Experiential learning may include small group learning strategies and:

Role playing	 Is the spontaneous or practiced response to a given situation or theme where the learner attempts to speak, feel, behave like the character they portray
Simulation	 An artificial problem situation or event is presented which represents some aspect of reality; allows for types of experiments/activities that cannot take place in the real environment
Field trips	Involve teaching/learning activities at a site other than the classroom
Learning centres	 Designated areas of the classroom for specific tasks that may be linked thematically or on a skills continuum but provide a variety of entry points for student learning
Experimenting and inquiry	 Elements of inquiry include thinking, reflecting, developing relevant questions and planning appropriate strategies for generating answers and explanations; allows students to experience and acquire processes through which they can gather information about the world in a variety of ways from a variety of sources
Interviews	 Involves individuals, pairs or small groups collecting information from peers, younger students, older students or adults

Multiple Levels in the Learning Environment

Multiage classrooms are based on a student-centered, subjectintegrated approach to learning. ("Independent Together: Supporting the Multilevel Learning Community", Manitoba Department of Education)

Instructional Strategies

Teachers with multiple levels in their classroom are challenged to create learning opportunities that span a variety of outcomes in a variety of subject areas. The classroom setting can be an opportunity for unique collaborative curriculum planning, perhaps through team teaching. Integration can be achieved by reviewing learning resources and outcomes, taking advantage of emergent themes and fostering a student-centered learning environment. The religious education curriculum can support community building among students as they explore their unique contributions to their classroom.

When teachers vary the instructional strategies in the classroom they

- Provide multiple points through which students can engage in learning
- · Support informed risk-taking
- · Encourage students' independence as learners

Teachers may employ a variety of instructional strategies to help students meet the specific curriculum outcomes. Appendix H provides further information about the selected instructional strategies.

	Indirect Instruction	Direct Instruction	Interactive Instruction
Focus	Student-centered	Teacher-centered	Student-centered
Purpose	Support inquiry, discovery and creativity	Provide information (process, directions, strategies, etc.)	Support discussion and sharing
Sample Processes	 Problem solving Guided inquiry Exemplars Reflective discussion and questions 	 Questioning Explicit teaching Guided practice	 Whole group discussion Small group discussion Conferencing Dialogue/talk Brainstorming Interviewing
Requirements	 Teacher as facilitator and resource person Thoughtful physical arrangements A variety of student resources (e.g., learning centres) 	 Teacher as leader Thoughtful physical arrangements A variety of student resources (e.g., learning centres) 	 Teacher as facilitator and resource person Flexible grouping A variety of student resources (e.g., learning centres)

Effective
Assessment
and Evaluation
Practices
Defining Assessment
and Evaluation

Although assessment and evaluation are terms often used interchangeably, they are not the same. *Assessment* refers to the broader activity of gathering information on the full range of student learning in a variety of ways, so that a clear and valid picture emerges of what students know and are able to do in Religious Education. This assessment process should provide a rich collection of information that reflects students' progress in working toward achievement of learning outcomes and guides future instruction, where data from a variety of sources is collected. *Evaluation* involves reflecting on what students have learned for the purpose of sharing this information with them and with their parent(s), caregiver(s), and school administration.

Student evaluation is a process basic to teaching. Evaluation is not an add-on feature of instruction but an integral part of it, since the information it provides allows teachers to make adjustments to instruction and teaching methodologies.

Evaluation must be student-centered where the process and subsequent decisions reflect a genuine concern for each student.

Teachers have a responsibility to provide accurate, reliable and justifiable evaluations which do not undermine the integrity, self-confidence, or enthusiasm of students. Comprehensive evaluation involves the use of a variety of sources, is referenced to specific learning outcomes and ensures that the total growth of every student is recognized. (Adapted from *The Evaluation of Students in the Classroom: A Handbook and Policy Guide*)

Guiding Principles for Assessment and Evaluation

Assessment and evaluation processes and techniques should

- Determine whether the outcomes have been achieved
- Reflect the stated outcomes for the course
- Be an integral part of the teaching and learning process and of each component of the course
- Give all students the opportunity to demonstrate the achievement of outcomes
- Provide positive, instructive, and supportive feedback to students
- Invite and encourage student self-assessment and active participation
- Allow for a range of options to accommodate students' abilities to demonstrate the achievement of outcomes

Understanding Process and Product

Diverse Learners

Each student is unique. Within any group of students a range of differences in rates and ways of learning, in experiences and interests are expected and respected. Unique qualities should be celebrated and built upon. A viable goal for each individual is to have equitable opportunity to experience success as he/she works toward the achievement of intended outcomes and a personal best. Improving performance and realizing potential is more important than competition and comparisons to others.

Evaluation deals with both process and product. Religious Education places emphasis on the affective domain and the process is as important as the product.

Product can be thought of as the *what* of learning. *What* is it students should know? *What* is it they should be able to do? These "*whats*" are typically spelled out in outcomes, whether they are based on a program, a course, a unit or a lesson. In a teaching episode which is focused on product, the ends may be evaluated without reference to the means.

Process refers to the procedure which students go through as they come to know, to value, and to be able to do. The emphasis in teaching shifts from a passing on of "the what" to the methods by which it is acquired and utilized. Students are taught to find information, to become autonomous thinkers, and to use knowledge to solve new problems and make decisions for themselves.

In the *four-column spreads* of this curriculum guide (Section 3) there are specific suggestions for teaching and learning as well as suggestions for assessment. Many of these suggestions can be interchanged and used either as learning activities or assessment activities or both.

In planning for assessment the key question is: "What is the student expected to accomplish?" The answer to this question enables the teacher to choose or design appropriate means that allow the student to demonstrate this. The student will be expected to demonstrate knowledge, skills and abilities. The means can be multiple and varied: presentations, art work, dramatizing, charting or graphing information, locating and displaying information, demonstrating a skill, designing a product or a plan, drawing or graphing a concept a process, or an idea. The choice of means

Identifying the Activity

will depend on available resources, including time, and the type of learners and their strengths.

Teachers are encouraged to use assessment and evaluation practices that are consistent with student-centered instructional practices:

- Negotiating and making explicit the criteria by which performance will be evaluated
- Designing assessment tasks that help students make judgements about their own learning and performance
- Designing assessment tasks that incorporate varying learning styles
- Individualizing assessment tasks as appropriate to accommodate students' particular learning needs
- Providing feedback on student learning and performance on a regular basis

Assessment Strategies

Assessment activities, tasks, and strategies include, but are not limited to, the following:

- Anecdotal records
- Checklists
- Choice Boards
- Conferences
- Demonstrations
- Interviews
- Investigations
- Learning logs/journals
- · Media products

- Observation (formal, informal)
- Performances
- Portfolios
- · Projects
- Questioning
- · Self-assessments
- Surveys
- Work samples (visual, written, oral, digital)

There may be times when, through assessment of learning teachers will want to provide students the opportunity to demonstrate growth in knowledge and understanding. Summative evaluation, however, must reflect the intention of the specific curriculum outcomes and must not be the only means of evaluation.

Evaluation in Religious Education, is concerned with the development of the whole person in the cognitive, psychomotor, and affective domains.

The affective domain deals with feelings and emotions and is exemplified through students' attitudes, interests, value systems and appreciations.

One of the most effective sources of data for use in evaluating outcomes in the affective domain is observation. This method, utilizing appropriate recording devices such as rating scales,

checklists and anecdotal records, enables the teacher to focus upon and record achievement in the affective domain. Other sources of evaluation data for the affective domain include self-reporting devices such as an attitude scale, where students respond on a continuum ranging from favourable to unfavourable, and individual inventories where students check their preference for, or attitude toward, an idea or activity.

In recognizing and valuing the diversity of students, teachers might consider ways to:

- provide a climate and design learning experiences to affirm the dignity and worth of all learners in the classroom community;
- redress educational disadvantage for example, as it relates to students living in poverty;
- model the use of inclusive language, attitudes, and actions supportive of all learners;
- adapt classroom organization, teaching strategies, assessment strategies, time, and learning resources to address learners' needs and build on their strengths (e.g., differentiated instruction);
- provide opportunities for learners to work in a variety of learning contexts, including mixed-ability groupings;
- · identify and respond to diversity in students' learning styles;
- build on students' individual levels of knowledge, skills, and attitudes;
- design learning and assessment tasks that draw on learners' strengths;
- ensure that learners use strengths as a means of tackling areas of difficulty;
- use students' strengths and abilities to motivate and support learning;
- offer multiple and varied avenues to learning;
- celebrate the accomplishment of learning tasks that learners believed were too challenging for them.

Overview
of Religious
Education
Programs and
Resources in K-6

At the Primary level, the Religious Education program is designed to engage students in an experiential and inquiry based curriculum covering a variety of belief systems. The intent is to expose students to characters and individuals who belong to a variety of faith communities. The curriculum has been developed using narrative and informational writing styles, and where applicable, includes excerpts from sacred texts. The Elementary Religious Education program extends on students' experiences of the world's belief systems through a narrative format by focusing their exploration on connecting concepts to specific faith communities and their adherents.

Grade	Key Curriculum Focus	Resources and Selected Belief Systems
Kindergarten	Special days	Celebrations!
	Festivals Celebrations	Audio CD, puppets, photo cards, Rookie Readers, Teacher Print Text
	Googlation	Aboriginal Spirituality, Buddhism, Christianity, Hinduism, Islam, Judaism, Sikhism
Grade 1	Sacred symbols	Come Along With Me!
	Sacred places	CD-ROM, posters, picture book, Teacher Print Text
		Aboriginal Spirituality, Bahá'í Faith, Buddhism, Christianity, Hinduism, Islam, Judaism, Sikhism
Grade 2	Traditions	So Much to Share!
	Practices	Audio CD, posters, Student and Teacher Print Texts
		Aboriginal Spirituality, Bahá'í Faith, Buddhism, Christianity, Hinduism, Islam, Judaism, Sikhism
Grade 3	Religious leaders	Many Friends, One World
	Followers and adherents	Student and Teacher Print Texts
		Aboriginal Spirituality, Bahá'í Faith, Buddhism, Christianity, Hinduism, Islam, Judaism, Sikhism
Grade 4	Examining historical	Faiths of Friends: Journeys
	origins and impact of belief systems, exploring	Audio CD, Student and Teacher Print and Digital Texts
	personal beliefs and making	Christianity, Judaism, Islam
Grade 5	connections to daily living	Faiths of Friends: Directions
		Audio CD, Student and Teacher Print and Digital Texts
		Buddhism, Christianity, Hinduism and Sikhism
Grade 6		Faiths of Friends: Horizons
		Audio CD, Student and Teacher Print and Digital Texts
		Aboriginal Spirituality, Bahá'í Faith, Christianity, Islam

Section 2: Curriculum Design and Components

Introduction

This section provides

- · information on the curriculum outcomes framework
- · essential graduation learnings
- · general curriculum outcomes statements
- · key-stage curriculum outcomes statements
- an overview of the connection between essential graduation learnings and key-stage curriculum outcomes
- specific curriculum outcomes statements for primary religious education
- suggestions for teaching approaches, learning tasks, and experiences, and assessment strategies and activities

Curriculum Outcomes Framework

Essential Graduation Learnings

Essential graduation learnings are statements describing the knowledge, skills, and attitudes expected of all students who graduate from high school. They are

- · cross-curricular
- · the foundation for all curriculum development
- · found on pages 22-24

General Curriculum Outcomes

General Curriculum outcomes are statements identifying what students are expected to know and be able to do upon completion of study in religious education. These statements

- contribute to the attainment of the essential graduation learnings
- are connected to the key-stage curriculum outcomes for religious education
- · are found on page 25

Key-Stage Curriculum Outcomes

Key-stage curriculum outcomes are statements identifying what students are expected to know and be able to do by the end of grades 3, 6, 9, and 12 as a result of cumulative learning experiences in religious education. The key-stage outcomes

- contribute to the achievement of the general curriculum outcomes
- are found on pages 26-27

Specific Curriculum Outcomes

Specific Curriculum Outcomes are statements identifying what students are expected to know and be able to do at a particular grade level. These outcomes

- · contribute to the achievement of the key-stage outcomes
- are found on pages 35-58

Meeting the
Essential
Graduation
Learnings Through
Religious Education

Essential Graduation Learnings are statements describing the knowledge, skills and attitudes expected of all students who graduate high school. These Learnings describe expectations not in terms of individual school subjects but in terms of knowledge, skills and attitudes developed throughout the curriculum. They confirm that students need to make connections and develop abilities across subject boundaries if they are to be ready to meet the shifting and ongoing demands of life, work and study today, and in the future. Essential Graduation Learnings serve as a framework for the curriculum development process.

For graduates of the religious education program, the following connections to the Essential Graduation Learnings apply:

Aesthetic Expression

Graduates will be able to respond with critical awareness to various forms of the arts and be able to express themselves through the arts. Religious education will provide the opportunity for students to develop a growing appreciation for some of the great works of art, architecture, artifacts, literature, and music. In religious education classes students will be encouraged to express their views on religious and social topics through various avenues which would be classified as aesthetic expression. The religious education program will provide opportunities for students to experience and appreciate artistic works from various ages and cultures. Opportunity will be given for reflection, critical responses and expressions of appreciation.

Citizenship

Graduates will be able to assess social, cultural, economic, and environmental interdependence in a local and global context. Graduates will be able to show an awareness of the importance and contributions of various religions to the global community. In the religious education program, it will be recognized that there is often a relationship between people's actions and lifestyles and their religious beliefs. Human rights, social justice, freedom of religion, and value systems will figure prominently in the religious education program. By considering various views on these topics, students will better understand what it means to live in a pluralistic multi-faith society.

Communication

Graduates will be able to use the listening, viewing, speaking, reading, and writing modes of language(s) as well as mathematical and scientific concepts and symbols to think, learn, and

communicate effectively. Religious education requires students to consider many perspectives and beliefs on a wide range of topics. It also requires them to think critically about many current issues. Because of the very nature of the religious education program and the objectives for the courses in which students will be involved, various methods of communicating will be used, such as oral discussion, written responses, art work and the application of technology.

Some levels of discussion will be at an informal level while other discussions will be more formal in design. There will also be creative writing as well as response papers and research papers at particular grade levels. Many of the courses will encourage the use of media and other forms of modern technology as means of communicating.

The very nature of some of the topics discussed will require students to be precise and clear in their writing and in their oral presentation. Developing the skill of appropriate expression of thoughts and opinions and responding appropriately to others' thoughts and opinions will be an integral part of the religious education program.

Personal Development

Graduates will be able to continue to learn and to pursue an active, healthy lifestyle. Personal development is an area of great importance for the religious education program. Students will be in a position to be given information and be required to reflect on, and discuss, moral and ethical issues. Recognition will be given to the fact that students are collaborative as well as independent learners. However, this program will challenge them to see what it means to live in community with others while developing a personal system of beliefs by which to live.

Problem Solving

Graduates will be able to use the strategies and processes needed to solve a wide variety of problems, including those requiring language, mathematical, and scientific concepts. An important component in the religious education program is the interpretation of information in a critical manner in order that students will be in a position to make informed decisions. The nature of many of the topics covered will require students to acquire knowledge on a given topic or issue and take a position. The problem solving process will take many forms in religious education, including reading, discussion, debate, reflection, research, observation and media viewing.

Technological Competence

Graduates will be able to use a variety of technologies, demonstrate an understanding of technological applications, and apply appropriate technologies for solving problems. There will be many opportunities for students to use a range of technologies in the religious education program and to reflect on and discuss the ethical issues around the use of much modern technology.

Spiritual and Moral Development

Opportunities will be given for students to use computer and media technology in various areas of the program.

Graduates will demonstrate understanding and appreciation for the place of belief systems in shaping the development of moral values and ethical conduct. A vital component of the religious education program will be the spiritual and moral development of the individual. Development of values, morals, and ethics will be fostered in this program. Being able to express one's beliefs and values while having the ability to listen to and understand other people's beliefs and values contributes to an improved society. The art of expressing and defending appropriately one's own beliefs without degrading or negating those of others is an important part of personal development.

The program will help students understand the belief that they are an important part of an unfolding creation and to examine the influence of spirituality on human development. It will support the idea that each person must take responsibility for his/her actions and that a person's actions have direct and indirect effects on both the individual and the community as a whole. Key to the total program will be the recognition of the belief that the human being is a spiritual being whose life can encompass religious principles.

General Curriculum Outcomes for Religious Education

General Curriculum Outcomes are statements which describe the contribution (K-XII) of a curriculum area to the Essential Graduation Learnings by defining what students are expected to know, value and be able to do as a result of completing the program in that curriculum area.

While the religious education GCOs are not segregated in themes or strands, they may be characterized by the following descriptors:

GCOs 1-3	Historical concepts – looking back		
	Where did it all begin?		
GCO 1	Students will be expected to examine the historical impact of religion on beliefs, cultures and traditions.		
GCO 2	Students will be expected to develop an understanding of the beliefs, principles and practices of Christianity and other living belief systems.		
GCO 3	Students will be expected to examine the meaning and relevance of sacred texts.		
GCOs 4-5	Personal concepts – looking within		
	How does this affect me?		
GCO 4	Students will be expected to demonstrate an appreciation for personal search, commitment and meaning in life.		
GCO 5	Students will be expected to examine moral and ethical issues and teachings.		
GCOs 6-8	Community and environment concepts – making connections		
	How will this guide my actions?		
GCO 6	Students will be expected to develop an appreciation for the connectedness of all creation.		
GCO 7	Students will be expected to demonstrate an understanding of the relationship between religion and science.		
	Students will be expected to examine the influence of religion on contemporary issues and events.		
GCO 8			

Key-Stage Curriculum Outcomes

Below are the key stage 3 outcomes (KSCOs) aligned with the general curriculum outcomes (GCOs) for religious education. The general curriculum outcomes are common to all grades; the key stage outcomes summarize students' expected achievement at the end of each key stage. Further explanation of GCOs and KSCOs can be found on pages 13-31 of the Foundation for the Province of Newfoundland and Labrador Religious Education Curriculum. The specific curriculum outcomes for Kindergarten are presented after each strand overview, beginning on page 36.

Strand	General Curriculum Outcomes	Key Stage Outcomes
٥.	Students will be expected to examine the historical impact of religion on beliefs, cultures, and traditions.	 recognize that religions are based on belief systems with distinct stories, symbols and celebrations (e.g., Christmas, Hanukkah) explore the influence of religion on the development of morals and values (e.g., Ten Commandments, Four Noble Truths)
Historical Concepts Looking back: Where did it all begin?	Students will be expected to develop an understanding of the beliefs, principles, and practices of Christianity and other living belief systems.	 explore what is meant by belief. demonstrate a knowledge of basic beliefs of Christianity (e.g., God's love for creation) explore the importance of developing values consistent with religious beliefs be familiar with individuals whose lives exemplify their values and religious principles (e.g., Jesus, Mother Teresa, Mohandas Gandhi) recognize the importance of religious practices (e.g., baptism, worship)
T	Students will be expected to examine the meaning and relevance of sacred texts.	 recognize the importance placed on sacred texts by their adherents (e.g., Christians, Jews, Muslims) be familiar with important events and characters in sacred texts (e.g., Jesus, Moses, Buddha)

Strai	nd	General Curriculum Outcomes	Key Stage Outcomes
Personal Concepts	Looking within: How does this affect me?	Students will be expected to demonstrate an appreciation for personal search, commitment, and meaning in life.	 explore what is meant by commitment (e.g., promises) explore what it means to be committed to God, to another person, or to a cause be aware of their personal worth identify how people's religious beliefs influence their daily lives (e.g., behaviour, decision making)
Person	Looking within: H	 Students will be expected to examine moral and ethical issues and teachings. 	 explore how behaviour affects self and others recognize that individuals must take responsibility for their actions examine morals and values that affect their daily lives (e.g., honesty, co-operation, respect)
Strai	nd	General Curriculum Outcomes	Key Stage Outcomes
Community and Environment Concepts	Making connections: How will this guide my actions?	Students will be expected to develop an appreciation for the connectedness of all creation.	 recognize that most religions believe in a Creator (e.g., Judaeo/ Christian creation stories) explore how all things in creation are connected develop an appreciation for the wonder and awe of creation recognize their responsibility in creation (e.g., Christian teaching of caring for creation)
and Enviro	tions: How will	7. Students will be expected to demonstrate an understanding of the relationship between religion and science.	recognize the belief that God can be revealed through the natural world
Community	Making connec	8. Students will be expected to examine the influence of religion on contemporary issues and events.	 recognize the importance of responding to the needs of others (e.g., caring, sharing) be familiar with religious responses to contemporary issues

Specific Curriculum Outcomes

Specific curriculum outcomes (SCOs) are statements that identify what students should know and be able to do. These outcomes represent a continuum of learning. Although the SCOs are presented in strands (historical concepts, personal concepts, community and environment concepts), it is recognized that classroom experiences develop these processes in an integrated manner. The curriculum should be balanced to provide wide-ranging experiences in each outcome through student participation in all aspects of the program. Instructional and assessment practices can and should be designed to provide multiple routes to achievement of the outcomes and multiple ways for students to demonstrate what they know and what they can do.

Annotated Four-Column Spreads

The following four pages explain the content of each of the four columns in the four-column spreads following the Strand Overview.

Column 1 contains
the specific curriculum
outcomes associated with
the general curriculum
outcome for the twopage spread. They are
numbered according to the
relevant GCO

SECTION 3: CURRICULUM OUTCOMES

GCO 2: Students will be expected to develop an understanding of beliefs, principles, and practices of Christianity and other living belief systems.

Outcomes

Students will be expected to:

- 2.1 identify various traditions and practices of selected living belief systems
- 2.2 recognize the importance of having respect for various expressions of faith

Suggestions for Teaching and Learning

Most living belief systems have sacred observances and ceremonies, including

Worship	Daily prayer(s)	Naming rituals
Weddings	Family gatherings	Initiations

Some of these observances and ceremonies are considered to be practices while others represent the tradition itself. Using visuals and stories, introduce students to the concept of traditions and practices that are associated with living belief systems, e.g., prayer, music, drumming, dancing, fasting, dietary restrictions, dress requirements, initiation ceremonies.

Engage students in discussion about appropriate behaviour during sacred observances and ceremonies. Discuss the importance of having respect for various traditions and practices that may not be their own.

Allow students to write about and/or illustrate one of the traditions of practices discussed in class. Create a bulletin board display, a big book, or another type of presentation.

Field trip or guest speaker:

- If accessible, teachers may choose to bring students to a local church, mosque, temple, prayer hall or cemetery to explore religious or spiritual traditions, rituals or symbols associated with sacred places.
- If possible, invite a guest speaker to share a dance, song, food, or explain some other practice from a belief system or culture. Students may be given an opportunity to learn a song or dance or sample food from a particular belief system's traditions. These activities should not constitute a worship activity but an opportunity for experiential learning.

Column 2, Suggestions for Teaching and Learning, provides context and elaboration for the ideas and concepts identified in the SCOs as well as suggested learning activities.

The purpose of Column 3 is to provide teachers with ideas for assessment based on suggestions in Column 2. In this way instructional activities are recognized as possible sources of data for assessment purposes in a continual fashion (assessment for and as learning). These sample tasks and activities should provide data that indicates whether students are meeting the SCOs.

The sample suggestions for assessment appear under headings:

- · Observation:
- Performance;
- Questioning;
- · Work Sample;
- · Conferences.

Column 4 includes notes about

- · Activities in Column 2:
- Common misconceptions;
- Cautionary notes as applicable/

SECTION 3: CURRICULUM OUTCOMES

GCO 2: Students will be expected to develop an understanding of beliefs, principles, and practices of Christianity and other living belief systems.

Suggestions for Assessment

Observation/Anecdotal Records

Observe and record students' understanding about respect for others

Performance

- Illustrate and/or write about traditions or practices
- Make a bulletin board of traditions and/or practices
- Write a journal activity about a visit to a sacred place
- Write a thank-you letter to class presenter
- · Take photos and write captions
- Create a big book or photo story
- Create an object or symbol from a tradition (e.g., cross using craft sticks, menorah using play-doh, etc.)

Questioning

 When sharing stories, question students on their understanding about traditions explored in class

Work Sample/Portfolio

- Art work
- Writing samples
- Journal responses

Conference

• Students share what they have learned about religious or spiritual traditions and practices

Resources and Notes

In choosing traditions and practices to be discussed with outcome 2.1 and 2.2, the teacher should take into consideration the various living belief systems of students in the classroom. Appendix A – Background Information on Living Belief Systems – provides information that will help teachers further explore these outcomes.

It is recognized that in many areas of the province it will be difficult to find qualified speakers or arrange visits to sacred places for various living belief systems. Where these activities present such difficulties, the teacher is encouraged to use web sites or other available resources.

Teachers need to be cognizant that being an adherent of a living belief system does not necessarily mean that this person is competent to speak on the religious beliefs and practices of that faith community. Also, be cognizant that a student belonging to a particular living belief system should in no way be considered representative of that entire community or knowledgeable of all beliefs and practices of that living belief system. It is important that guest speakers be aware of the age of the students. The purpose is to share information and support curriculum outcomes, not to indoctrinate or proselytize.

Authorized Resources:

So Much to Share!

- Please Come! Everyone is Welcome!
- Christianity's Great Teacher
- What is Your Name?
- Rakhi Day and the Festival of Raksha Bandhan
- Rosh Hashanah Our Jewish New Year
- Bahá'í Children Take on Project
- Under the Bodhi Tree

SECTION 3: CURRICULUM OUTCOMES

GCO 8: Students will be expected to examine the influence of religion on contemporary issues and events.

Outcomes

Students will be expected to

8.1 begin to develop an understanding that an important tradition and practice of most living belief systems is to address contemporary issues and events

Suggestions for Teaching and Learning

Many organizations or institutions, other than religious or spiritual ones, address contemporary issues and events. During discussions, if students suggest one that is not connected to a faith community, teachers should recognize this suggestion as well. However, for the purpose of this curriculum, emphasis should be on the living belief systems' responses to contemporary issues and events.

Using selections from the authorized resource, discuss with students how various living belief systems use prayer/meditation to provide comfort in times of crisis, to ask for guidance or protection and to offer thanks.

Discuss how living belief systems respond to the needs of others:

- Food banks
- · Meal programs for the needy
- Lunch programs
- Church run breakfast programs
- Disaster relief (e.g., fire, sickness, flood)
- Shelter/hospital collections (e.g., toys, clothing, collect toys)
- Donations in memoriam and "in lieu" gifts (to families, faith organizations)
- An activity that addresses current or contemporary needs that may arise throughout the school year (locally or globally)

Invite a member of a local faith community to present to the class, describing the outreach activities they participate in.

Brainstorm religious or spiritual organizations or individuals which have responded to the needs of others. Create a bulletin board displaying faith communities responding to the needs of others. Some suggestions may include

- The Salvation Army
- Knights of Columbus
- United Church Women
- Anglican Women's League
- Village of Hope
- World Vision
- Christian Children's Fund

Elaborations in Column 2 may include:

- References to students' prior knowledge
- The depth of treatment of particular concept
- What teachers need to know to scaffold and challenge students' learning

The purpose of this content is to assist teachers with instructional planning.

SECTION 3: CURRICULUM OUTCOMES

GCO 8: Students will be expected to examine the influence of religion on contemporary issues and events.

Suggestions for Assessment

Observation/Anecdotal Records

 Observe and record students' understanding of how faith communities and religious groups influence contemporary issues and events

Performance

Bulletin board display

Conference

 Students share their understanding of how living belief systems address contemporary issues and events.

Resources and Notes

Authorized Resource:

So Much to Share!

- Bahá'í Children Take on Project
- Christianity's Great Teacher
- My Golden Rule, My New Friend
- Welcome to Good News TV
- It All Starts With Me

Suggested Children's Literature:

The Great Kapok Tree by Lynne Cherry The Two of Them by Alika

Suggested Multimedia Resources:

Operation Christmas Child DVD www.peacetree.org

Column 4 references suggested resources for use by teachers.

How to use the Strand Overview

At the beginning of each of the strand there is explanation of the focus for the strand. A table of the SCOs Continuum follows the chart to provide context for teaching and assessment in Grade 1. The current grade is highlighted in the center of the chart.

SECTION 3: SPECIFIC CURRICULUM OUTCOMES

Overview

Focus for Community and Environment Concepts

The three strands of religious education necessitate an integrated approach in developing learning activities for students. When focusing on a particular strand, it is important to recognize the interconnectedness of the strands and build on students' strengths and interests.

The focus for Community and Environment Concepts (GCOs 6-8) is on making connections. Grade 1 students may explore how the physical environment is important for faith communities. This exploration can help students to expand their understanding of their own place in the world and the value they place on their physical environment. Students may begin to ask questions such as,

- · How do I describe my connection to the environment? To other people in my community?
- · Why should I care about the environment?
- How does what I do make a difference in the world?

SCOs Continuum

Kindergarten	Grade 1	Grade 3	
6.1 demonstrate an appreciation for their immediate environment	6.1 recognize that some sacred symbols and places are connected to the natural world	6.1 understand that a key component in some religious traditions and practices is an appreciation for the connectedness of all creation (the natural world)	
	6.2 begin to recognize that many living belief systems consider the earth to be sacred	6.2 identify how some religious traditions and practices have influenced people to care for creation	
	6.3 begin to accept responsibility and take ownership in caring for the environment		

SECTION 3: SPECIFIC CURRICULUM OUTCOMES

relationship between religion and science.					
Kindergarten	Grade 1	Grade 2			
7.1 recognize that many celebrations are a response to changes in the natural world	This outcome is not met at this grade level.	This outcome is not met at this grade level.			
7.2 recognize that celebrations can be expressions of gratitude for nature's gifts					
GCO 8: Students will be expected and events.	ed to examine the influence of rel	igion on contemporary issues			
Kindergarten	Grade 1	Grade 2			
8.1 recognize how celebrations influence people to respond to the needs of others	8.1 recognize that living belief systems have sacred places that can be used as gathering places to respond to the needs of others	8.1 begin to develop an understanding that an important tradition and practice of most living belief systems is to address contemporary issues and			

GCO 7: Students will be expected to examine to demonstrate an understanding of the

Specific Curriculum Outcomes for Grade 1 Religious Education

Overview

Focus for Historical Concepts

The three strands of religious education necessitate an integrated approach in developing learning activities for students. When focusing on a particular strand, it is important to recognize the interconnectedness of the strands and build on students' strengths and interests.

The focus for **Historical Concepts (GCOs 1-3)** is looking back over time to explore the connections between religious belief, history and culture. In Grade 1 students may begin to ask questions such as,

- · What do sacred places tells us about the people who were here many years ago?
- · Why do religious followers want to gather together in a place?
- · How do people show respect for sacred or special places?

SCOs Continuum

GCO 1: Students will be expected to examine the historical impact of religion on beliefs, cultures, and traditions.				
Kindergarten	Grade 1	Grade 2		
1.1 recognize that there are different living belief systems	1.1 recognize that beliefs, cultures and traditions have helped shape and determine sacred places and symbols for various living belief systems	1.1 recognize that various living belief systems have traditions and practices that are historically significant		
1.2 recognize that, historically, and through traditions, people demonstrate their beliefs through various celebrations				

	GCO 2: Students will be expected to develop an understanding of beliefs, principles, and practices of Christianity and other living belief systems.				
Kindergarten		Grade 1		Grade 2	
ot liv de	ecognize that celebrations, bserved in various ving belief systems are emonstrations of loving nd caring	2.1	recognize that sacred places and symbols often have purpose and meaning in religious days, commemorations and celebrations	2.1	identify various traditions and practices of selected living belief systems
		2.2	develop an understanding that sacred places and sacred objects should be respected	2.2	recognize the importance of having respect for various expressions of faith
GCO 3: Students will be expected to examine the meaning and relevance of sacred texts.					nce of sacred texts.
Kinder	rgarten	Gra	de 1	Gra	de 2
C6 of	ecognize that many elebrations exist because f teachings and stories ound in sacred texts	3.1	recognize that living belief systems value oral and written sacred texts	3.1	identify traditions and practices that had their beginnings in, or evolved from, sacred texts
of	evelop an awareness f various stories of elebrations	3.2	begin to develop an understanding that sacred texts have meaning and relevance for various living belief systems		

GCO 1: Students will be expected to examine the historical impact of religion on beliefs, cultures, and traditions.

Outcomes

Students will be expected to:

1.1 recognize that beliefs, cultures and traditions have helped shape and determine sacred places and symbols for various living belief systems

Suggestions for Teaching and Learning

To build a foundation for students to help them meet this SCO, it is important to begin with students' experiences and immediate environment. With students, brainstorm and create a t-chart. On one side of the chart list places that are special to them and on the other side list places that are sacred to individuals and groups in the community. Discuss with students how special places are not always sacred places. See Appendix C on page 105 for information on sacred vs. special.

Read and discuss "The Secret Place" or "This is My Rock" from 20th Century Children's Poetry Treasury. See Appendix F on page 115.

Begin a K-W-L chart to begin a discussion that uncovers students' knowledge about sacred places and symbols. Share and discuss a book/CD depicting sacred places and symbols. With the students add any new information to the K-W-L chart. Continue to add to the K-W-L chart as students progress through content.

Provide an opportunity for students to walk around the community to look for sacred places and symbols and/or bring in photos of sacred places and symbols. Students can create a collage of collected photos.

View or co-create with students a map of your community to identify existing sacred places (e.g., church, cemetery, war memorial, etc.)

Create a postcard depicting a sacred place in the local community.

View videos and images from the authorized resource to look for sacred places and symbols of various living belief systems. At time of printing the following websites also contain useful information and photos:

- World Religions Photo Library http://www.worldreligions. co.uk/
- Sacred Sites http://www.sacred-destinations.com/
- Religious Symbols Gallery http://www.religionfacts.com/ symbols/big_gallery_of_symbols.htm

GCO 1: Students will be expected to examine the historical impact of religion on beliefs, cultures, and traditions.

Suggestions for Assessment

Observation/Anecdotal Records

 Observe and record students' understanding of how various belief systems place importance on sacred places

Work Samples/Portfolio

- · Collect the students' work samples
- · Collage of pictures

Conference

 Students can talk about the choices they made to create their collage or postcard

Resources and Notes

Teachers need to be sensitive to the fact that some students cannot participate in any activities where they are expected to portray prophets, angels, or God(s) through drawing, sculpting, and other art depictions. It is important for teachers to check that all students in the class are comfortable with the assigned activities.

Authorized Resources

Come Along With Me CD-ROM

Many Ways by Shelley Rotner and Sheila M. Kelly

Other Primary Authorized Resources

Tale Spinners (NFB video series)

- · Mag and the Spirit of the Woods
- · Lights for Gita

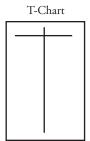
Suggested Children's Literature

Sacred Places by Jane Yolen

Grandad's Prayers for the Earth by Douglas Woods

When I Was Young and in the Mountains by Cynthia Rylant

All the Places to Love by Patricia McLaughlin



KWL Chart					
What I	I WANT	What I			
KNOW	to know	LEARNED			

Curriculum Links:

English Language Arts – All Strands Social Studies – Place and Time Art – Express thoughts and feelings Music – Contexts; Expressions GCO 2: Students will be expected to develop an understanding of beliefs, principles, and practices of Christianity and other living belief systems.

Outcomes

Students will be expected to:

- 2.1 recognize that sacred places and symbols often have purpose and meaning in religious days, commemorations and celebrations
- 2.2 develop an awareness that sacred places and sacred objects should be respected

Suggestions for Teaching and Learning

Living belief system is a phrase used throughout this curriculum guide. In most cases teachers may prefer to use the term religion but it is important to be aware that there are some living belief systems which are not regarded as a religion by their followers (adherents), such as some practitioners of Aboriginal Spirituality and some Buddhists.

Most living belief systems have places of worship and symbols that are used or associated with religious days, commemorations and celebrations. Students are not expected to identify belief systems based on places or symbols. In meeting these SCOs, they will show an understanding that sacred places and symbols serve a purpose for the followers of that belief system. Because of their importance to the adherents, students will explore the ways they can show respect for those places and objects, even if they are not a member of the faith community being discussed.

To help create references for students, they can make paper symbols representative of various living belief systems. Place these symbols on a world map to identify where the belief systems traditionally originated. See Appendix E on page 109 for clip art symbols.

Hands Around the World Activity: Ask students to make cutouts of their hands on coloured paper. Using bristol board cut a large circle to represent the world. Arrange the hands around the world. On each hand glue a paper symbol representing various belief systems. See Appendix E on page 109 for clip art symbols.

Lead students in singing a song as a follow up to the activity such as "It's a Small World" or "The More We Get Together". Lyrics included in Appendix F on page 116.

Engage students in discussion about appropriate behaviour in and around sacred places.

GCO 2: Students will be expected to develop an understanding of beliefs, principles, and practices of Christianity and other living belief systems.

Suggestions for Assessment

Observation/Anecdotal Records

- Observe and record student's understanding of how places and symbols have importance for various belief systems
- · Hands Around the World activity

Work Samples/Portfolio

Collect the students' work samples of symbols

Conference

 Through questioning and prompts, students can tell about their experiences with sacred symbols

Resources and Notes

Authorized Resources

Come Along With Me CD-ROM

Many Ways by Shelley Rotner and Sheila M.

Kelly

Other Primary Authorized Resources

Photo Cards 2, 6, 9, 10, 24, 28 (Kindergarten Religious Education)

Scholastic Rookie Readers: *Read-About Holidays* (Kindergarten Religious Education)

Suggested Children's Literature

The Inuksuk by Laura Edlund (Scholastic)

By the Hanukkah Light by Sheldon Oberman

Hanukkah, Oh Hanukkah by Susan L. Roth

Curriculum Links:

English Language Arts – All Strands Social Studies – Place and Time; Groups Art – Communicate stories or poems through art work

Health – Mental Health

Music – Contexts; Expression

GCO 3: Students will be expected to examine the meaning and relevance of sacred texts.

Outcomes

Students will be expected to:

- 3.1 recognize that living belief systems value oral and written sacred texts
- 3.2 begin to develop an awareness that sacred texts have meaning and relevance for various living belief systems

Suggestions for Teaching and Learning

Sacred texts can be oral or written. People from various living belief systems have different written sacred texts (e.g., *Torah*, *Qur'an*, *Bible*) which were first shared orally among followers and then written down. Some belief systems rely on oral texts (storytelling, songs) to share their celebrations and beliefs.

In meeting the outcomes for GCO 3, students are not expected to explain what the term sacred texts means. They should come to understand that living belief systems have important books, stories or songs that are special to them. Use authorized the authorized resources to highlight the use of sacred texts in celebrations of various living belief systems.

To begin the discussion ask students about the places they keep their special things such as their baby book, collections or special gifts. Students could bring in these items to show and tell.

Discuss with students how various belief systems also have special places to keep their sacred texts: *Torah* in the Ark, *Bible* on the pulpit, *Guru Granth Sahib* on the bimah. As a follow up to the discussion ask students to design and decorate a shoe box in which to keep their valuable items.

Using a variety of visuals such as pictures, photographs, and sacred texts, introduce students to the concept of sacred texts. Visuals from the *Come Along With Me* CD or photo cards from the Kindergarten Religious Education program could be used here.

Create a progressive story-telling activity as an example of oral text. Each child adds a detail to the story until the story is complete. See Appendix G on page 117 for story-telling activity suggestions.

Invite a story teller or guest speaker from a faith community to present to the class as an example of oral text.

Read selections from *The Beginner's Bible* such as "The Good Samaritan" (p. 395) or "Noah's Ark" (p. 28) as examples from sacred texts.

GCO 3: Students will be expected to examine the meaning and relevance of sacred texts.

Suggestions for Assessment

Observation/Anecdotal Records

 Observe and record students' understanding of the importance of sacred texts

Performance

Designing and decorating shoe box

Work Samples/Portfolio

- Decorated shoe box
- Responses to Come Along With Me visuals
- Stories from progressive story-telling activity

Resources and Notes

Teachers need to be cognizant that being an adherent of a living belief system does not necessarily mean that this person is competent to speak on the religious beliefs and practices of that faith community. Also, be cognizant that a student belonging to a particular living belief system should in no way be considered representative of that entire community or knowledgeable of all beliefs and practices of that living belief system. It is important that guest speakers be aware of the age of the students. The purpose is to share information and support curriculum outcomes, not to indoctrinate or proselytize.

Authorized Resources

Come Along With Me CD-ROM
The Beginner's Bible (Zonderkidz)
Many Ways by Shelley Rotner and Sheila M.
Kelly

Suggested Children's Literature

The Inuksuk by Laura Edlund (Scholastic)
The Golden Rule by Ilene Cooper
A Poppy is to Remember by Heather Patterson

Curriculum Links:

English Language Arts – All Strands Social Studies – Groups; Needs and Wants Art – Communicate stories or poems through art work

Music – Contexts; Expression

Overview

Focus for Personal Concepts

The three strands of religious education necessitate an integrated approach in developing learning activities for students. When focusing on a particular strand, it is important to recognize the interconnectedness of the strands and build on students' strengths and interests.

The focus for **Personal Concepts (GCOs 4-5)** is looking inwards to reflect on personal ideas, beliefs and values. Grade 1 students may explore the nature of belief and values as they relate to sacred and special places and symbols. This exploration can expand their understanding of their own ideas about the value they place on places, ideas or symbols that are important to them. Students may begin to ask questions such as.

- How do I show respect for other' special places or special things?
- How might people feel when they are in a sacred or special place?
- · Are there rules to follow so that you will act appropriately while visiting sacred or special places?

SCOs Continuum

	GCO 4: Students will be expected to demonstrate an appreciation for personal search, commitment and meaning for life.				
Kindergarten		Grade 1		Grade 2	
4.1	demonstrate awareness that celebrations are one way to recognize how people are similar and unique	4.1	recognize that living belief systems have sacred places and symbols that reflect adherents' commitment to their living belief systems	4.1	identify how religious traditions and practices have influenced people in their daily living
4.2	acknowledge and celebrate that they belong to various groups	4.2	begin to understand that sacred places and symbols evoke many feelings in adherents	4.2	begin to understand that religious traditions and practices evoke many feelings in adherents
GC	GCO 5: Students will be expected to examine moral ethical issues and teachings.				
Kindergarten		Gra	de 1	Gra	de 2
5.1	identify appropriate ways to express feelings	5.1	demonstrate an awareness that words about, and actions towards, sacred places and symbols can	5.1	understand that words and actions regarding people's religious traditions and practices can affect others
			affect others		'

GCO 4: Students will be expected to demonstrate an appreciation for personal search, commitment and meaning for life.

Outcomes

Students will be expected to

- 4.1 recognize that living belief systems have sacred places and symbols that reflect adherents' commitment to their living belief systems
- 4.2 begin to recognize that sacred places and symbols evoke many feelings in adherents

Suggestions for Teaching and Learning

Introduce the concept of commitment with a read-aloud (e.g., *The Wednesday Surprise*). With students brainstorm and chart various groups or individual activities that require a commitment from them (e.g., Reading Buddies, owning a pet, family chores, classroom helper duties, recycling teams, Brownies, hockey teams and music lessons). Discuss with students the items (e.g., uniforms, badges, certificates, or pledges) that signify their belonging and commitment to various groups or individual activities. The discussion can help students access their prior knowledge about commitment.

Provide time for students to illustrate or create a symbol connected to a group activity to which they belong. Display symbols with an appropriate caption, such as "We All Belong". Ask students to identify feelings associated with the symbol connected with their individual or group activity. Brainstorm words that represent these feelings and place them around the display.

Revisit the *Come Along With Me* CD focusing on the symbols and sacred places from various living belief systems. Give special emphasis to characters' feelings about to the symbols and/or sacred places they talk about.

Using the authorized resource *Come Along With Me* CD, display pictures of the sacred symbols and places. Students can identify and discuss feelings associated with sacred symbols and places.

GCO 4: Students will be expected to demonstrate an appreciation for personal search, commitment and meaning for life.

Suggestions for Assessment

Observation/Anecdotal Records

· Observe and record students' understanding

Performance

- · Illustration of symbols
- Identify feelings expressed by characters from Come Along With Me CD-ROM

Work Samples/Portfolio

Collect the students' symbols and writing reflecting on their commitments

Resources and Notes

Authorized Resources

Come Along With Me CD-ROM

Many Ways by Shelley Rotner and Sheila M.

Kelly

Suggested Children's Literature

The Wednesday Surprise by Eve Bunting
Gifts by JoEllen Bogart
Ian's Walk by Laurie Lears
Wemberly Worried by Kevin Henke
Great Joy by Kate DiCamillo
All the Places to Love by Patricia MacLachlan
Something From Nothing by Phoebe Gilman

Curriculum Links:

English Language Arts – All Strands Social Studies – Place and Time; Groups Art – Communicate stories or poems through art work

Health – Mental Health

Music – Contexts; Expression

GCO 5: Students will be expected to examine moral ethical issues and teachings.

Outcomes

Students will be expected to
5.1 demonstrate an awareness
that words about, and actions
towards, sacred places and
symbols can affect others

Suggestions for Teaching and Learning

Share a story (e.g., *Give Maggie a Chance*) with students that conveys the message that words and actions can affect others. Use the story as an entry point to create a T-chart of times when the students' actions and/or words affected others. The students' suggestions can include both positive and negative effects of words and actions.

Conflict Box Activity: Use the student-generated list to create a series of scenario cards. Place the cards in a box. Students take turns selecting cards. Dramatize the scenarios to explore how a person's words and actions affect others.

Select visuals from the *Come Along With Me* CD to review sacred places and symbols associated with specific characters. Through guided questioning, discuss appropriate and inappropriate words and actions towards the sacred places and symbols described by the characters.

With teacher guidance, students can take a virtual tour of various sacred places representing several living belief systems. The following sites, at time of printing, may be appropriate:

- Video tours with Christopher Hume http://www.thestar.com/ entertainment/article/427430 or http://www.youtube.com/ profile videos?p=r&user=TorontoStarVideo&page=6
- Buddhist Temple and courtyard http://www.youtube.com/ watch?v=HGgOFxDb1hk
- St. Benedict Monastery and Church http://www.thedome. org/visitus/video.html

GCO 5: Students will be expected to examine moral ethical issues and teachings.

Suggestions for Assessment

Observation/Anecdotal Records

- Observe and record students' understanding of how words and actions affect others
- Observe and record students' behaviour and talk when working or playing together

Performance

- Illustrate and write about how actions affect others
- · Dramatize different words and actions

Work Samples/Portfolio

 Ask students to select samples to place in their portfolio that best show their understanding of how words and actions affect others

Conference

Students can tell about ways to show respect for others

Resources and Notes

Authorized Resources

Come Along With Me DVD/CD-ROM

Suggested Children's Literature

Give Maggie a Chance by Frieda Wishinsky
Jess Was the Brave One by Jean Little
On Mother's Lap by Ann Herbert Scott
Hooway for Wodney Wat by Helen Lester
Stand Tall Molly Lou Melon by Patty Lovell
Jungle Drums by Graeme Base
Giving Thanks by Jonathan London
The Great Kapok Tree by Lynne Cherry
The Quarrelling Book by Charlotte Zolotow
(previously included in Religious Education
Grade 1 program)

Curriculum Links:

English Language Arts – All Strands Social Studies – Place and Time; Groups Art – Communicate stories or poems through art work

Health – Mental Health

Music – Contexts: Expression

Overview

Focus for Community and Environment Concepts

The three strands of religious education necessitate an integrated approach in developing learning activities for students. When focusing on a particular strand, it is important to recognize the interconnectedness of the strands and build on students' strengths and interests.

The focus for **Community and Environment Concepts (GCOs 6-8)** is on making connections. Grade 1 students may explore how the physical environment is important for faith communities. This exploration can help students to expand their understanding of their own place in the world and the value they place on their physical environment. Students may begin to ask questions such as,

- · How do I show my appreciation for everything in my environment?
- · Why should I care about the environment?
- · How does what I do make a difference in the world?

SCOs Continuum

1	GCO 6: Students will be expected to develop an appreciation for the connectedness of all creation.				
Kin	dergarten	Grade 1		Grade 2	
6.1	demonstrate an appreciation for their immediate environment	6.1	recognize that some sacred symbols and places are connected to the natural world	6.1	understand that a key component in some religious traditions and practices is an appreciation for the connectedness of all creation (the natural world)
		6.2	begin to recognize that many living belief systems consider the earth to be sacred	6.2	identify how some religious traditions and practices have influenced people to care for creation
		6.3	begin to accept responsibility and take ownership in caring for the environment		

	GCO 7: Students will be expected to examine to demonstrate an understanding of the relationship between religion and science.				
Kin	dergarten	Grade 1	Grade 2		
7.1	recognize that many celebrations are a response to changes in the natural world	This outcome is not met at this grade level.	This outcome is not met at this grade level.		
7.2	recognize that celebrations can be expressions of gratitude for nature's gifts				
	GCO 8: Students will be expected to examine the influence of religion on contemporary issues and events.				
Kin	dergarten	Grade 1	Grade 2		
8.1	recognize how celebrations influence people to respond to the needs of others	8.1 recognize that living belief systems have sacred places that can be used as gathering places to respond to the needs of others	8.1 begin to develop an understanding that an important tradition and practice of most living belief systems is to address contemporary issues and events		

Students will be expected to develop an appreciation for the connectedness of all creation.

Outcomes

Students will be expected to

- 6.1 recognize that some sacred symbols and places are connected to the natural world
- 6.2 begin to recognize that many living belief systems consider the earth to be sacred
- 6.3 begin to accept responsibility and take ownership in caring for the environment

Suggestions for Teaching and Learning

Brainstorm a list of things in the world that make it a beautiful place or that are considered important and add beauty to our lives, such as rain, sunlight, animals, mountains, the ocean sunsets, stars, fog or snow. Students can choose one of the items from the list to create a representation such as a

- drawing (using water colours, pastels, crayons, etc.)
- diorama (using an old shoe box, construction paper, play dough, tissue paper, etc.)
- sculpture (using modeling clay, Play-doh©, Legos ©, etc.)

Display students' work with a caption such as "Gifts of the Earth" or "Our Beautiful World". Students can present their work in a Show and Tell explaining what they have included and why.

Revisit the *Come Along With Me* CD and posters to identify and discuss the symbols that are sacred to various living belief systems, e.g., the moon and the stars for Muslims; water as a symbol of cleansing, forgiveness and new life for Christians.

Choose a title from children's literature or video such as Dr. Seuss' *The Lorax* to facilitate a discussion or role play session on the importance of caring for the environment.

As a class, ask students to decide on and develop plans for a class project that promotes caring for the environment, e.g., adopt a tree, a beach, a playground, or a section of roadside.

Share stories, posters and/or poetry from the Grade One Social Studies program that show how sacred places and symbols are connected to caring for the environment, e.g., "The Summer Song", "A Mi'kmaq Calendar".

Balance in Nature activities – See Appendix H on page 121 for class activity suggestions to promote balance and the importance of all things in nature.

Students will be expected to develop an appreciation for the connectedness of all creation.

Suggestions for Assessment

Observation/Anecdotal Records

- Observe and record students' understanding of how some people consider the earth to be a sacred place
- Observe students' understanding of their responsibility for caring for the earth

Performance

- · Painting a picture
- · Creating a diorama
- · Building a sculpture
- · Participating in Show and Tell

Work Samples/Portfolio

- Paintings
- Diorama

Conference

- Students can tell about ways they accept responsibility and take ownership in caring for the environment
- Students can tell about how symbols are sacred to various living belief systems.

Resources and Notes

Authorized Resources:

Come Along With Me CD-ROM

Suggested Children's Literature:

Over in the Meadow by Ezra Jack Keats Giving Thanks by Chief Jake Swamp Giving Thanks by Jonathan London Hurt no Living Thing by Christina Rossitti The Lorax by Dr. Seuss The Giving Tree by Shel Silverstein Long Live Earth by Meighan Morrison All I Really Need by Raffi Brother Eagle, Sister Sky by Chief Seattle Waters by Edith Newlin Chase & Ron Broda The World That Jack Built by Ruth Brown Zebo and the Dirty Planet by Kim Fernandes Where Butterflies Grow by Joanne Ryder My Great Aunt Arizona by Gloria Huston Welcome Brown Bird by Mary Lyn Ray Common Ground by Molly Bang

Curriculum Links:

English Language Arts – All Strands Social Studies – Place and Time; Groups Art – Communicate stories or poems through art work

Health – Mental Health Music – Contexts; Expression www.green-street.ca www.greenschool.ca The Lorax – Dr. Seuss (Video) Students will be expected to examine to demonstrate an understanding of the relationship between religion and science.

Outcomes	Suggestions for Teaching and Learning
This outcome is not met at this grade level	This outcome is not met at this grade level.

Students will be expected to examine to demonstrate an understanding of the relationship between religion and science.

Suggestions for Assessment	Resources and Notes
This outcome is not met at this grade level.	This outcome is not met at this grade level.

Students will be expected to examine the influence of religion on contemporary issues and events.

Outcomes

Students will be expected to

8.1 recognize that living belief systems have sacred places that can be used as gathering places to respond to the needs of others

Suggestions for Teaching and Learning

SCO 8.1 connects to SCOs 3.2 and 4.1. When people respond to the needs of the others, they may be doing so because of their values based on religious traditions and practices.

Share a story, such as *Clifford and the Big Storm* to begin a discussion about responding to the needs of others. Brainstorm reasons why and where members of a community may gather when people need help.

Share and discuss stories, images or websites of community members gathering in sacred places during times of need. (e.g., soup kitchens in religious institutions, flood victims gathering in places of worship, etc.)

Students can participate in an activity that addresses any current/contemporary need that may arise throughout the school year (locally or globally), e.g., Janeway Day, Terry Fox Walk, local food banks). Where possible, students may suggest activities that are personally important to them. Students can create a timeline to record their participation in a chosen activity.

Other events may happen during the year that prompt students to act, such as a classmate getting sick, a flood happening in a nearby town, news of an international disaster, or a proactive event to raise awareness about an issue. Students can gather information about these events through photos and newspapers.

Students will be expected to examine the influence of religion on contemporary issues and events.

Suggestions for Assessment

Observation/Anecdotal Records

- Observe and record student participation in discussions and activities.
- Students can tell about their experiences of responding to the needs of others.

Performance

- · Complete a timeline
- Collect newspaper clippings or photos

Resources and Notes

Authorized Resources:

Come Along With Me CD-ROM

Photo Cards, Kindergarten Religious Education (food bank)

Other Primary Authorized Resources:

The Teddy Bear by David McPhail (KinderStart program)

Suggested Children's Literature:

Great Joy by Kate DiCamillo

Let's Talk About Being Helpful by Joy Berry

Clifford and the Big Storm by Norman Bridwell

The Always Prayer Shawl by Sheldon Oberman

Curriculum Links:

English Language Arts – All Strands Social Studies – Place and Time; Groups Art – Communicate stories or poems through art work

Health - Mental Health

Music – Contexts; Expression

Appendices

Appendix A – A Brief Introduction to the Religious Faiths and Spiritual Beliefs Included in the Primary Religious Education Program

Note to Teachers

The material contained in Appendix A is taken directly from the teacher's guide for the Intermediate Religious Education Program as published by Nelson. This material provides valuable information on the selected living belief systems included at the various grade levels. Primary teachers who do not have extensive knowledge in world religions should find this information useful.

Page references, including the Table of Contents, refer to pagination in the original Nelson resource.

The Department of Education acknowledges and thanks Nelson, a division of Thomson Canada Limited for permission to use *A Brief Introduction to the Religious Faiths and Spiritual Beliefs* as found in Appendix A. The department also acknowledges Ken Badley, Dana Antayá-Moore, and Amy Kostelyk as the authors of this material and Norma Pettit as Program Manager.

Part 2

A Brief Introduction to the Religious Faiths and Spiritual Beliefs Included in My Place in the World

- * Pronunciation Guide from the Student Resource / 20
- ❖ Introduction / 21

A Note about the Intermediate Religious Education Program and This Resource / 21

Some Elements Common to Most Religious Faiths and Spiritual Beliefs / 22

The Golden Rule / 22

Attitudes toward Social Justice / 22

Traditional Aboriginal Spirituality / 23

Introduction / 23

Impact of the Moravian and Roman Catholic Churches / 23

Traditional Aboriginal Spirituality / 24

Diversity of Beliefs / 25

Symbols and Rituals / 25

! *Judaism* | 26

Introduction / 26

Sacred Writings / 26

Oral Law and the Talmud / 27

Central Beliefs and Teachings / 28

Values Promoted / 28

Diversity of Beliefs / 28

Worship and Practices / 28

Some Ceremonies and Rituals Related to the Life Cycle / 29

Holy Days and Festivals / 30

❖ Hinduism / 31

Introduction / 31

Sacred Writings / 32

Central Beliefs and Teachings / 32

Values Promoted / 33

Diversity of Beliefs / 33

Stages of Life / 33

Worship and Practices / 33

Some Ceremonies and Rituals Related to the Life Cycle / 34

The Caste System in India / 35

Holy Days and Festivals / 35

❖ *Buddhism* / 36

Introduction / 36

Siddhartha Gautama / 36

Development of Buddhism / 37

Sacred Writings / 37

Central Beliefs and Teachings / 38

Values Promoted / 39

Diversity of Beliefs / 39

Worship and Practices / 39

Some Ceremonies and Rituals Related to the Life Cycle / 39

Holy Days and Festivals / 40

Christianity / 41

Introduction / 41

Jesus the Christ / 41

Sacred Writings / 41

Central Beliefs and Teachings / 41

Values Promoted / 42

Diversity of Beliefs / 42

Worship and Practices / 43

Some Ceremonies and Rituals Related to the Life Cycle / 43

Holy Days and Festivals / 44

❖ Islam/ 44

Introduction / 44

The Prophet Muhammad / 45

Sacred Writings / 45

Central Beliefs and Teachings / 46

Values Promoted / 46

Diversity of Beliefs / 47

Worship and Practices / 47

Some Ceremonies and Rituals Related to the Life Cycle / 48

Holy Days and Festivals / 48

❖ *Sikhism* / 49

Introduction / 49

Developments within the Sikh Religion / 49

Sacred Writings / 50

Central Beliefs and Teachings / 50

Values Promoted / 51

Diversity of Beliefs / 51

Worship and Practices / 51

Some Ceremonies and Rituals Related to the Life Cycle / 51

Holy Days and Festivals / 52

A Baha'i Faith | 52

Introduction / 52

Mirza Ali Muhammad of Sh⁻Ira⁻z (the Bab) and Mirza Husayn Ali of Nur (Baha'u'llah) / 52

Sacred Writings / 53

Central Beliefs and Teachings / 54

Values Promoted / 54

Worship and Practices / 54

Some Ceremonies and Rituals Related to the Life Cycle / 54

Holy Days and Festivals / 55

Pronunciation Guide from the Student Resource

We have included below the Pronunciation Key and Pronunciation Guide as they appear in the student resource. Although not all the unfamiliar words that appear in this section of their guide are included, all the words the students will encounter are.

You may find the following two books helpful for finding pronunciations of difficult words found in this Teacher's Resource Guide that are not found in the student resource Pronunciation Guide. Both books include detailed notes about pronunciation in the appendices.

Willard G. Oxtoby, ed., *World Religions: Eastern Traditions*, 2nd Edition. Toronto: Oxford University Press, 2002.

Willard G. Oxtoby, ed., World Religions: Western Traditions. Toronto: Oxford University Press, 2002.

Pronunciation Key

ay as in day
a as in cat
ah as in far
e as in met
ee as in feet
g as in golf
i or ih as in fit
(e)ye or _i_e or igh as in bite
o as in hot
oh as in slow
ow as in cow
u or uh as in shut
oo as in boot

Note: The syllable to be emphasized is given in capitals (e.g., *TOHR-ah*).

Adi Granth *AH-dee GRUNTH*Allah *a-LAH*Assisi *a-SEE-zee*avatar *AV-ah-tor*Ayatollah Khamenei *eye-a-TOH-la kah-MAY-nee*

Ba'al Shem Tov BAHL SHEM TOHV Baha'i ba-high Baha'u'llah ba-hah-oo-LAH bar mitzvah bar MITS-vah bat mitzvah *but MITS-vah*Bathsheba *bath-SHEE-ba*Bhagavad-Gita *bug-a-VAHD GEE-ta*Buddha *BU-dah*Buddhism *BU-diz-em*

caliphs kah-LEEFS

Dalai Lama *DAH-ligh LAH-ma*Dhul Hijjah *dool HIJ-ah*

ecumenism ek-YOO-men-iz-em

Galatians ga-LAY-shunz
Ganges GAN-jeez
Guru Granth Sahib
GOO-roo GRUNTH sa-HIB
gurus GOO-rooz
Guayaquil gweye-uh-KEEL

Hadith hah-DEETH
Haida HIGH-da
Hammurabi ham-oo-RAH-bee
Hanukah HAH-noo-kah
Hasib ha-SEEB
Hillel hill-EL
Hutu HOO-too

Ibralic *ee-BRAH-lik* Imam *i-MOM* Inuit *IN-oo-it* Isaiah *eye-ZAY-a* Izudin *ee-ZOO-din*

João *zho-ow* Job *JOHB* Judaism *JOO-dee-iz-em*

Ka'ba *KAH-ba* kara *KAR-a* kosher *KOH-sher* Krishna *KREESH-na* Kumbha Mela *KUM-ba MAY-la* Kyoto *kee-OH-toh*

langar *lun-GAHR* Levite *LEE-vite* Leviticus *le-VIT-i-kus*

Machakos mah-CHACK-ohs
Mahabharata
ma-HAH-ba-rah-TAH
Mahatma Gandhi
ma-HAHT-ma GAHN-dee
Mahmoud Haddara
mah-MOOD ha-DAR-a
Makkah ME-ka
menorah me-NOR-ah
Metis MAY-tee
Milosevic mil-OH-sa-vich
Mirzeta mer-ZE-ta

mosque MOSK

Muhammad mu-HAH-med

Nanak *na-NUK* Nirvana *ner-VAH-na*

pharaohs *FAR-ohs*Pinochet *PEEN-oh-shay*Polanyi *po-LON-yee*Psalms *SAHMS*pseudo *SOO-doh*

Qur'an kor-AN

Rama *RAH-ma*Ramadan *rah-ma-DAHN*Rig Veda *rig VAY-da*Rwanda *ru-WAHN-da*

sajjadah se-JAH-dah

sangha *SUNG-a* Savitar *sah-VIH-tehr* schism *SKI-zem* Schlesinger *SLE-sin-jer*

Seoul SOHL Shabbat sha-BUT Shakti SHAK-tee Shaman SHAH-man Shiite SHEE-ite Shiva SHI-va

Siddhartha Gautama sid-AR-ta GAH-tu-ma Sikhism SEEK-iz-em

Sikhs SEEKS
Suharto su-HAR-to
Sunni SU-nee

Talmud *TAL-mood*Taoism *DOW-iz-em*Theravada *TERA-vah-da*Thich Nhat Hanh *tic not hahn*

Torah TOHR-ah Tutsi TOOT-see

ugali *oo-GALL-ee* Uriah *yoo-RYE-a*

Vajrayana *vuj-RAH-nah* Vedas *VAY-das* Vishnu *VISH-noo*

Zaire *zye-EER*

Introduction

Religions and spiritual beliefs answer the profound questions we ask ourselves: What is the meaning and purpose of my life? Who am I? What is right and wrong behaviour? Of course, in a resource like My Place in the World and in this Teacher's Resource Guide, we can barely scratch the surface of the beliefs, traditions, and practices of the faiths and spiritual beliefs discussed. Nevertheless, in this part of the Teacher's Resource Guide, we provide information about each of the faiths included in the student resource. We present the information in chronological order of the appearance of each major spiritual belief or religious faith. Our hope is that we have provided enough background information to allow you to teach informatively about the faiths and spiritual beliefs included in My Place in the World.

A Note about the Intermediate Religious Education Program and This Resource

The Intermediate Religious Education program and the resources supporting it are intended to help students gain an understanding and appreciation for various faith communities. For students who belong to a particular religion, the resources provide an opportunity for them to better understand and appreciate some of the beliefs and practices of that religion. There is, however, no intent to proselytize or to use one religion as a benchmark for others. It is important for educators to keep in mind that many of our students may not remain in the communities where they now live and that their gaining an understanding of other people's beliefs can make for a better world.

The *Religious Education Framework Document* (Dept. of Ed. 2002) says the following:

Through the study of sacred texts, events and personalities, through discussion of current issues and through other approaches, students will acquire knowledge, skills and attitudes that will better enable them to understand and appreciate their own faith journey and faith community. They will also be enabled to appreciate and respect the faith journeys and faith communities of others.

We hope that *My Place in the World* will help in achieving the above.

Some Elements Common to Most Religious Faiths and Spiritual Beliefs

The Golden Rule

Great Mystery, if Humans are to live in harmony with the Earth, we need the peace which comes from realizing that we share life with all Creation. We must know that the power to keep things beautiful is Your power in all people.

TRADITIONAL ABORIGINAL BELIEF, WHITE DEER OF AUTUMN

He should not wish for others that which he doth not wish for himself.

BAHA'I FAITH, WRITINGS OF BAHA'U'LAH, C. 1870 C.E.

What is hateful to you, do not do to your neighbour. This is the whole Torah; all the rest is commentary.

JUDAISM, THE TALMUD, C. 500 C.E., 5AB.31A, QUOTING RABBI HILLEL

As thou deemest thyself, so deem others. Cause suffering to no one: Thereby return to your True Home with honour.

SIKHISM, GURU GRANTH SAHIB, 1604 C.E.

I will act toward others exactly as I would act toward myself.

BUDDHISM, UDANA-VARGA, C. 500 B.C.E.

In everything do unto others as you would have them do to you.

> CHRISTIANITY, CHRISTIAN BIBLE, MATTHEW 7:12, C. 90 C.E.

This is the sum of duty: Do not do to others what would cause pain if done to you.

HINDUISM, THE MAHABHARATA, C. 150 B.C.E.

None of you "truly" believe, until he wishes for his brothers what he wishes for himself.

ISLAM, A SAYING OF THE PROPHET MUHAMMAD RECORDED BY ACCEPTED NARRATOR AL-BUKHARI, SEVENTH CENTURY C.E.

You shall love your neighbour as yourself.

JUDAISM AND CHRISTIANITY, HEBREW AND CHRISTIAN BIBLES, LEVITICUS 19:18

Attitudes Towards Social Justice

The best beloved of all things in My sight is Justice; ... Verily justice is My gift to thee and the sign of My loving-kindness.

BAHA'I FAITH, BAHA'U'LLAH, PERSIAN HIDDEN WORDS #2

One should give, even from a scanty store, to whoever asks.

BUDDHISM, DHAMMAPADA 224

Blessed are the peacemakers, for they will be called children of God.

CHRISTIANITY, CHRISTIAN BIBLE, JESUS IN MATTHEW 5:9

Grant other people something also. The Yamana do not like a person who acts selfishly.

YAMANA INUIT INITIATION

What sort of religion can it be without compassion? You need to show compassion to all living beings.

HINDUISM, BASAVANNA, VACANA 247

He is not a believer whose neighbour cannot feel safe from his harm.

Thus says the Lord: Act with justice and righteousness, and deliver from the hand of the oppressor anyone who has been robbed. And do no wrong or violence to the alien, the orphan, and the widow, or shed innocent blood in this place.

JUDAISM AND CHRISTIANITY, HEBREW AND CHRISTIAN BIBLES, JEREMIAH 22:3

A man once asked the Prophet Muhammad what was the best thing in Islam, and the latter replied, "It is to feed the hungry and to give the greeting of peace both to those one knows and to those one does not know."

ISLAM, HADITH OF BUHARI

Without selfless love are no objectives fulfilled; in service lies the purest action.

SIKHISM, GURU GRANTH SAHIB, MARU M.1

See to it that whoever enters your house obtains something to eat, however little you may have.

ABORIGINAL TEACHING, A WINNEBAGO FATHER'S PRECEPTS

ISLAM, HADITH

Traditional Aboriginal Spirituality

Introduction

For about four centuries, Canada's Aboriginal peoples have had contact with Europeans and Christian missionaries. In the Arctic, the majority of Inuit are Christian, and the most often celebrated religious ritual among all Aboriginal Canadians today is Christian Communion. Although many Canadian Aboriginal peoples are Christian, many others are secular or non-religious in outlook. Still others practise or are attempting to recover traditional Aboriginal spirituality.

The Inuit and Innu of Newfoundland and Labrador had lived in Canada for thousands of years before Europeans and Christian missionaries arrived. Mi'kmaq, whose homeland included what are now Nova Scotia, Prince Edward Island, part of New Brunswick, and the Gaspé peninsula, also lived in parts of Newfoundland. They each had a rich and complex belief system with their own gods and spiritual beliefs. As well, they had their own rituals to mark special events such as marriage and honouring the dead. They also had rituals to show respect to the spirits.

In Newfoundland and Labrador today, the majority of Inuit live in five communities—Nain, Hopedale, Makkovik, Rigolet, and Postville. A large number of Inuit also live in Happy Valley-Goose Bay. Unlike the Inuit in the Canadian Arctic, many of whom were converted to Christianity by the Anglican and Roman Catholic Churches, many Inuit in Labrador were converted to Christianity by the Moravian Church in the late 1700s. Moravian missionaries established the communities of Makkovik, Nain, and Hopedale. They taught the Inuit in their own language. As a result, the Inuit became literate long before the fishermen who spent their summers along the Labrador coast.

The majority of Innu, formerly known as the Montagnais and Naskapi, live in two communities Sheshatshiu and Natuashish. Like the Cree, they are Algonquian-speaking people. Until the 1950s, they were traditionally nomadic, following the caribou

in interior Labrador. Most Innu were converted to Christianity by Roman Catholic missionaries, but they retained strong beliefs in their own spiritualism and interwove Roman Catholic beliefs with some of their own beliefs.

The majority of Mi'kmaq, like the Innu an Algonquian-speaking people, live on the Miawpukek Reserve at Conne River in Bay d'Espoir on the island's south coast. Other people of Mi'kmaq descent live in central Newfoundland and on the west coast of the island. Many Mi'kmaq were converted to Christianity by the Roman Catholic Church.

Impact of the Morvian and Roman Catholic Churches

The Moravian and Roman Catholic Churches profoundly affected the lives of the Inuit and Innu—their belief systems, rituals, and the manner in which they viewed themselves. While both Churches in many ways worked to help the Inuit and Innu peoples, they also did much to destroy the traditional Aboriginal way of life.

The Moravian missionaries controlled leadership in the Inuit communities by combining teachings of the Moravian Church and Inuit community rules. Over the last 200 years, many Moravian traditions have been absorbed into existing Inuit traditions. The Moravian system of elders, lovefeasts, young men's and women's day, brass bands, and clothing, for example, have become part of the Inuit identity. The Moravian lovefeast is a simple meal among friends to celebrate special occasions. The word "lovefeast" comes from the Greek word for love, agape, and the intent is to remove social barriers and strengthen the ties of goodwill and unity among the people. Most of the Inuit's belief system prior to the arrival of the Moravians has been lost.

Roman Catholic priests declared that the Innu shaking tent was evil and banned the Innu drum dance. The shaking tent was a ceremonial tent where the meteo—the Innu's spiritual leader and healer—

communicated with the spirits who were the masters of all the animals to discuss where to find food. The drum was believed to have an intrinsic power that helped the people to have spiritual revelations that would bring success to the hunt. The sinew and bone across the drum gave the drum a rattle quality as well. According to Innu belief, each hunter received his own "dream song" given by the Master of the Caribou. The hunter then sang his dream song so that he would have success on the hunt.

Often after they killed the caribou, all the members of the community would hold a mukushan, a community feast. First, the people in the band thanked the masters of the animals for allowing them to kill the caribou and honoured the animals killed. Then the community shared the food. One of the most ceremonial aspects of the feast was the eating of the marrow by the elders, which they are very carefully to avoid any spillage, in order to show proper respect to the animal killed. Some hunters also wore beautifully painted caribou skin coats to venerate the caribou.

Like all living cultures, Aboriginal cultures in Canada today are cultures in transition. Despite Moravian and Roman Catholic bans on many of their beliefs, some Inuit and Innu retained strong beliefs in their own spiritualism and traditions and adapted Moravian and Roman Catholic beliefs to their own. However, although many Innu still speak Innu-aimun as their first language and their elders still have a strong Aboriginal belief system, many young Aboriginal peoples do not know this spirituality. In today's rapidly changing world, many youths are trying to find their own identity, trying to find a balance between two worlds-between Christian beliefs and traditional Aboriginal spirituality. Many youth in both groups have severe social problems, in part because they do not know their own culture and they feel helpless in someone else's culture.

We have many different feelings about the church today. We have different opinions about which religion is good, our religion or the R.C. religion. Many of our elders still respect the church, but they don't like to see it change. Some people think the church is good to have, but we cannot let it run our lives. Many young people are angry with the church for having damaged our culture. Some of us have no complaints about the church. Some of us just don't care about it. Some people feel the church is still controlling our lives.

THE PEOPLE'S INQUIRY, MAMUNITAU STAIANIMUANU: NTUAPATETAU TSHETSHI UITSHIAKUTS STUASSIMINUTS: GATHERING VOICES: FINDING STRENGTH TO HELP OUR CHILDREN (THE INNU NATION AND THE MUSHUAU INNU BAND COUNCIL, UTSHIMASITS, NTESINAN)

In many communities, efforts are being made to teach young people more about their Aboriginal heritage.

- Nain drum-dance revival: one of the most popular Inuit arts, drum-dancing was part of virtually all social gatherings. Drum-dancing is thought to provide the special conditions needed to promote a direct experience of Spirit.
- Hopedale Language Nests: Following a program begun by the Maoris, the Aboriginal peoples of New Zealand, infants from birth are being immersed in Inuktitut, the Inuit language, to try to preserve the language.
- Archaeological digs in Makkovik and Sheshatshiu are helping young people to appreciate and understand former spirituality.
- Hebron Reunion: By meeting together, four decades after being forced to leave their homes, Inuit were able to share experiences in an effort to understand why they were forced to relocate in 1958 by the government and the Church.

In all Aboriginal schools in Labrador, students have created plays such as *The Boneman* that show some of the problems created by the relationship between the Church and Aboriginal peoples in Newfoundland and Labrador. One of the strong scenes in *The Boneman* shows an Aboriginal family gathering around the shaman after he has been crucified by the black robes (priests).

Traditional Aboriginal Spirituality

Unlike many religions or spiritual beliefs, traditional Aboriginal spirituality in Canada does not have written scriptures. Nor is there one central founder. Rather, the teachings and traditions have developed gradually over thousands of years. Most followers of traditional Aboriginal spirituality view all of creation as sacred. All things are seen as interrelated, interdependent members of the same family, and must be approached with a spirit of respect, co-operation, and thanksgiving. Traditional Aboriginal peoples believe each created thing in the natural world has its own presence and purpose, reflecting the spirit of the Creator. This belief means that humans enter into relationships with all things with an attitude of stewardship rather than one of domination. The most basic relationship is with Mother Earth who gives people everything they need to live and, in turn, must be cared for.

Some traditional Aboriginal peoples describe life as the "great giveway." Each thing gives itself according to its purpose. They recognize that animals must eat other living things in order to sustain themselves. Traditional Aboriginal peoples do not think it is wrong to kill animals to provide necessities like food and clothing. However, the animal must be thanked, and in some cases, its permission must be sought in advance. To kill unnecessarily or for fun is a great wrong that disturbs the natural order.

Most traditional Aboriginal peoples believe that the responsibility is on us to offer thanksgiving to the Creator, to share with one another, and to maintain harmony—within ourselves, within our family and community, and with the earth and all its creatures. For Aboriginal peoples who follow traditional spirituality, the primary purpose of life is to pursue spiritual growth, share their personal talents as part of the community, and enjoy the gifts of the Creator. To do this, they must strive to live in harmony with the natural world.

Diversity of Beliefs

Like most major world religions, traditional Aboriginal spirituality in Canada is quite diverse. As one moves from one community to the next, one may encounter small variations in beliefs. Variations may also be found among the members of the same community, particularly in the case of a community like Sheshatshiu where many people are immigrants from

different bands. Aboriginal accounts of Creation vary widely. Some begin with the world populated by many people who were subsequently transformed into animals. Others begin with an animal or spirit creating people. Aboriginal peoples do not have a precise belief about life after death. Some believe in reincarnation, with a person being reborn either as a human or animal after death. Others believe that humans return as ghosts, or that people go to another world. Others believe that nothing definitely can be known about one's fate after this life. Combinations of beliefs are common.

Traditional Aboriginal spirituality does not have a single god. Various spirits represent different aspects of the Creator or Great Spirit or Supreme Being. The Inuit of Labrador had two main gods: Torngak and his wife Suporguksoak. These gods were believed to live in the Torngat Mountains in northern Labrador. Suporguksoak had authority over the land and its animals, while Torngak ruled over the sea and sea animals.

The people also believed in the power of inua, or spirits. All things, living and non-living, were thought to have inua. For example,...on a long journey, a miniature pair of boots would be carried in the belief that as long as the miniature was in good condition, the real boots would not wear out.

Torngak's representatives on earth were angekut (plural angekok). These people trained for a long time, communicating alone with the spirits. Angekut could be either men or women. Their chief duties were to cure the sick, increase success in hunting and control the weather. They could also call upon guardian spirits to settle disputes. When one angekuk failed, another could try. At festivals, there was a sense of pride on the part of the different groups attending, as "their" angekok "competed" with others. An angekok always received a gift when curing the sick. Often, amulets were used to keep evil spirits away.

FROM THE LABRADOR INUIT BY TIM BORLASE

The Innu believed that each animal has its master. The masters of the animals were considered chiefs by the Innu. Papakashtshishk, the master of the caribou,

governed the entire life of the Innu. For centuries, the life of the Innu was linked to that of the caribou; they depended on the caribou for their survival—for food, clothing, and even entertainment. Because of this dependence and because the master of the caribou gave the caribou to them, the Innu handled everything that belonged to the caribou with great respect. For example, in the summer they would take good care of the caribou's antlers, hanging them facing the rising sun because that was the season the animal needed them most. The hunter first asked the caribou for permission to kill it. Nothing was wasted. Rituals that honoured the caribou and the master of the caribou were performed. For example, caribou bones were put on platforms out of reach of dogs.

Symbols and Rituals

Traditional Aboriginal peoples have a variety of symbols and rituals that they use to reflect their beliefs. A basic symbol of many traditional Aboriginal peoples is the circle. It represents the equality of all beings and the constantly renewing rhythms of life. Birth and death are part of the circle of life, like day and night, summer and winter. The hardships

of nature—cold, hunger, injury, bereavement, fear, and struggle—are seen as part of the rich tapestry of human experience that make the soul grow strong and wise.

Many traditional Aboriginal peoples use sweat lodges for rituals of purification, for spiritual renewal, for healing, and for education of young people. Usually, participating in a sweat lodge is a form of meditation. Sweat lodges generate hot moist air, similar to a sauna. They are often made of a frame of saplings, covered with skins, canvas, or blanket, and can be large or small. A depression is dug in the centre into which hot rocks are positioned. Water is thrown on the rocks to create steam. A small flap opening is used to regulate the temperature.

Some Aboriginal peoples use sacred pipes for private and group prayers, with prayers being transmitted through the smoke from the pipe's bowl. The pipe ceremony is preceded by burning a braid of sweetgrass to purify the worshippers and symbolize unity—uniting many hearts and minds as one person and uniting them with the spirits, and with the universe.

Judaism

Introduction

One of the oldest living faiths in the world, Judaism is a monotheistic religion—teaching that there is only one God. Jewish tradition teaches that Abraham made a covenant with God. He promised to worship God and live according to God's commands. This covenant between God and the Jewish people was renewed by Moses at Mount Sinai during the Jews' exodus from Egypt centuries later. Many Jews believe that they, as a people, chose to become God's partners in this covenant and that they have a responsibility to live out the covenant in their daily lives.

Today an estimated 14.1 million Jews live around the world, with the largest groups in the United States (5.9 million), Israel (4.6 million), Russia and France (700 000 in each). Smaller numbers of Jews live in the Ukraine, Argentina, Great Britain, and South Africa. According to the 2001 Canadian Cen-

sus, about 330 000 Jews live in Canada; 140 live in Newfoundland and Labrador. The figure for Canada represents a 3.7 percent increase over the 1991 Census.

Along with Christians and Muslims, Jews are known as "People of the Book" because they believe that God has revealed Himself in scripture. The term also applies to Jews because they place great emphasis on studying their sacred writings in order to understand and apply their teachings to their lives.

Out of reverence for God, when Jews write the name of God, they write G-D.

The Jewish Calendar

The Jewish calendar was derived from the ancient Hebrew calendar, and has remained unchanged since 900 C.E. It is the official calendar of the state of Israel, has 13 months, and counts years from the presumed year of the creation of the world. For example, the year may be commonly known as 2003, but for Jewish religious purposes it is the year 5763 AM; AM stands for anno mundi, or year of the world. While Jews believe that God created the world in six days, they do not all believe that the six days were 24 hours in length. Many Jews do not see a conflict between their calendar and scientific dating of earth and the theory of evolution, which states that all life as we know it evolved from earlier, primitive forms and has been modified over a very long time.

Sacred Writings

The Hebrew Bible consists of three written parts:

- 1. The Torah, which means "teaching" or "law."
 The Torah has five books: Genesis, Exodus,
 Leviticus, Numbers, and Deuteronomy, and
 because it has five books, the Torah is also
 referred to as the Pentateuch (from the Greek
 words penta—five, and teuchos—an implement,
 book).
- 2. Nevi'im includes the prophetic literature. This section is divided into early prophets and late prophets.
- 3. Ketuvim, which means "other writings." The complete Hebrew Bible is sometimes referred to as the Tanakh, an acronym derived from its three main parts.

The Torah

The scroll of Torah is the most holy object in Judaism. It is written very carefully by hand, in Hebrew, using sheets of parchment, special ink, and a goose quill. A skilled inscriber usually takes about a year to complete inscribing a single scroll of Torah. Jews believe that God is the author of the books of the Torah, and that Moses recorded God's teachings. Because the Torah is considered to contain the words of God, if the inscribers make a mistake, they must begin again. Once the Torah is written, the parchment sheets are sewn together and wound around two wooden cylinders.

The Torah is central to the Jewish faith. It reveals

how God works, both in the creation and in history, and how Jews should live in relationship with God and with one another. The Torah also tells the history of the Jewish people. Many Jews return to it when they want to strengthen their sense of identity, or when they want to reaffirm the ethical and moral principles on which they base their lives.

Torah Law traditionally consists of 248 positive commandments and 365 prohibitions. Rabbis (meaning "teacher"; the Jewish title for those distinguished for learning, authoritative teachers of the law, and for the appointed spiritual head of a community) and scribes (persons specialized in knowing and copying sacred writings) were responsible for interpreting and teaching Torah Law. In ancient times, one group, the Pharisees, were especially known for their interpretation of the law. They started to interpret and explain the law, and later generations followed in their footsteps. These explanations became known as **Oral Law** (later forming the Talmud) as opposed to the Written Law—the Torah.

The reading of the Torah in the synagogue is of central importance to the Jewish community. Before it is read as part of a worship service, the Torah is carried around the synagogue to remind everyone of their duty to study and apply its teachings. As the congregation watches the procession, the members turn around so that they never have their backs to the Torah. A reading from the Torah is recited on the Sabbath (from sundown on Friday to sundown on Saturday), and on Monday and Thursday mornings during worship services. By the end of the year, the entire Torah has been read.

Nevi'im—Early Prophets

The Early Prophets contain an account of the history of the Jews from the time of Joshua until the capture of Jerusalem by the Babylonians. Joshua, Judges, Samuel, and the two books of Kings are the books included.

Nevi'im—Late Prophets

The Later Prophets include the prophecies of Isaiah, Jeremiah, and Ezekiel, as well as the writings of the Twelve Minor Prophets: Hosea, Joel, Amos, Obadiah, Jonah, Micah, Nahum, Habakkuk, Zephaniah, Haggai, Zechariah, and Malachi.

Ketuvim: Other Writings

These books contain hymns, poetry, wise sayings, some prophecies, some history, and some stories about specific individuals. The books include Psalms, Proverbs, Job, The Song of Songs (Solomon), Ruth, Lamentations, Ecclesiastes, Esther, Daniel, Ezra, Nehemiah, and the two books of Chronicles.

Oral Law and the Talmud

Rabbinic Judaism maintains that at Sinai, God transmitted to Moses a twofold Torah: a written one and an oral one. The oral Torah was passed on from rabbi to rabbi, down to the present day. For the rabbis, the oral Torah is encapsulated in the Mishnah, "that which is learned or memorized." The Mishnah was written in Palestine in about the third century C.E. Commentary on the Mishnah is called Gemara. This commentary on the teachings and meanings of the written Torah by rabbis throughout the ages includes the Halakah, or decisions on disputed legal questions, and the Haggadah, or legends, anecdotes, and sayings used by rabbis to illustrate the traditional laws. The Mishnah and the Gemara together make up the Talmud, a gigantic work of many volumes containing about five million words. Talmud is another word for "teaching. Two versions of the Talmud exist. One was compiled in Palestine between the third and fifth century C.E. and is known as the Palestine, or Jerusalem Talmud. The Babylonian Talmud was compiled between the third and sixth century C.E. Both contain the same Mishnah, but differ in the content of the Gemara. The Babylonian Talmud is considered more authoritative, because the rabbinical schools there survived centuries longer than did the Palestinian rabbinical schools.

Central Beliefs and Teachings

God is the source of the revelations on which the Jewish faith, ways of worship, and lifestyles are based.

Two fundamental beliefs unite Jews around the world: (1) a single, transcendent God created the world and continues to provide for it, and (2) the God of creation entered into a special relationship—

a covenant—with the Jewish people. Several thousand years of ethical monotheism, ancient rituals, a common history, and a strong sense of group identity form the connections among Jews around the world.

Jews are to pray at least three times a day. Prayer is a part of everything, and there is a blessing for everything from eating, to getting up, to going to bed, to travelling, to coming through an operation. The most important prayer to all Jews is the **Shema**. It begins, "Hear, O Israel, the Lord is our God. The Lord is One. Love the Lord your God with all your heart, and with all your soul, and with all your might."

Values Promoted

Judaism promotes these values:

- Wisdom/learning is important—gaining it and being around it.
- Idolatry is forbidden; nothing compares to God.
- Follow the Ten Commandments.
- All life is spiritual.
- Every human being is composed of a soul as well as a body; when death occurs, the soul returns to God in heaven and the body returns to the dust of the earth.
- The golden rule is honoured: "You shall love your neighbour as yourself" (Leviticus 19:18)
- Respect is accorded self and others: "You shall be holy, for I the Lord your God am holy" (Leviticus 19:2). Therefore, be just and moral in actions toward oneself as well as toward others.

Diversity of Beliefs

Not all followers of Judaism interpret their sacred writings the same way.

Orthodox Judaism: Orthodox Jews are conservative and traditional. They believe that the Torah was written by God and transcribed for God by Moses. They therefore are obliged to follow all of its laws.

Conservative Judaism: Conservative Jews are open to minor reforms of the traditional Jewish teachings and practice.

Reform or Liberal Judaism: Reform Jews believe that the Bible was written by people who were inspired by God. They believe that the obligation is upon the individual to study and decide which laws and practices to observe.

Worship and Practices

Worship Services

To honour the commandment "Remember the Sabbath to keep it holy," no labour is done on the Sabbath; for Orthodox Jews, meals must be prepared in advance of sundown. The Sabbath—Shabat—begins at sundown on Friday and ends at sundown on Saturday. The dinner held in the home on Friday evening is a worship service. Candles are lit, a specific blessing called kiddush, is said over the wine, and another called the motzi is said over the braided challah bread. Many Jewish families have two loaves of challah on the Sabbath to remind them that during the 40 years of wandering in the desert, they received a double portion of Manna on Fridays so that they would not have to work to get their food on the Sabbath. Challah is a "rich" bread, made with eggs and white flour. Eating challah on the Sabbath made it a special occasion. On Rosh Hashanah or the Jewish New Year, the challah is not braided, but is baked as a round, sweet loaf, often with raisins. The round shape represents a crown, as the holiday is the "head or the top of the year" (an exact translation of "Rosh Hashanah"). The raisins form part of the sweet cuisine generally served at this holiday as part of the wish for a "sweet year." In fact, the most popular greeting expressed at this holiday is "Shanah Tovah u-Metukah," literally "a good and sweet year." A lengthy grace or benediction is said after meals rather than before to thank God for his blessings and for the gathering of family, friends, and guests. Synagogue services are held on Friday evenings and Saturday mornings.

Tefillah and the Shema are the cornerstones of Jewish worship services. Tefillah means prayer. The prayers that are the cornerstones of the service are the Amidah (which means standing), the Shema, and the Torah reading. The Amidah is a series of benedictions or blessings recited silently, while standing. The

reader, or chazan, then repeats the Amidah when a minyan (ten adult men) is present. The Shema consists of verses from three sections of the Torah: Deuteronomy 6:4–9, 11:13–21, and Numbers 15:37–41, which affirm Jewish belief in God and their obligation to love Him and follow His commandments.

Symbols of Worship in the Home

A mezuzah is a small box that Jews attach to the upper third of the right doorposts, inside and outside their home. It contains a tiny scroll on which the Shema is written. Many Jews touch the mezuzah and kiss their fingers as they go in and out of their home.

A tallit is a prayer shawl. Made of wool or silk, it has fringes on each end and reminds the person wearing it of the presence of God and to obey God (see Numbers 14:38–41). It is customary to bury male Jews in their tallit from which the fringes have been cut or torn.

A kippah (Hebrew) or yarmulke (Yiddish) is a skull cap. Jewish tradition requires men to cover the head as a sign of humility before God, although it is not a specific biblical commandment. Certainly covered heads are the accepted rule in Conservative and Orthodox synagogues. In Reform congregations, it is optional.

Dietary Laws

Kashrut is the name for the set of food laws followed by Jews. These laws are contained in the Torah, which forbids Jews to eat pork, shellfish, or animals that have not been slaughtered according to the methods outlined in the Torah. Meat and dairy foods are to be kept separate. Food that is prepared in accordance with the laws of the Torah is called kosher.

The preparation of food and the consumption of specific foods at certain times are important in Judaism. For example, during the week of Passover, unleavened bread (matzah) is eaten to the exclusion of all other bread and grain products, including oats, rye, etc., because the book of Exodus in the Hebrew Bible records that when the Jews fled Egypt, they had no time to let their bread rise (leavened bread) before baking it.

Some Ceremonies and Rituals Related to the Life Cycle

Birth: Eight days after birth, male babies undergo the rite of circumcision. Circumcision in the Jewish faith symbolizes openness to God and reminds Jews of the covenant between Abraham and God. A mohel (circumciser) performs the rite of removing the foreskin from the penis. This ritual can take place in the home, the hospital, or the synagogue. At that time the boy receives a Hebrew name and is formally welcomed into the Jewish faith. Girls may formally receive their Hebrew names during a synagogue service.

Teenage Years: When Jewish boys turn 13 years of age, one of their rites of passage is to read from the Torah when they celebrate becoming bar mitzvah—sons of the commandments. At 13 years of age, Jewish males are considered responsible for their own Jewish practice and are obliged to follow the laws of Judaism. In Reform and Conservative synagogues, girls at age 12 may celebrate becoming bat mitzvah—daughters of the commandments. Like the boys, part of the ceremony includes reading from the Torah. In some Orthodox synagogues, girls of 12 may celebrate becoming bat havill—daughter of worth, or bat Torah. This ceremony usually takes place on a Sunday afternoon, and the girls read from the Hebrew Bible or prayer book, but they do not read from the Torah portion of the Tanakh.

Marriage: Jewish marriages generally take place under a **chuppah** (bridal canopy) either at the home or in a synagogue. At the conclusion of the ceremony, the bridegroom breaks a glass by stepping on it. This reminds Jews of the destruction of the Temple in 586 B.C.E. and that life has its sorrows along with its joys.

Death: Jews believe in the immortality of the soul, but focus on life in the present world. Orthodox and Conservative Jews require burial in a simple wooden casket, usually within 24 hours of death. Reform Jews sometimes allow cremation. Flowers are not customary. Mourning traditionally has five stages: (1) Between death and the funeral; (2) The first three

days following burial, which are considered the most intense. The immediate family members make a symbolic cut in the shirt or sweater they are wearing. Men do not shave or cut their hair for thirty days. (3) Shiva, a seven-day period, including the three days in (2). "Shiva" means seven, and this period of mourning is sometimes referred to as "sitting shiva." During this period, mourners sit on low stools, indicating their bereaved state, and mirrors in the house are covered, as encouragement to the mourners to reflect upon the meaning of life and death. "Sitting shiva" is usually done for parents, a spouse, a child older than 30 days at the time of death, and brothers or sisters. It is customary to bring food during the shiva so that those mourning will be freed of those concerns. During shiva, regular prayers are held and the kaddish, or the prayer for the dead, is recited. The kaddish is not a sad prayer, but exalts and praises God. It is written in Aramaic, a colloquial form of Hebrew spoken by Jesus and still found in a couple of out-of-the way communities in the Middle East. (4) Shloshim is the 30-day period after the death during which the mourner slowly re-enters society; this includes the seven days of shiva. (5) The fifth stage of mourning is the 12-month period up to the first anniversary of the death. During this period attendance at festivities where music is played is discouraged.

Holy Days and Festivals

Five major and four minor festivals are part of the Jewish year. The major festivals are:

Passover, also known as Pesach: Commemorates the escape (Exodus) of the Jews from slavery in Egypt. The book of Exodus in the Hebrew Bible recounts that, before Pharaoh would let the Hebrew slaves leave Egypt, God visited plagues upon Egypt. During one of the plagues, the Angel of Death took the eldest son of every Egyptian family. Only the Hebrews, who put the blood of a lamb on their doors as directed by their prophet Moses, were spared. Thus, the Angel of Death "passed over" the houses of the Hebrew slaves.

Sukkot: An autumn harvest festival, Sukkot also remembers the escape from Egypt. Jews build and eat in temporary shelters outdoors, either at home or at

their synagogue. The roofs of the shelters are made from materials that were, but are no longer, growing. The inside is decorated with fruits, vegetables, and streamers, usually by the children. Palm, willow, myrtle, and citron are four plants used during this festival.

Shavuot: During this festival, which remembers God giving the Torah to Moses, Jews decorate the synagogue with fruits and flowers. Dairy foods such as cheesecake and cheeze blintzes are customary because milk, like the Torah, is considered the basis of life. Furthermore, the land of Israel is called the "land of milk and honey," and this holiday celebrates this aspect.

Rosh Hashanah: The Jewish New Year, celebrating God's creation of the world and His judgement. It begins the Ten Days of Repentance that end at Yom Kippur. The *shofar*, or ram's horn, is blown at Rosh Hashanah services as a reminder to Jews to "wake up" to repentance. During this time, Jews reflect on their deeds of the past year and, if they feel they need to apologize for something or atone for an action, they will do so.

Yom Kippur: The Jewish Day of Atonement. This is a day of fasting for Jews, beginning at sundown and lasting for approximately 26 hours during which no food or drink is consumed. Fasting usually begins after the age of bar/bat mitzvah, although the sick, pregnant, etc., are required to eat in order not to commit the error of "pikuah nefesh" or putting one's soul (health) in jeopardy. The sound of the shofar ends the day of fasting.

The minor festivals are:

Hanukah (also Chanukkah, Hanukkah): This eight-day festival usually occurs in December. It commemorates the day according to Jews they won back the Temple in Jerusalem. There was only enough oil to keep the Temple menorah burning for one day, but the light burned for eight days, until more oil was found. The Hanukah menorah has nine branches, one for each day plus a helper branch to light the others. Small gifts such as books, chocolate, and money are given to children during this holiday.

Purim: Purim is a day honouring the Jewish heroine Esther, who, according to the book of Esther in the Hebrew Bible, saved the Jews from being killed by a Persian government minister named Haman by interceding with the king. Esther had been raised in Persia by her uncle, Mordecai, and was a member of the king's harem. She became the king's favourite wife, but the king did not know she was Jewish. Haman hated the Jews, especially Mordecai. As advisor to the king, he told the king the Jews made their own laws, and did not follow his. The king told Haman to deal with them as he saw fit. Mordecai asked Esther to intervene. She went before the king without being summoned, which could have resulted in her death. Instead, the king listened to her, and Haman ended up being hanged on the gallows he had prepared for Mordecai.

When the Megillah, or Scroll of Esther, is read, people (especially children) sound noisemakers, musical instruments, and the like to "drown out" the name of Haman. It is customary to dress in a costume and make merry during this holiday, which is particularly oriented toward children. The Megillah is the only book in the Hebrew Bible that does not mention God directly. Mordecai does say that if Esther does not save the Jews, someone will, but God's name is never used.

Tu Bi'Shvat (the fifteenth day of the month of Shvat according to the Jewish Calendar): This is the name for the festival called the New Year of the Trees. It is customary to eat the fruits and nuts of the Land of Israel (e.g., carobs, dates, figs, apricots, almonds). Extensive tree planting takes place on this holiday in Israel.

Tisha Be-Av (the ninth of Av): This is a traditional day of mourning for the destruction of the temples in Jerusalem by Nebuchadnezzar, the Babylonian king, in 586 B.C.E., and by the Romans in 70 C.E., both of which occurred on or around this date. It also commemorates other calamities around this date such as the fall of Bethar, last stronghold of Bar Kochba, in 135 B.C.E.; the decree by the Roman emperor Hadrian forbidding Jews to enter Jerusalem; and the expulsion of the Jews from Spain in 1492. It

is at this time that the massacring of entire communities during the Crusades is remembered. This date has been observed since 70 C.E. (Zechariah 7:5). On the night of the 9th, Jews congregate in synagogues where lights are dimmed, special Kinot or dirges are read and the leader of the congregation recites, "This year is the ——th since the destruction of the Holy

Temple." A period of complete abstention from food and drink begins, and bathing other than the washing of hands and face for hygienic purposes is forbidden. As on Yom Kippur, footwear made of leather is not worn. One sits either on a low stool or on the ground as during the Shivah (mourning) period.

Hinduism

Introduction

Hinduism, the first of four major world religions to come from India, emerged some 5000 years ago. (Buddhism, Jainism, and Sikhism are the other three religions arising out of India.) The word "Hindu" comes from the River Indus, which flows through northern India. In ancient times, the river was called Sindhu, but in the fifth century B.C.E., the Persians who came to India could not pronounce the letter "s" at the beginning of a word, so they called the river the Hindu and the people who lived in the Indus River Valley Hindus. Today Hinduism is the thirdlargest world religion, after Christianity and Islam, with more than 750 million adherents. The majority of Hindus live in Southeast Asia, East and South Africa, and the East Indies, but large groups also live in England, the United States, and Canada. According to the 2001 Canadian Census, about 300 000 Hindus live in Canada; 405 live in Newfoundland and Labrador. The figure for Canada represents an 89.3 percent increase over the 1991 Census. Hinduism is the dominant religion in the nations of India, Nepal, and Bali.

Known as the Sanatana Dharma, or eternal religion, Hinduism can be difficult for westerners to understand for a number of reasons. It was not founded by, or based upon, the teachings of a specific individual, and it does not have one major sacred book or central major religious doctrine. "Truth is one, paths are many," is a phrase that illustrates the tolerance that Hinduism exhibits. Hinduism is strongly inclusive, meaning that it includes many religious beliefs and practices. Hinduism considers all sincere approaches to God to be valid; there is no

one path, and, indeed, there may be as many paths as there are individuals in the world.

In 1995, India's Supreme Court answered the question of "who is a Hindu?" with these words:

Acceptance of the Vedas with reverence; recognition of the fact that the means or ways to salvation are diverse; and the realization of the truth that the number of gods to be worshipped is large, that indeed is the distinguishing feature of the Hindu religion.

Sacred Writings

Hinduism has produced a large body of sacred literature. The sacred writings of Hinduism, among the world's oldest surviving writings, can be divided into two main classes: the **Shruti**—what has been heard (from the gods), and **Smriti**—what is remembered, or tradition.

The Shruti

Among the Shruti, or revealed sacred scriptures, are the Vedas, Upanishads, and Brahmanas.

The Vedas are the primary texts of Hinduism. According to Hindu belief, the Vedas were revealed by God to people who then wrote them down. Therefore, no syllable may be changed. There are four Vedas, or books of knowledge. Written from about 1500 B.C.E. to about 600 B.C.E., they contain hymns, instructions for domestic and public rituals, and a collection of spells and charms to control the weather, bring good luck, and defeat one's enemies.

The Upanishads were written from the eighth century B.C.E. to the fifth century B.C.E., and are philosophical meditations on the meaning of life and the universe.

The Brahmanas describe priestly rituals and the myths behind the rituals. Although the Vedas are the primary texts of Hinduism, the majority of Hindus are more familiar with the Bhagavad-Gita, one of the Smriti writings.

The Smriti

The Smriti contain the practical teachings of Hinduism. They are preserved in oral tradition, as well as being written down. The two great Sanskrit literary epics, the Mahabharata and the Ramayana, are part of the Smriti, as are the Puranas, which are stories of the gods and creation, Dharmashastras and Dharmasutras, which are the textbooks on sacred law.

The Bhagavad-Gita—sometimes simply called the Gita—means "Divine Song" or "Song of the Lord." Found in the Mahabharata, one of Hinduism's most famous literary epics, it is a much beloved scripture read daily by millions around the world. The Gita tells of a conversation between the young warrior, Arjuna, and his charioteer, who is, unbeknown to Arjuna, the god Krishna. Arjuna is about to wage battle against his family and he is in despair. As translator Jack Hawley describes it, "In the Gita, the Divine comes to His friend man in the middle of a vicious war and carefully expounds the laws and principles that govern human life."

Central Beliefs and Teachings

Despite the fact that Hindus worship many gods and goddesses, Hinduism is a monotheistic religion. In Hinduism, there is one Supreme Being, Eternal Spirit, Supreme World Spirit or Soul, or God, called Brahman. Brahman is everywhere—within all people, all living creatures, and all plants. Some Hindus use the term "Universal Soul" when referring to Brahman. However, the Hindu belief is that Brahman cannot be described in just one image or in human words, so there are many gods and goddesses to represent the many aspects of Brahman's character. Vishnu, the preserver of life, Shiva, the destroyer of evil, and Brahma, the creator of life, are the three most important aspects and are the aspects of Brahman most often worshipped.

Additional Aspects of Brahman		
Satyanrayana	Protection	
Lakshmi	Nourishment, prosperity, beauty	
Saraswati	Creativity, knowledge, learning	
Durga/Parvati/ Amba/Kali	Mother, protector of followers	
Rama	Ideal man—seventh incarnation of Vishnu	
Krishna	Love—eighth incarnation of Vishnu	
Karttikeya	Perfection	
Ganesha	Wisdom, strength, remover of obstacles	
Hanuman	Courage, intelligence	

According to Hindu belief, all people have eternal souls—known as the atman—that are born, die, and are reborn into different bodies here on earth. The spiritual aim of Hinduism is to break free of this endless cycle—called samsara—of birth, death, and rebirth (reincarnation), and instead to be absorbed into Brahman, or the Universal Soul—a process called moksha, or liberation.

Purity

Gauri

Dharma is the backbone of Hindu spiritual life and society. In Hinduism, dharma means "that which sustains or supports," and encompasses all actions, including thoughts, feelings, and verbal expression. Dharma includes the sacred laws or codes of conduct that outline desirable norms of behaviour. The dharma also includes such virtues as honesty, justice, charity, self-control, mercy, chastity, selflessness, and service to others. In Hinduism, right action means worshipping the Brahman and carrying out the duties expected of them, according to the laws of dharma.

Karma is a concept of cause and effect; the Hindu belief is that the future will always depend on past and present actions. Karma is impartial. Individuals forge their karma with thoughts, words, and deeds, and the results of those may become apparent in their current incarnation or during subsequent reincarnations. If they do good deeds and live according to dharma, they will be reborn as one with good tendencies and will be closer to achieving liberation from the cycle of birth, death, and rebirth.

Values Promoted

- All life is spiritual.
- Begin and end each day with prayer.
- Practise honesty and justice.
- Practise self-sacrifice and restraint.
- Practise compassion and giving to or serving others.
- Vegetarianism is encouraged, because the killing of living creatures is not favoured.
- The Golden Rule is honoured: "This is the sum of duty: Do not do to others what would cause pain if done to you." (Mahabharata, c. 150 B.C.E.)
- Respect for self and others:
 - Give to others without expecting anything back.
 - Don't try to detect the faults of others.
 - "Fix" oneself before trying to "fix" others.
 - Repay evil with good.
 - Do no harm to any living thing (ahimsa).
 - Give reverence to elders and teachers.

Diversity of Beliefs

In Hinduism, any sincere path to the Divine is viewed as acceptable. Generally, these paths fall into four main categories:

- 1. Bhakti Yoga, the path of devotion
- 2. Karma Yoga, the path of selfless service
- 3. Jnana Yoga, the path of inquiring reflection
- 4. Raja Yoga, the royal path of meditation

These subtraditions reflect differences based on ideas and worship of the central name for God as Vishnu, Shiva, or Brahma.

Stages of Life

Hindus believe that there are four stages of life, known as ashramas. They are:

- Brahmacharya (a student)
- Grihasta (a householder)
- Vanaprasta (a hermit). At this stage, individuals

have raised their families and fulfilled their obligations to society. They now focus on selfdiscipline, study, and meditation. Sometimes they do this within a quiet part of the family home; other times they move away. Often couples will move into the forest together to do this, remaining available for consultation with family members.

 Sanyasi (a person of renunciation). At this stage, an individual breaks all ties and renounces all attachments to worldly things. He or she wanders alone, serving as a model of spiritual perfection. Most people do not reach this stage.

Hindus also believe that life has four goals (purusharthas). These are:

- Dharma, or religious merit
- Artha, or earning wealth, including money, possessions, knowledge, good character
- Kama, or enjoying the wealth acquired
- Moksha, or liberation, after discharging all obligation to society

Worship and Practices

Hinduism teaches that Hindus should begin and end their day with acts of worship. Most daily worship—the puja ceremony—takes place at home. During puja, Hindus express their devotion to Brahman. They receive the grace of the Brahman into their homes and hearts. Many Hindus set aside a special place within the home to serve as a shrine. The shrine may contain a small statue of a god or pictures of a god or goddess or of several deities. It does not need to be a separate room, or even a very large space. During the puja, Hindus will make an offering of fruit, incense, or flowers to the deity. Although people may worship alone, often the whole family will worship together. At the end of the puja, worshippers may turn around three times to show that they remember that God is all around them.

A Hindu temple is called a mandir. Each mandir is dedicated to a particular deity. The mandir houses a statue of the deity in the innermost, holiest part of the temple. There are no set worship times; Hindus may visit whenever they like. Some people go every

day, while others may go only on feast days. Women cover their heads before entering a temple as a sign of respect, and Hindus always take off their shoes upon entry. Hindus believe that the ground (Mother Earth) is holy, and so when offering prayers, they remove their shoes. Some Hindus refrain from wearing shoes of leather, since leather is obtained from killing animals. They wear wooden clogs.

In the puja ceremony at the mandir, as at home, Hindus make an offering of fruit, incense, or flowers to the deity. The priest presents the gifts to the deity to be blessed, and then returns them to the worshippers. A red mark called a tilaka will then be placed on the foreheads of the worshippers.

The Bindi, or "Dot" on the forehead: It used to be that both men and women wore this dot— women's as a circle, men's in a more elongated form—as a sign of piety and to indicate that they were Hindus. The placement of the dot coincides with what is considered the spiritual "third eye," which is focused inward on God. Married women would wear a red dot; unmarried or widowed, a black dot. Today the dot is seen less frequently, and when women wear it, they will often match the colour to the sari they are wearing.

Some Ceremonies and Rituals Related to the Life Cycle

Hindus love to mark occasions, from the birthdays of specific gods and goddesses to harvest time and family events. Celebrations of life are referred to as *samskaras*. Following are four primary samskaras.

Birth: A naming ceremony is held ten days after a baby is born. A priest will draw up the child's horoscope and use it later in life, to set a favourable wedding date for the child.

Teenage Years: The sacred thread ceremony, upanayana, is held exclusively for boys of the top three castes (see page 35) when the boy is between 8 and 12 years old. A long loop of cotton is hung over the boy's left shoulder and under his right arm by the teacher who will instruct him in the Vedas. He promises to read the scriptures and to do his duty as a Hindu, and he will wear the thread for the rest of his life. Once

they have undergone this initiation rite, Hindus are referred to as "twice-born."

Marriage (vivaha): A Hindu wedding may last several hours or even days. Couples wear bright-coloured clothing and exchange garlands in order to welcome each other into each other's lives. The most important part of the ceremony is the bride and groom's walk around the sacred fire in a clockwise direction. The sacred fire symbolizes the presence of God. Usually the couple walk around the fire four to seven times. Circling the fire marks the point at which the couple become husband and wife.

Death: After death, family members wash and clothe the dead person. Relatives and friends form a procession to take the body to the cremation grounds, led by the eldest son of the deceased. The body is placed on pyre and the son sets it on fire, saying a prayer to speed the soul on its way to the place of the ancestors. After the cremation, the mourners depart without looking back and take a purifying bath before entering their homes. Three days later, the eldest son will gather the bones and take them to the River Ganges or another body of water symbolic of the Ganges. Ritual offerings of rice cakes and water are made while reciting sacred verses. Rituals continue for 12 days as a symbolic year. In Canada, Hindu funeral ceremonies include walking around the body with a lighted torch, and take place at funeral homes or crematoria.

The Caste System in India

Although the Hindu caste system was abolished by law in India in 1949, it still remains a powerful influence in the country, especially in rural areas. Caste still tends to influence many decisions Hindus in India make. For example, even today in India, the occupations Hindus choose to follow, their choice of marriage partner, what foods they may eat or which ones must be avoided may depend on the person's caste.

It is believed that castes were formed about 1500 B.C.E. and were based on people's natural qualities and functions. They were not originally the rigid social categories they became. The four primary castes were:

- 1. Brahmins, or Brahmans: the priests, professionals; it was their duty to study and teach the Vedas and to preside over important rituals and sacrifices.
- 2. Kshatriyas: the rulers, administrators, soldiers; their duty was protection of the people and just administration of a government.
- Vaishyas: the peasant-farmers, merchants; their duty was to provide for the economic needs of the community.
- 4. Shudras: the artisans; their duty was to serve the upper three castes.

A fifth category was added about 1000 B.C.E., probably by the conquering peoples who required those they conquered to carry out the more unpleasant jobs within society, such as tanning leather and removing dead animals from their villages. People who did these jobs were "unclean" and lived in a separate area from the rest of the village. Eventually they became known as "untouchables." Today many people in this caste still refer to themselves as dalit, meaning depressed, not so much in the emotional as in the political sense.

Holy Days and Festivals

Diwali (also spelled Divali), Holi, and Dassehra are the main festivals of the year.

Diwali is a festival of lights celebrated in October or November. The central ritual involves lighting many rows of lamps, both inside and outside the home. Lights symbolize prosperity, and a temporary altar containing symbols of wealth such as coins, ornaments, and shells is set up inside the home. Lakshmi, the goddess of prosperity, is invited. People perform the puja ceremony. Diwali is a time of housecleaning and refurbishing, and a general renewal of life. For business people, it signifies the beginning of the new business year.

Holi is the festival to welcome spring, and is the most popular festival in northern India. It is celebrated on the full moon at the beginning of spring (February–March). It commemorates the story of Prahlada, who worshipped Vishnu in spite of his father's wishes

that Prahlada should worship only him, the king, and no other. His wicked aunt, Holika, who was the king's sister, tried to destroy Prahlada in the fire at the request of his father. Holika had received a boon from God that she would not be destroyed by fire. Thinking she was immune to the flames, she held the boy in her lap in the midst of the burning fire. Prahlada was saved by his God Narayana (Vishnu), but Holika was destroyed. The boons received from God can only be used for doing good. Because Holika had sought to destroy a devotee of Vishnu using her boon, her boon did not work.

On the eve of Holi, a large bonfire is lit. The Holi bonfire is considered sacred. Those present walk around it once and streak their foreheads with ashes, to bring them luck during the coming year. In this festival, distinctions between castes are put aside, and each member of the community finds something to feed to the Holi fire. Hymns are sung and everyone joins in dancing around the fire. During this festival people play practical jokes on one another, including spraying one another with coloured powder and red-coloured water. In the evening, after a special parade and fireworks, people exchange sweets and offer one another good wishes.

Dassehra celebrates Rama's victory over Ravana, a demon king. This is another story from the Ramayana. (The Ramayana is a very popular and famous book, which contains many stories about the Hindu god Rama. Most households have a copy.) In some parts of India, it celebrates the goddess Durga's victory over a demon in the shape of a buffalo. This celebration is called Durga Puja. Both the Holi and Dassehra festivals celebrate the triumph of good over evil.

Pilgrimage

The experience of pilgrimage is very important to Hindus in India. Although going on pilgrimages is not as important to Canadian Hindus, most Hindus visit holy temples and places of pilgrimage when they visit India. India has many holy places, and Hindus find it spiritually rewarding to visit them. Among the more famous places Hindus visit on pilgrimage are

- the Kumbha Mela Festival, held every three years at four different cities. The largest occurs at Allahabad in the Ganges Plain of Northern India every 12 years.
- Mt. Kailasa in the Himalayas, known as a Dhamas (abode of a god); considered to be the home of Shiva and Parvati, his consort. Shiva
- and Parvati are the parents of Ganesha, one of the favourite gods in the Hindu pantheon.
- Puri in the Bay of Bengal, also a Dhamas, considered to be the home of Krishna in his incarnation as Jagannath (Lord of the World).
- Mathura in Northern India, the birthplace of Krishna

Buddhism

Introduction

Buddhism, the second major religion to originate in India, after Hinduism, arose out of the teachings of Siddhartha Gautama, born a Hindu of the warrior caste, about 563 B.C.E. Today, it is estimated that there are between 150 million and 300 million Buddhists worldwide, making it the fourth largest religion. The number of adherents is difficult to calculate with certainty. One reason is the difficulty in estimating the number of adherents in Communist countries such as China. According to the 2001 Canadian Census, just over 300 000 Buddhists live in Canada; 185 live in Newfoundland and Labrador. The figure for Canada represents an 83.8 percent increase over the 1991 Census.

Siddhartha Gautama

In accordance with Hindu custom, Siddhartha's father, King Shuddodana, had a horoscope prepared for his infant son. According to the horoscope, Siddhartha would become either a great king, even an emperor, or he would become a great sage and saviour of humanity. King Shuddodana wanted Siddhartha to become a great king. He therefore shielded him from ordinary life. He was allowed to see only beauty and healthy people.

One day, however, Siddhartha left the grounds of his father's palace. What he saw changed his life. According to Buddhist belief, he encountered an old man who was stiff and unsteady on his old legs and a man who was ill and in great pain. Later he saw the body of a dead man being followed in a funeral procession by his weeping family. Siddhartha had never encountered such misery and sorrow. He also saw a

Hindu holy man who looked so calm and peaceful that it made Siddhartha thoughtful. When he was 29, he left the palace, his wife, and his son to seek the meaning of suffering.

For six years he practised with ascetics, denying his body nourishment and engaging in arduous spiritual practices. This lifestyle was the exact opposite of the luxurious life he had led at the palace. Eventually, he thought there must be a middle way between clinging to extremes of luxury (hedonism) and rejecting all forms of support and comfort (asceticism). According to Buddhist belief, in the town of Bodh Gaya, Siddhartha sat under a Bodhi tree and vowed to stay there until he had found the answer to the problem of suffering. Eventually, after intense meditation, and after testing and temptation by Mara (Sanskrit for "illusion"), Siddhartha finally understood the answer to the question of suffering, and became the Buddha, which means, "one who is awake." He "saw his experience and all things as they are, beyond personal attachment or rejection." He was 35 years old. According to one legend, he began to teach when he was asked to by other spiritual seekers. According to another legend, Brahma (see Hinduism, Central Beliefs and Teachings, page 32) convinced the Buddha to teach. For 45 years, the Buddha travelled around Southeast Asia; he taught until his death in 483 B.C.E. The Buddha taught people of all social classes (castes), insisting that a person's spiritual worth is not a matter of birth. Among his many disciples were his father, wife, and son. Before he died, he established an order of monks and an order of nuns.

Development of Buddhism

The Buddha did not leave a written record of his teachings, although the oral traditions of ancient India were very strong and scholars agree that the Buddhist teaching has been well preserved in many cultures. Over time, and across many countries, his followers interpreted his teachings in a variety of ways. According to the traditions of Central Asia (from Northern India to Mongolia), the Buddha "turned the Wheel of Dharma (Truth)" three times, and each time he presented the truth, he took into account the varying needs and abilities of the recipients. The first turning was for ordinary adherents seeking an end to their own suffering. The second turning was for those who understood the origin of their suffering and the path to liberation. The third turning was for those who were firmly committed to working for the benefit of others.

In earliest recorded teachings, the first turning of the Wheel of Dharma is known as Theravada Buddhism, sometimes called "the way of the elders." People generally believe that members of the sangha—the community of Buddhist believers, first established by the Buddha—are closest to achieving liberation from suffering, or Nirvana. Nevertheless, Theravaden Buddhists believe that members of the lay community can come closer to Nirvana through leading a good life and achieving a better rebirth. Theravadan Buddhists live mainly in Sri Lanka, Thailand, Myanmar, Cambodia, Laos, Vietnam, and other parts of Southeast Asia, as well as in the West

In the second and third turning of the wheel, called the Mahayana tradition, sometimes called the "great way," people believe that all Buddhists can attain full spiritual enlightenment. Mahayana Buddhists believe that self-liberation is not complete enlightenment. They recognize the interdependence of all living beings and set aside their own personal liberation in order to help ordinary men and women on the spiritual path. By devoting themselves with complete compassion to working for all sentient beings, they gradually achieve complete enlightenment. Mahayana Buddhism is found in Tibet, China, Korea, Japan, and in the West. Mahayana Buddhism

contains many other traditions within it, including Vajrayana (Tibetan Buddhism), Zen, and Pure Land Buddhism.

The second turning of the wheel of Dharma is the truth of emptiness. The apparently substantial things that we perceive and think about are all dependent upon each other, and therefore empty of any reality in and of themselves. In other words, nothing exists by itself; everything is in relation. As the truth of interdependence and emptiness arises, natural compassion and our connection with all sentient beings also arises.

The third turning of the wheel of Dharma explains that while all of apparent reality is empty of anything substantial, that does not mean it is utterly nonexistent (thus arguing against any misunderstanding that the second turning is nihilistic). While all apparent reality is empty, it is also an expression of Buddha Nature, or the luminosity of mind itself. Yet Buddha Nature is no "thing": it is beyond concepts and only recognized by those who are beyond personal attachments and rejection. The term "Buddha Nature" is only a "finger pointing at the moon." We may stare at the finger and miss what it is pointing at

Sacred Writings

The earliest Buddhist scriptures are from the Theravadin tradition, and were not written until about 400 years after the Buddha's death. These were written in the Pali language, and are known as the Three Baskets—Tipitaka in Pali, or Tripitaka in Sanskrit because they are in three parts. The first part is the Vinaya Pitaka, or the regulations governing life in the monasteries. The second part is known as the Sutta Pitaka, which contains discussions and discourses attributed to the Buddha, and the third part is the Abhidamma Pitaka, which includes discussions and classifications relating to philosophy, psychology, and doctrine. The Dhammapada, one of the best known of the Buddhist scriptures, is part of the Sutta Pitaka. It contains a summary of the Buddha's teachings about mental disciplines and moral issues.

Mahayana Buddhist scriptures are written in the Sanskrit language. There are many Mahayana texts,

but the most famous are the Heart Sutra, the Lotus Sutra, and the Diamond Sutra. Sutras (or Suttas in Pali) are regarded as the actual teachings of the Buddha. However, all Buddhist texts are regarded as sacred. Tibetan Buddhism, which is often called Vajrayana Buddhism, combined all three turnings by adding voluminous commentaries on all the Sutras. The most widely known Tibetan Buddhist text in the West is the The Tibetan Book of the Dead. This is a book of instruction for the dying and their spiritual guides.

Central Beliefs and Teachings

Buddhist beliefs are a guide for how Buddhists are to live their lives. Practising Buddhists are to live and worship based on their knowledge of the Three Jewels, the Four Noble Truths, and the Noble Eightfold Path.

The Three Jewels

These are the Buddha, the Dharma, and the Sangha. The Buddha is an example of one who became enlightened (or completely awake), the Dharma is the teaching leading to enlightenment, and the Sangha is the community of those practicing the Dharma. These three jewels form a framework for belief and practice, which is why they are precious and called "jewels." They are also called the "three refuges." Down to the present day, Buddhists express their identity as part of the Buddhist community by saying "I take refuge in the Buddha, I take refuge in the Dharma, I take refuge in the Sangha." When people take refuge in the three jewels, they are saying that they depend on the three jewels for support on their spiritual journey. At the same time the Buddha taught his followers that each of them had to test the teaching against his or her own contemplative experience:

O monks, just as a goldsmith tests his gold
By melting, cutting, and rubbing,
Sages accept my teaching after full examination
And not just out of devotion [to me].
Source: B. Alan Wallace,
Tibetan Buddhism from the Ground Up, p. 28

The Four Noble Truths

According to Buddhist tradition, the truths that the Buddha came to understand as he achieved enlight-enment are summarized as the Four Noble Truths.

- 1. Human life is full of suffering (dukka).
- The cause of suffering is craving for and personal attachment to material goods, opinions, beliefs, and desires.
- 3. The cessation of suffering can be achieved.
- 4. The path to liberation and peace is to let go of attachment through the Noble Eightfold Path.

The Noble Eightfold Path

The Noble Eightfold Path is built on the teachings of the Four Noble Truths. This path is also known as the middle way between asceticism and hedonism. Buddhists believe that by following these teachings they can achieve a state of peace, happiness, and universal compassion. The Eightfold Path is not a consecutive path; all parts of the path are interconnected. People should start where they are; wherever one is on the path is valid. The term "right" was not used by the Buddha to indicate a religious or moral duty. Rather, the word "right" meant "skillful." No one is commanded to follow these steps because the Buddha taught them. Rather, one is encouraged to try them for oneself to see if they do indeed lead to liberation from suffering, awakening, or Nirvana.

- right understanding, right viewpoint, or right thinking: To look at life from the right point of view, to understand for oneself the Buddha's teachings about life and the purpose of life
- right thought or intention: To understand the real value of things. To not cause harm to others
- right speech, based on right thought: Not to lie or boast or encourage malice or hatred, but to be kind and helpful in what you say
- right action or behaviour: To behave well and not, for example, to steal, kill, or lie
- right work or living: To follow a way of earning a living that does not harm others

- right effort: To attend to all experience with diligence and gentlenes
- right mindfulness: To remain focused on the present moment and recognize things as they are, beyond personal attachments and rejection
- right contemplation: To learn how to remain open to experience at all times and cultivate insight into the dependent factors that cause suffering

Values Promoted

The chief values are

- not causing harm to others
- maintaining an "awake" mind free from passion, aggression, and prejudice
- cultivating compassion for all sentient beings

Traditionally, Buddhists of all paths follow the Five Precepts, which are

- I undertake to observe the rule to abstain from taking life
- to abstain from taking what is not given
- to abstain from sensuous misconduct
- to abstain from false speech
- to abstain from intoxicants as tending to cloud the mind

In addition, monks and nuns refrain from

- eating after the midday meal
- dancing, music, and singing, except in a spiritual context
- garlands, perfumes, and personal adornments
- using high and luxurious seats (and beds)
- · accepting gold and silver

All Buddhists revere compassion toward all beings, and clear thought.

Diversity of Beliefs

Diversity of belief tends to be a matter of emphasis on specific teachings, rather than contradictions between beliefs. For example, Theravada Buddhists emphasize liberation from personal suffering. Mahayana Buddhists add a broader emphasis through the role of the bodhisattva (enlightened beings) vow—the

commitment to work for the benefit of all sentient beings. The distinction between different Buddhist schools is less a denial of others and more an emphasis suited to particular groups of people.

Worship and Practices

Buddhists do not worship the Buddha as a god. Rather, they regard the Buddha as an example of an ordinary person who completely achieved enlightenment. Buddhists meditate on the Buddha and his teachings as a way of experiencing what the Buddha experienced. Meditation is a central practice of Buddhism. It helps calm the mind, allowing the meditator to recognize the unconditional nature of mind itself. Rather than suppressing distracting thoughts, the meditator works gently to allow more and more space. Eventually meditation helps the practitioner gain the strength to see his or her experience clearly, without prejudice or aggression.

In many cultures, Buddhists bow to the image of the Buddha, acknowledging that the spiritual path has been travelled before and aspiring to do so themselves. They may chant from scripture, and they may offer incense and bow again. Most Buddhists have a small shrine in their home where they practise meditation, offer fresh flowers or food offerings, light a candle, bow, or recite prayers. The shrine usually contains a central figure of the Buddha. Temples and meditation centres provide a gathering place to practise together and study the dharma as a community.

A stupa is a particular type of Buddhist shrine. Stupas were originally holy burial mounds. They were raised to honour kings and religious teachers in ancient times. The Buddha originally had 10 stupas created to contain his cremated remains, but they no longer exist. Stupas are rich in symbolism and are the focal point of Buddhist worship in public areas. A pagoda is a Japanese or Chinese style of stupa. When Buddhists arrive at a stupa, they walk around it clockwise three times, to remember the Three Jewels of Buddhism. Prayer flags decorate the stupa and may symbolize loving-kindness or other aspirations.

In the West, most Buddhists do not become monks or nuns although they may do intensive retreats together or alone in order to strengthen their practice. Traditionally, when Buddhists do choose to become monks or nuns, they shave their heads and put on simple robes. The colour of monks' and nuns' robes varies depending upon the type of Buddhism practised, their location, and the kind of dye available in that location. For example, Theravada nuns of Sri Lanka wear orange robes, while in Thailand, Theravada nuns wear white robes. Black robes are usually worn by Japanese monks and nuns. In India, Buddhists wear yellow robes; they consider yellow the colour of renunciation. Tibetan robes are usually maroon.

Some Ceremonies and Rituals Related to the Life Cycle

Generally speaking, Buddhism does not have universal ceremonies and rituals; they vary depending upon the culture. The ceremonies and rituals described below occur most frequently in Southwest Asia.

Birth: Buddhists have certain local traditions for the birth of children, and although Buddhists believe that a monk may bring blessing to the family by his presence, there is little religious ceremony. The same is true of weddings; although a Buddhist monk officiates, there is little ritual or ceremony.

Teenage Years: Theravada Buddhists have a ceremony in which a son becomes a novice monk, or a daughter becomes a novice nun. There is great celebration and festivity; family members may gather from far away. The children are dressed up as princes and princesses. Once the festivities are over, the children change into monk's or nun's robes, the monks and nuns assemble, shave the boy or girl's head, and he or she takes the vows of monastic life. The night is spent in the monastery, and the next day, the novice monk or nun goes out begging. The relationship between monks, nuns, and lay people is very respectful. Theravada Buddhists believe that monks and nuns are working on their behalf, and that when they put food or alms in the begging bowl, they are accumulating spiritual merit. The monks and nuns go out with their begging bowls only once a day, in order not to burden the community. They do not ask for food, and they accept anything that is offered

to them, even meat, provided it has not been killed specifically for the purpose of feeding the monks. The lay people will sometimes wait for them, and will thank them for the opportunity to put food or money in their bowl. When children become novice monks and nuns, even their parents bow to them to honour their higher spiritual status. The child may return to normal life several days, weeks, or years later, but he or she is now spiritually an adult and may enter the monastery or convent in the future if he or she so desires.

Marriage: Formal ceremonies for marriage vary depending on local customs. In one Theravadin tradition from southeast Asia, the officiating teacher ties a thread between the couple and himself to symbolize that the commitment of the two is with the Dharma as much as each other. In Tibetan, as in westernized versions of Buddhist weddings, the couple offers food, water, flowers, music, incense, and candles to signify commitment to generosity, discipline, patience, energy, meditation, and wisdom. The significance of marriage is commitment to work for the benefit of others rather than just oneself.

Death: Buddhists believe a person's rebirth is determined by the sum of his or actions in this life and the state of his or her mind at the time of death. Buddhist rituals related to death and dying therefore focus on helping the dying person attain a calm and clear state of mind. Although rites vary, all Buddhists recognize death as a critical passage that affects everyone, the living as well as the dead. After the death, the body is washed and the head shaved. After the body has lost stiffness (rigor mortis), consciousness has left the body and the body is generally cremated. In some cultures it may be a final act of generosity and interdependence to allow one's body to be offered as food for birds or wild animals. The modern practice of donating healthy organs for medical transplants is highly regarded by Buddhists.

Holy Days and Festivals

Annual feasts and holy days in Buddhism commemorate events in the life of Buddha or of bodhisattvas (people who have achieved enlightenment). Buddhists celebrate and sometimes recreate these

events. The dates usually vary, because most are based on a lunar calendar. The most important festivals are the New Year's festival (which usually comes in April), the Buddha's birthday, the beginning of the Rainy Season Retreat, the presentation of robes to the monks, and the Ulambana festival celebrated in China and Japan, the purpose of which is to speed the liberation of ancestors who have died, and to honour those who are still alive.

The Birthday of the Buddha: This festival occurs on

the last full moon in May in Southeast Asia and on April 8 everywhere else in the world. The key ritual in the Theravada tradition is washing the Buddha image. This ceremony is based on the tradition that the gods rained down scented water on the Buddha and his mother after he was born. There is a parade of Buddha images, along with people cheering, shouting, setting off firecrackers, and the like. Children dress up in their finest clothes, each of them a "little Buddha."

Christianity

Introduction

Christianity is the most widespread of the major religions in terms of distribution around the globe. It has approximately 1.9 billion adherents worldwide. According to the 2001 Census, nearly 80 percent of the Canadian population who indicate a religious affiliation are Christian. Because it shares some elements of its sacred writings with Judaism and Islam, followers of Christianity are members of a group sometimes referred to as "people of the Book."

Christianity is based on the teachings of Jesus the Christ, who was born in Bethlehem. Sixth-century scholars used his birth to begin the series of dating currently referred to as the Common Era (C.E.) and what was formerly known as A.D. (Latin for anno Domini, or "in the year of our Lord"). It is now believed that the scholars miscalculated by about four to eight years, which places Jesus' birth somewhere between 4 B.C.E. and 8 B.C.E. The title "Christ" was given to Jesus by his disciples. It comes from the Greek Christos, which is a translation of a Hebrew word meaning "Messiah." Jesus' followers believed that he was the realization of the prophecy in the Hebrew Bible that a Messiah would come to liberate the people of Israel from Roman domination.

Jesus the Christ

What is known of Jesus' life and ministry is contained in the four New Testament gospels (writings) of Matthew, Mark, Luke, and John. All of these gospels were written after Jesus' death. According to these accounts, Jesus was born in Bethlehem,

where his parents, Mary and Joseph, had travelled as required by the Romans who were taking a census. He was raised in Nazareth, where he studied Jewish scripture and likely trained as a carpenter. At about 30 years of age, Jesus was baptized in the River Jordan by his cousin John (the Baptist), and for the next three years, he travelled around present-day Israel and Palestine teaching and healing. He was very popular, and the religious leaders of the day felt threatened by his popularity, while the Roman rulers worried about the possibility that his teachings might incite rebellion against their authority.

Jesus went to Jerusalem to celebrate Passover (see Judaism, Holy Days and Festivals, page 30), where he was greeted enthusiastically by crowds placing palm branches before him to honour him. He celebrated the Passover meal with his disciples, and then went to the Garden of Gethsemane to pray, where he was arrested and charged with blasphemy. He was found guilty and crucified. On the third day of his death, his tomb was found empty, and during the next 40 days, a number of his disciples claimed to have seen him and to have received instruction from him. Forty days after his resurrection, according to scripture, his disciples saw him ascend into heaven, an event Christians celebrate as the Ascension.

Sacred Writings

The Christian Bible is made up of 66 books. It has two main parts: the Old Testament, which includes many of the books of the Hebrew Bible, and the New Testament, which contains the four gospels, the Acts of the Apostles (disciples of Jesus), and letters written by several authors, including Paul, one of the first leaders of the Christian Church.

Central Beliefs and Teachings

- There is one God, creator of the universe and all that is in it.
- God consists of three persons in one (Trinity):
 God the Father, God the Son, and God the Holy
 Spirit (sometimes called the Holy Ghost).
- God sent His son, Jesus, to show people how they should live. Jesus is the word of God in human form.
- Jesus took upon himself the punishment that all people deserve because of their sinful character, thoughts, and actions. He was crucified, buried, and resurrected so that people would receive forgiveness of sins and eternal life with God.
- God is all-knowing, all-powerful, omnipresent, and eternal.
- God is the source of the revelations on which the Christian faith, ways of worship, and lifestyles are based.
- God answers prayer.

Values Promoted

Jesus emphasized a personal relationship with God, and Christians around the world still use the prayer recorded in Matthew 6:9–13:

Our Father in heaven, hallowed be your name. Your kingdom come. Your will be done on earth as it is in heaven. Give us this day our daily bread. And forgive us our debts, as we also have forgiven our debtors. And do not bring us to the time of trial, but rescue us from the evil one.

Christians develop their relationship with God through prayer, Bible reading, and attending church. They follow God because they love God.

Matthew 22:37–38 records one of Jesus' key teachings, which practising Christians of all denominations try to live up to.

"You shall love the Lord your God with all your heart, and with all your soul, and with all your

strength." This is the greatest and first commandment. And a second is like unto it: "You shall love your neighbor as yourself." On these two commandments hang all the law and the prophets.

Christians try to live as Jesus lived. They strive

- to develop a good character and a good attitude
- to foster a genuine love for their neighbours
- to refrain from repaying evil with evil, to turn the other cheek, and to love their enemies
- to put others before themselves; to pray for and serve others
- to follow the Ten Commandments
- to be kind
- to encourage others
- to take care of one another

Diversity of Beliefs

Christianity encompasses many subtraditions. Although a belief in Jesus unites all Christians, interpretations, rituals, emphases, and ceremonies vary widely. For example, the World Council of Churches records membership from more than 300 Christian denominations. The larger traditions include Roman Catholic, Eastern Orthodox, and Protestant Churches.

Disunity in the Christian Church began in its earliest years. Two of the best-known apostles—Peter and Paul—argued at an important meeting held in Jerusalem. Their argument is referred to throughout the book of Acts in the New Testament. Simply put, one of the questions that divided them was whether a believer had to be a Jew first, as Jesus was, in order to become a Christian. If so, some of the implications would be that non-Jewish males had to be circumcised, and all would have to follow kosher.

Throughout the first centuries of its life, the Christian Church continued to hold councils to work out common core Christian beliefs. At these councils, Church leaders discussed such divisive questions as the nature of Jesus (fully God and fully human?), whether the Jews remained the chosen people of God, whether Christians' baptism remained

valid if the person who baptized them later gave up the Christian faith while being tortured, and whether the bread and wine at Communion were actually, or symbolically, the body and blood of Jesus.

Disagreements over the answers to these types of questions eventually led to schism. In 1054, the Church split into two, with one group—the Western Church—recognizing the authority or leadership of the Bishop (Pope) of Rome (Roman Catholic) and the other—the Eastern Church—supporting equality among the Bishops of the East (Eastern Orthodox) but recognizing the Bishop of Constantinople as "first among equals." Churches within the Eastern Orthodox tradition (Russian, Romanian, Armenian, Greek, Ukrainian, Serbian, and other smaller groups) are led by Patriarchs.

In 1517, Martin Luther, a Roman Catholic priest, began to make public his questions and complaints

about Church beliefs and practices of Church officials. His actions finally led to a major split in the Western Church, with the separation of Protestant and Roman Catholic Churches. In the centuries since the 1500s, the Protestant Church has continued to subdivide, sometimes over important questions of Church doctrine, other times because of personal conflicts among Church leaders. Officially, the Roman Catholic Church remains one, because all Roman Catholics acknowledge belief in the Roman Catholic Church's creed, or statement of core beliefs. However, there are differences within the Roman Catholic Church about official Vatican (papal) teachings on social issues such as birth control and the ordination of women. Some of these groups are organized and formally protest certain positions of the Vatican on specific social issues.

The chart below shows many of the wide array of religious groups that have arisen since Martin Luther

Major Divisions/Subtraditions in the Christian Church 200 C.E1879 C				
PRE-REFORMATION PERIOD	16TH CENTURY (CONTINUED)	17TH CENTURY	19TH CENTURY	
Roman Catholicism Gnostics c. 200 Coptic Church 452 Eastern Orthodoxy 1054 Waldensians 1173 Peter Waldo Lollards c. 1379 John Wycliffe Hussites 1415 Jan Hus (John Huss)	Anglicanism 1534 Henry VIII Mennonites c. 1536 Menno Simons Calvinism 1536 John Calvin German Reformed Church c. 1540s Hungarian Reformed Church c. 1550s	English Baptists c. 1606 John Smyth Quakers 1647 George Fox Amish c. 1690 Jacob Ammon	United Brethren in Christ 1800 Philip Otterbein Evangelical Association Jacob Albright 1807 Unitarianism US 1819 William Ellery Channing Christian Churches 1827 Barton W. Stone Hicksites c. 1828	
16TH CENTURY Lutheranism 1517 Martin Luther Anabaptism 1521 Scandinavian Lutherans Christian II Zwinglianism 1523 Huldreich Zwingli	French Calvinists (Huguenots) Scottish Presbyterians John Knox c. 1560 Congregationalism Puritans 1560 Dutch Reformed Church c. 1570s	Moravians c. 1722 Count Nikolaus Ludwig von Zinzendorf Methodism 1739 John Wesley Shakers 1776 Ann Lee Protestant Episcopal Church 1785 Swedenborgians 1789 Emanuel Swedenborg	Elias Hicks Disciples of Christ 1831 Thomas Campbell Anglo-Catholicism 1833 Seventh-Day Adventists William Miller 1863 Salvation Army 1865 William Booth Christian Science 1879 Mary Baker Eddy	

Used with permission from Microsoft Corporation as made available through Microsoft® Encarta®.

first nailed his Ninety-five Theses on the door of the Castle Church in Wittenberg, Germany, protesting certain practices and beliefs of the Roman Catholic Church.

Worship and Practices

Christian communal worship usually occurs within a church building. Churches can be large or small, richly decorated, or quite plain. Most church services are conducted by a minister or priest, although readings from the Christian Bible are often carried out by lay persons.

Communion is the church service during which Christians remember Jesus' Last Supper. Different names for Communion include Eucharist, Lord's Supper, and Breaking of the Bread. Just before his arrest, Jesus broke bread and shared wine with his disciples, inviting them to remember him when they did this in future. In Christian Communion, the bread represents the body of Jesus, and the wine represents his blood. Although Communion is a service most Christians participate in, there is considerable disagreement about whether the bread and the wine (or grape juice) are symbolic, or whether they actually become the body and blood of Jesus (called transubstantiation). Not all Christians include Communion within their services— for example, members of the Quakers and Salvation Army.

Worship services are mainly held on Sundays, although some churches also have services on other days of the week. Music is often part of the church service, ranging from traditional hymns and organ music to gospel singing to rock music, depending upon the church.

Some Ceremonies and Rituals Related to the Life Cycle

Birth: Some Christian denominations baptize babies, while other traditions wait until the young person or adult chooses this rite. Infant baptism usually involves the parents or guardians, and in some denominations, godparents, promising to raise the child in the Christian faith. The congregation—the members of the church—promises to support the parents. As part of the baptismal ceremony, water is sprinkled

over the baby or young person or adult, symbolizing the washing away of sin and the start of a new life in Jesus. In some adult baptisms, the person being baptized is completely immersed in water. Baptism can be carried out anywhere, but is usually done in a church and is considered a joyous occasion, bringing families together to celebrate a new birth in Jesus.

Teenage Years: For Christian denominations that baptize babies, the rite of confirmation occurs around the age of 14, at which time the teenager accepts, on his or her own behalf, the promises that parents or guardians, godparents, and the congregation made at birth: to follow the teachings of Jesus. Confirmation is usually preceded by instruction in the Christian faith by members of the clergy, so that young people understand more fully their faith and their commitment to it. The service is usually conducted at the church, and is again an occasion for the extended family and the congregation to come together and celebrate this important rite of passage.

Marriage: Many Christians marry in a church, with a minister or priest performing the ceremony. In some traditions, couples receive some instruction prior to marriage so that they understand the obligations marriage entails, and how their religious community views this commitment.

Death: Funeral services are often held at a church, and prayers are said for the dead person and their family. The church community serves as support for bereaved family members.

Holy Days and Festivals

Just about every day of the year is a feast day or holy day for Christians somewhere in the world.

The most important holy day, however, is *Easter*, which celebrates the rising of Jesus from the dead—the Resurrection—and the promise of everlasting life to those who accept Jesus as Lord.

Easter is preceded by Lent, a 40-day period during which many Christians devote themselves to increased Bible study and prayer. The 40 days of Lent remind Christians of Jesus' spending 40 days in the desert before he began his ministry. According to

Christian scripture, Jesus resisted great temptation by Satan three times during those 40 days. During the 40 days of Lent, Christians will often give up something they enjoy, so they can understand a little how it feels to resist temptation.

Holy Week leads up to the Easter celebration. During this week, many Christians will attend Bible study; others will fast on one or more days, especially Good Friday. On the Sunday before Easter, called Palm Sunday, Christians remember Jesus' triumphal arrival in Jerusalem when palms were laid before him. Maundy Thursday service commemorate the Last Supper, and Jesus' washing of the disciples' feet. Good Friday is remembered as the day Jesus was crucified on the cross. Some traditions hold that it is called "good" because it showed Jesus' goodness

in dying for others. Many scholars, however, believe that it was originally known as "God's Friday" and that over time, "God" was changed to "good." Easter Sunday services are considered by many to be the most joyful of Christian services.

Christmas is widely celebrated to commemorate the birth of Jesus, although it was not part of the Christian calendar until at least the fourth century C.E., and scholars believe that the date of December 25 was chosen because it allowed a Christian festival to replace a pagan one. Like Easter, Christmas is preceded by a special time of preparation, in this case called Advent. Advent means "coming," and during the four weeks preceding Christmas, Christians prepare for the Christmas celebration.

Islam

Introduction

Founded in the early seventh century C.E. by the Prophet Muhammad, Islam is today the world's fastest growing religion, with approximately 1.3 billion adherents around the world. The largest populations are found in Indonesia, Pakistan, India, Bangladesh, and parts of Africa. Arabs in the Middle East represent about 20 percent of today's Muslims. In the United States, Muslims represent about 2 percent of the population, or 6 million people. According to the 2001 Canadian Census, about 600 000 Muslims live in Canada, making Islam the second largest religion in the country after Christianity; 630 Muslims live in Newfoundland and Labrador. The figure for Canada represents a 128.9 percent increase over the 1991 Census. According to the Canadian Islamic Congress, about 55 percent of Canada's Muslims are Canadian born, 3 percent are converts, and 42 percent are immigrants from all over the world.

Islam comes from the Arabic word for "submission." Muslim means "one who is in a state of submission to God." Those who follow the Islamic faith submit to (or obey) God's will and try to live in the way God instructed through His Prophet Muhammad.

Muslims refer to God as Allah.

The Islamic Calendar

The Islamic calendar is lunar-based. It consists of 12 lunar months. In a cycle of 30 years, the 2nd, 5th, 7th, 10th, 13th, 16th, 18th, 21st, 24th, 26th, and 29th years are leap years of 355 days; the others are common years of 354 days. The year is dated from the Prophet Muhammad's departure, the Hegira, from Makkah to Medina in 622 C.E., year 1 of the Islamic calendar.

The Prophet Muhammad

The Prophet Muhammad was born about 570 C.E. in Makkah, in what is present-day Saudi Arabia. His ancestry can be traced back to Ibrahim (known as Abraham to Jews and Christians) through Ibrahim's son with Hagar—Ishmael. Because of this connection, Ibrahim (Abraham) is sometimes called the Father of three faiths: Judaism, Christianity, and Islam. The followers of these three religions are known as "People of the Book" because they share some portions of the same holy scripture.

The Prophet Muhammad's father died before he was born, and his mother died when he was six. He was raised by his uncle and became a trader, eventually working for a rich widow named Khadjia. The Prophet Muhammad was known as "al-Amin" or

trusted one, and Khadjia was so impressed with his honesty that she offered him marriage, which he accepted.

According to Muslim belief, about 610 C.E., God spoke to the Prophet Muhammad through the Archangel Gabriel, and named him a Prophet of God. For the next two decades, the Prophet Muhammad continued to receive and share revelations from God. He became known as the Messenger of God. The Prophet Muhammad could not read or write, so he memorized God's words and recited them or dictated them to followers who wrote them down. The Prophet Muhammad emphasized monotheism, economic and social justice, and the last judgement. He taught that God had sent other prophets to other nations—Adam, Moses, Jesus, for example—but that he was the last, the "seal of the Prophets."

The Prophet's teachings about social and economic justice created enmity, and he and his followers were persecuted by some of the wealthy rulers of the area, who wanted him to stop teaching. In about 622 C.E., the Prophet had a vision that his life was in danger. Around the same time, a delegation from the city of Yathrib (later Medina) asked him to come and help them solve the tribal disputes that were a problem in that city. He agreed, and he and his followers left for the city, some 290 km north of Makkah. This journey became known as the Hegira (Arabic for "departure"). In Medina, the Prophet established the first Muslim community, called the Ummah.

The merchants of Makkah continued to fight the Prophet Muhammad, but by 630 C.E., they were defeated. The Prophet then ordered the destruction of all idols within the Ka'ba, which was Makkah's place of pilgrimage. Idols were worshipped as gods, which Islam forbids. The Ka'ba then became Islam's holiest shrine. According to Islamic tradition, the Ka'ba was first constructed by Abraham and Ishmael and restored by the Prophet Muhammad.

By the time of his death in 632 C.E., the Prophet Muhammad had united all of Arabia under Islam. Within a hundred years, the Muslims of Arabia conquered most of the Middle East and moved beyond the borders of China and India. They then moved

westward across North Africa and into Spain and part of France.

Sacred Writings

The Qur'an

Qur'an (sometimes spelled Koran) means "recitation." Muslims believe it contains the words of God as given to the Prophet Muhammad. The first Muslims memorized the messages, but the Prophet Muhammad also dictated God's words to followers who wrote them down and collected them into one book, the Qur'an. The Qur'an was first gathered together in 650 C.E., and has remained unchanged since that time. It is divided into 114 parts, known as suras. The Qur'an contains three types of teachings: direct doctrinal messages such as monotheism and following a moral path through the Five Pillars; historical accounts that often coincide with accounts from the Hebrew and Christian scriptures; and mystical expressions. The Qur'an teaches about all dimensions of life, including God, prophets, angels, Satan, prayer, good and evil, repentance, salvation, and other matters related to spiritual life. It also gives instructions about topics related to daily life, and it provides details about the worship of God. Muslim worship has four purposes:

- to strengthen an individual's relationship with God and increase his or her love for Him
- 2. to improve the individual's physical condition
- 3. to promote unity among people
- 4. to bring about economic fairness

The Qur'an does not make any distinction between spiritual life and secular life. Topics related to everyday life, including interpersonal relationships, diet, and government, appear in the Qur'an. In Islam, men and women have equal spiritual worth. Every instruction in the Qur'an refers to both male and female believers.

All Muslims, regardless of their first language, learn the Qur'an in Arabic. Translations are permitted for private use, but they may not be used for daily prayers because of the accuracy of the original version. Some Muslims also believe that the sound

of the language of the Qur'an alone can bring healing and peace. Millions of Muslims memorize the Qur'an and try to shape their daily lives by it. Muslims regard those who have memorized the entire Qur'an as Hafiz, those who keep the Qur'an in their heart. Memorization is also a requirement for admission into some Arab universities, including al-Azhar University in Cairo, Egypt, which predates England's Oxford Univer-sity, established about 1096 C.E., by a little more than 100 years.

Before touching the Qur'an, Muslims observe certain rituals to make their bodies, minds, and spirits pure. The Qur'an is never allowed to touch the ground.

Sunnah

The Sunnah is a supplementary text to the Qur'an, gathering together everything known about the Prophet Muhammad's sayings, teachings, thoughts, and actions. It includes the Hadith, collected sayings and traditions of the Prophet Muhammad, as well as the Sirah, or story of the Prophet's life.

Central Beliefs and Teachings

- Muslims believe in one creator God; "Allah" is the Arabic word for "God."
- God is the source of the revelations on which the Islamic faith, ways of worship, and lifestyle are based; God revealed these truths to the Prophet Muhammad, and those recitations have been recorded in the Qur'an.
- God is just, yet merciful.
- Muslims consider the Prophet Muhammad the seal of the prophets; there were other prophets before him—Adam, Moses, Jesus—but the Prophet Muhammad completes their work and is the last prophet.
- The Qur'an contains all that humankind needs to know to live according to God's will.
- According to Islam, all people will face a Day
 of Judgement. On that day, Allah will give out
 deserved rewards and punishments based on how
 individuals have lived their lives. Islam teaches
 that both paradise and hell await. Qur'an schol-

ars disagree about whether those condemned to hell must stay there forever or only for a time of purification. Some Muslim teachers believe that ultimately all people will end up in paradise. Some Muslims, particularly **Shiite** Muslims, believe that Muslims who die fighting for Islam become martyrs and ascend directly to Paradise.

Values Promoted

- In Arabic, the word "Islam" means both "peace" and "submission." Human beings and society gain peace from submission to the will of God, and all Muslims are to struggle to submit themselves to His will. This is the true meaning of the word "jihad"—the struggle to follow the path of God.
- All life has spiritual meaning or significance.
- Follow the Five Pillars of Faith (see Worship and Practices, at right).
- Be generous and caring to the disadvantaged in society.
- Show honesty and respect to parents.
- One's closest friends should be fellow believers.
- Always be prepared for death; one never knows when it will come.
- Be sincere in devotions and good deeds.
- Be humble and modest.
- Do not consume alcohol.

Diversity of Beliefs

When the Prophet Muhammad died suddenly in 632 C.E., he had no sons, so his followers decided that the "best" Muslim should be chosen as their new leader. Abu Bakr, the father-in-law and friend of the Prophet Muhammad, was chosen as leader, or caliph. After Abu Bakr, two other caliphs led the Muslims. The fourth leader was Ali, the Prophet Muhammad's cousin and son-in-law. Some Muslims believed that Ali should have been the first caliph because he was the closest male relative of the Prophet. The Muslims who believed that the leaders should come from the Prophet Muhammad's family split into a separate group called Shi'a or Shiite Muslims. About 16

percent of Muslims today are Shiite Muslims. Shiite Islam is the state religion of Iran, and has followers in Iraq, Syria, Yemen, Pakistan, and other places, including Canada.

The majority—about 83 percent—of Muslims belong to a group called Sunnis. They are followers of the sunna or way of the Prophet. Sunnis accept that the first caliphs were all true leaders of Islam. In addition to their differences of belief about the caliphs, Shiite Muslims emphasize the role of the Imam, or religious leader, while the Sunnis emphasize the individual's direct relationship with Allah.

The Sufis are the mystics of Islam. Sufis can be either Sunni or Shiite. They seek union with Allah through contemplation and prayer. The thirteenth-century poet Rumi, whose poems are widely translated today, was a Sufi mystic. Other famous Sufis include the early sixteenth-century poet Kabir, who was an influence on Guru Nanak, founder of the Sikh faith, and the twentieth-century teacher and author Idries Shah, whose books introduced many westerners to Sufi thought.

Worship and Practices

- The Five Pillars of Faith are the foundation of Islamic worship. Found in the Qur'an, the Five Pillars are five formal religious duties that all faithful Muslims must perform. They are called "pillars" because they form the foundation of Islamic worship.
- The First Pillar: Declaration of Truth. Muslims
 are to accept that "there is no god but God and
 Muhammad is His Prophet." This declaration
 reminds Muslims that God created the universe,
 that He gave to the Prophet Muhammad His
 commands for how they are to live their lives,
 and that Muslims are God's servants.
- The Second Pillar: Regular Worship. In Muslim belief, all life is to be lived as if we are always in the presence of God. In that broad sense, all of Islamic life can be thought of as worship, or as prayer. Although they can pray whenever they wish, Muslims must pray at five specified times per day: dawn, noon, mid-afternoon, sunset,

- and during the night. The Qur'an states: "So be patient about anything they may say, and hymn your Lord's praise before the sun's rise and before its setting, and in the small hours of the night. Hymn it well at the ends of the day so that you may meet approval" (20:130).
- The Third Pillar: Alms for the Poor (Purification). Generosity and caring for the poor and the disadvantaged are important virtues in Islam. There are two kinds of alms (money or gifts for the poor) that are given: legal (zakat), as set down in the Qur'an, and voluntary. The Qur'an instructs all Muslims to give a percentage of their annual savings to the poor and disadvantaged, or for other charitable purposes. On Id-ul-Fitr, the day that marks the end of the Ramadan period of fasting, Muslims make a special contribution to the care of the poor. This contribution is called Zakat-ul-fitr, "the charity of fast-breaking." Muslims who are poor must give something they received on that day. Giving alms reflects the Islamic concern that wealth be distributed fairly among all people.
- The Fourth Pillar: Fasting. Ramadan, the holiest month of the Muslim year, recalls the beginning of Allah's revelations to the Prophet Muhammad about 13 years before the Prophet moved to Medina from Makkah. During Ramadan, Muslims strive for greater virtue and purity. Unless they have special dispensation, all Muslims must fast from before sunrise to sunset during this period. Ramadan follows the lunar cycle; therefore, it advances through the solar year about 11 days per year. In other words, although Ramadan is always the ninth month of the Islamic Calendar, the dates it is observed in terms of the common era (C.E.) shift.
- The Fifth Pillar: Pilgrimage. All who are physically and financially able must attempt to make a pilgrimage, the Hajj, to the holy city of Makkah at least once in their lives. In Makkah, Muslims worship in the city of the Prophet Muhammad's birth and at the House of Allah (the Ka'ba). Regardless of where they live, all Muslims face

the Ka'ba when praying. More than two million Muslims from all over the world gather in Makkah during this yearly pilgrimage, which occurs during the twelfth month of the Islamic Calendar.

In addition to their daily prayers, Muslims try to attend Friday services at the mosque, the Muslim house of worship. Many mosques are dome-shaped and have minarets, or tall, slender towers. In some places, the call to prayer is made from the minaret. A man known as a muezzin calls the faithful to prayer. Every mosque, no matter where in the world it is, includes a mihrab, or niche or alcove in the wall that faces Makkah, so that Muslims know in which direction to pray. Before prayer, Muslims wash their hands, face, and feet in a ritual known as wudhu, following the example laid down by the Prophet Muhammad. During services, men and women worship separately.

Some Ceremonies and Rituals Related to the Life Cycle

All Muslim ceremonies centre on readings or recitations from the Qur'an. Because Islam is an international religion, ceremonial aspects apart from Qur'an readings vary widely, in accordance with local customs and traditions.

Birth: When a baby is born, the head of the family takes the baby into his arms and whispers the call to prayer in the right ear, including the command to rise and worship. Thus, the first word a baby ever hears is God. A naming ceremony called the akikah is often held seven days after the birth. All Muslim males are circumcised, and in some communities the ceremony takes place at the same time as akikah. In others, the ceremony may take place a few days later. In some places, circumcision does not take place until the boy is older, but it is always before puberty. In the Muslim tradition, circumcision is strongly associated with ideas of personal cleanliness and purity

Marriage: The marriage ceremony occurs in the mosque, and can be a quiet affair. Witnesses observe the groom's formal offer of marriage, and the bride's acceptance of it. The presiding religious leader will

speak on the subject of marriage. The reception afterwards, called the waleemah, may take place at the mosque or anywhere else. It usually includes music and dancing.

Death: Burial usually occurs within 24 hours of the death. Prayers for the dead, known as janazah, are carried out at the gravesite. The mourning period lasts about 40 days, although Muslims will normally return to work before then.

Holy Days and Festivals

Ramadan is a month-long commemoration of God's first revelations to the Prophet Muhammad. From dawn to dusk, Muslims fast—they have nothing to eat or drink. Muslims believe that the practice of fasting teaches self-discipline. It also serves as a reminder that many are poor and hungry, and helps Muslims become more aware of God's blessings.

Ramadan ends with the feast of Id-ul-Fitr. During this feast, Muslims visit mosques, visit with friends and relatives, and exchange cards wishing each other Id Mubarak, or "Happy Id." The Feast of Id-ul-Fitr is also a time of giving money to charity

Id-ul-Adha is the festival that ends the month of the Hajj, one of the Five Pillars of Islam. This festival remembers how the Prophet Ibrahim (Abraham to Christians and Jews) was ready to obey God even by sacrificing his son to him. God, however, provided a ram for the Prophet Ibrahim to sacrifice instead. Muslims on the Hajj sacrifice a sheep or goat. Muslims elsewhere often sacrifice an animal and share the meat with the poor.

Sikhism

Introduction

Guru Nanak founded the Sikh religion in 1499, in the Punjab, an area of Northwest India. At the time, the Hindus of India were ruled by Muslims, and there was considerable religious strife between the two groups. Nanak was born in the warrior caste (see Hinduism), and received a Hindu upbringing with considerable exposure to the Islamic faith. According to Sikh tradition, during Nanak's thirtieth year, he experienced a vision of God. After the vision, he said, "There is neither Hindu nor [Muslim]; so whose path shall I follow? I shall follow God's path. God is neither Hindu nor [Muslim] and the path I follow is God's." Nanak wanted to bring people together to worship this one God and to end the suspicion and quarrelling that divided people of different beliefs. For many years, he travelled and taught in India and in other countries. He wrote his teachings in verse, and his followers sang and chanted his hymns to music. He taught that each person must establish a direct personal link with God. He also taught that all men and women are equal in God's eyes and that God is present in all people and things.

Nanak eventually came to be called Guru Nanak. "Guru" in the Hindi language means "prophet teacher"—someone who dispels darkness or ignorance and brings enlightenment. Nanak's followers became known as "Sikhs," or "disciples."

Sikhism contains elements of both the Hindu and the Muslim faiths. For example, Sikhism rejects the caste system of Hinduism, but retains the concepts of birth, death, and rebirth, and along with Islam affirms that there is only one God. There are approximately 23 million Sikhs worldwide, making the Sikh religion the fifth largest in the world. The vast majority of Sikhs live in India. According to the 2001 Canadian Census, about 280 000 Sikhs live in Canada; 130 live in Newfoundland and Labrador. The figure for Canada represents an 88.8 percent increase over the 1991 Census.

Developments within the Sikh Religion

From Guru Nanak through nine more Gurus, the Sikh religion spread. The Guru was important to the Sikhs because he was considered the vehicle through whom God was explained. Each Guru is remembered for various accomplishments. For example, the fourth Guru, Ram Das, established the village of Amritsar, which eventually became the religious centre for the Sikhs. The next Guru, Arjan, began to build the Golden Temple at Amritsar.

Gobind Singh, the tenth and final Guru, founded the Khalsa. In creating the Khalsa, Guru Gobind Singh combined spiritual excellence and military courage—the concept of the saint-soldier. The Guru told Sikhs to have faith in one God; to be brave and never to run from the enemy; to help the poor and protect the weak; and never to smoke or use drugs. Members of the Khalsa are identifiable anywhere by the five distinctive features of their dress—the Five Ks—all of which begin with the letter "K" in Punjabi:

- Kes/Kesh (hair) In order to look as they believe God meant them to, Sikhs do not cut their hair.
- Kangha (comb) Sikhs follow the instructions in the Sikh ethical code to keep their hair wellgroomed by using special combs. Males wear the comb in the hair under their turbans, and females wear it under their head coverings. The Kangha symbolizes cleanliness of body and spirit.
- Kara (bracelet) Sikhs wear a steel wristlet on the right forearm. The bracelet reminds Sikhs that God is all-powerful and has no beginning and no end.
- Kachh (trousers) Sikhs wear special short trousers or underpants symbolizing modesty and moral restraint
- Kirpan (dagger) Sikhs carry at their side a small, ornate dagger as a reminder that they are "God's soldier[s]...to stand against oppression and to protect the weak and oppressed."

Although not all Sikhs belong to the Khalsa, almost all—men, women, and children—wear the Kara on their right forearm as an external symbol of their faith. Although the turban is not one of the Five Ks, most male members and some female members of the Khalsa wear one. The turban has become an important symbol of the Sikh faith, and male Sikhs do not wear anything else on their head. Within Canada and the United States, Sikhs have brought several court challenges since the 1970s to allow them to wear turbans and to carry the kirpans. See http://www.sikhs.ca/kirpan/index.html and http://www.sikhs.ca/kirpan/5Ks_Rights.html for specific details.

Guru Gobind Singh declared that the line of Gurus ended with him. From that day on, he said, the Guru Granth Sahib, the Sikh sacred writings, would be Guru for the Sikhs.

From 1780 to 1849, the Sikhs ruled their own kingdom in major parts of the Punjab region of India. The British conquered this area in 1849, but they treated the Sikhs fairly, and so many Sikhs served in the British Army with distinction and bravery. In the 1930s and 1940s, however, many Sikhs joined India in the battle for independence from Britain. When the British partitioned India in 1947 to form a Muslim Pakistan, the partition split the Punjab region in two. More than 2.5 million Sikhs had to move across the new border to India, leaving behind their property and many of their holy places, such as the birthplace of Guru Nanak.

Sacred Writings

The Guru Granth Sahib, sometimes also called the Adi Granth, contains the sacred scriptures of the Sikhs. It is considered to be the "living Guru." The Guru Granth Sahib contains the writings of Sikh Gurus, poets, saints, and philosophers, as well as writings by Hindus and Muslims. The Sikh sacred writings teach Sikhs how to worship and how to live, serving as the guiding force in shaping their careers and their lives. It covers religious and social concerns, calling for devotion to one God, purity of life, and service to the poor. Every copy of the Guru Granth

Sahib contains exactly the same number of pages and hymns and verses. No change is allowed in the scriptures. All Sikh ceremonies are conducted in the presence of the Guru Granth Sahib.

At the beginning of each chapter is a sacred chant of Sikh beliefs called the "Mool Mantra," the first hymn written by Guru Nanak.

There is only one God.
Truth is his name.
He is the creator.
He is without fear.
He is without hate.
He is timeless and without form.
He is beyond death—the enlightened one.
He can be known by the Guru's grace.

Central Beliefs and Teachings

Sikhs are a monotheistic people: they believe in one God. The goal of life is to break the cycle of births and deaths and merge with God. This goal can be achieved by following the teachings of the Guru, meditating on the Holy Name, and performing acts of service and charity.

Sikhs also believe in the equality of all individuals. When individuals join the Khalsa, they take the surname Singh (lion), or Kaur (princess). In adding these titles to their names, they remove class and economic differences. Men and women worship equally together. After worship at the gurdwara, the Sikh place of worship, everyone, rich and poor, men and women, young and old, friends and strangers, Sikhs and non-Sikhs, is invited to join in langar, the sharing of free food. Participants sit side by side in rows, promoting a sense of equality. All members of the gudwara take turns working at langar. Cooking and serving food at langar, cleaning the floor, washing the dishes, and so forth, are considered a privilege.

The first Guru, Nanak, taught a way of life still followed by Sikhs today. This way of life includes:

Nam Japna To get up each day before sunrise, to clean the body, meditate on God's Name, and recite the Guru's hymns to clean the mind. Throughout the day, followers are to remember God's Name with every breath.

Dharam di Kirat Karni To work and earn by the sweat of the brow, to live a family way of life, and practise truthfulness and honesty in all dealings.

Vand Ke Chakna To share the fruits of one's labour with others before considering oneself. Thus, to live as an inspiration and a support to the entire community.

Values Promoted

Each of the ten Gurus represents a virtue that Sikhs value:

Guru Nanak: Humility
Guru Angad: Obedience
Guru Amar Das: Equality
Guru Ram Das: Service
Guru Arjan: Self-sacrifice
Guru Hargobind: Justice
Guru Har Rai: Mercy
Guru Harkrishan: Purity
Guru Tegh Bahadur: Tranquility
Guru Gobind Singh: Royal Courage

Diversity of Beliefs

Although Sikhs who belong to the largest Khalsa group are generally united in their views, some Khalsas tend more toward contemplation and scholarship, while others focus more on a military stance.

There are two smaller, non-Khalsa groups. The Udasi take vows of asceticism and poverty, wear yellow robes, shave their head and beard, and gain their food using begging bowls. The Sahaj-dhari group is also clean-shaven. They are pacifists who do not adhere to the teachings of the tenth guru. Some Sikhs still hold the vision of an independent Sikh state in the Punjab.

Worship and Practices

Most gurdwaras have priests, called granthi. In the absence of a granthi, each individual is free to perform the rituals of worship, which centre around the Guru Granth Sahib. The Guru Granth Sahib is kept in the place of honour in the gurdwara. It sits on a low table and is draped in embroidered silks under a canopy. People remove their shoes and cover their heads when they enter the gurdwara. They might bring flowers or coins to place before the Holy

Book. They bow before it, and then move back away respectfully to sit on the carpeted floor of the gurdwara. Services consist of two main activities: reading and explaining the scriptures, and singing the hymns. Both men and women may read from the scriptures. Trained musicians will often lead the group in devotional music (kirtan). After the service, Sikhs receive karah parshad, or sacred food, made of flour, sugar, and ghee.

The gurdwaras are managed by local Sikhs who are democratically elected. There is also a kind of central authority for the Sikhs, drawn from leaders of the four major gurdwaras in India, especially the gurdwara considered the most important, the Golden Temple at Amritsar. This central authority makes any decisions that affect the Sikh community as a whole.

Some Ceremonies and Rituals Related to the Life Cycle

Birth: Some Sikhs observe the tradition of reciting the first five verses of the morning prayer into the ear of a newborn child. Later, during the naming ceremony that takes place in the gurdwara, the Sikh place of worship, the Guru Granth Sahib is opened and the child is given a name starting with the first letter of the first word at the top of the page.

Amrit Ceremony: This ceremony formally admits Sikhs into the Khalsa. The ceremony is conducted by five Sikhs who are already members of the Khalsa. It is done only when Sikhs, male or female, are mature enough to take the Khalsa vows: to wear the Five Ks, to refrain from any sexual relationships outside of marriage, to follow a vegetarian diet, and to abstain from using tobacco, alcohol, and all other intoxicants.

During the ceremony, a steel bowl filled with amrit—sweetened water—is kept churning with a two-edged sword wielded by the five adult Sikhs. As they stir, they recite sacred verses. Thus sweetness is mingled with the strength of steel and the word of God. The water is a symbol of life and represents purity and humility. The sugar represents sweetness and saintliness. Because the sugar easily dissolves in the water, the sugar also symbolizes the breakdown

of social divisions. The five Sikhs administer amrit to the males and females being welcomed into the Khalsa. The amrit is sprinkled on their eyes, hair, and hands. They must also drink five palms full or more of amrit from the steel bowl.

Marriage: The Sikh marriage ceremony is called the Anand Karajh, which literally means "a good deed which is to bring happiness and contentment." The bride and groom go to the gurdwara and present themselves to receive the Guru Granth Sahib's blessing, as well as the blessing of family and friends present. The couple circles the Guru Granth Sahib four times, each time bowing before the Holy Book. The marriage is complete when the fourth round is complete.

Death: When a Sikh dies, the body is washed and new clothes are put on. There is a procession to the crematorium or cremation ground, during which time prayers are said and the funeral pyre is lit. When the ashes are cool, they are placed into running water such as a river. The reading of the Guru Granth Sahib then begins. It is read from beginning to end (1430 pages) and this takes about ten days. The reading can be done from the home of the deceased or at the gurdwara. When the reading is finished, a final service is held, and parshad (holy food) is served. This marks the end of mourning.

Holy Days and Festivals

Sikhs celebrate many of the festivals Hindus do, such as Holi and Diwali. They also celebrate important anniversaries associated with the lives of their Gurus. These celebrations are referred to as gurpurbs. The most important gurpurb commemorates the birthday of Guru Nanak, and traditionally occurs in November. There may be a procession of the Guru Granth Sahib led by five Sikhs carrying the Sikh flag. Food may be offered to people outside the gurdwara. Hymns and readings accompany the ceremonies.

Another celebration is Baisakhi, which celebrates the formal birth of the Khalsa. The festival normally falls on April 13. Baisakhi is the start of the Hindu and Sikh New Year and coincides with the springtime harvesting of crops. Baisakhi has special significance for Sikhs because the Khalsa was created on this day. The celebration starts in the gurdwara with the reading of Sikh scriptures. For the 48 hours leading up to the holidays, the scriptures are read from cover to cover. At dawn on April 13, children and parents get out of bed early, put on new clothes brought especially for the day, and exchange gifts. Large congregations of Sikh families gather for a special service at the gurdwara. Later, Sikhs gather to participate in athletic, poetry, and music contests.

Baha'i Faith

Introduction

Founded in Iran in the mid-nineteenth century, the Baha'i Faith now numbers between six million and seven million adherents in more than 300 countries. According to the 2001 Canadian Census, about 18 000 Baha'i live in Canada. All provinces and territories have at least one Baha'i community. Eighty Baha'i live in Newfoundland and Labrador. According to the Baha'i National Centre, in 2003 there were 20 384 Baha'i in Canada, and 110 in the province of Newfoundland and Labrador.

The key Baha'i religious principles are the oneness of God, the oneness of religion, and the oneness of humanity. Baha'is support world unity and the development of international governing bodies. Baha'is work closely with government agencies, including the United Nations and the Canadian International Development Agency (CIDA).

Mirza Ali Muhammad of Sh⁻lr⁻az (the Bab, Arabic for "gate"), and Mirza Husayn Ali of Nur (Bahá'u'lláh, Arabic for "the Glory of God")

In 1844 in Iran (then called Persia), the Bab, founder of the Babi Faith, pronounced that prophets were divine manifestations of God, that he was one of these messengers, and that 19 years later an even

greater manifestation of God would appear. His major work, the Bayan, stressed a high moral standard, with an emphasis on purity of heart and motive. It also upheld the station of women and the poor, and it promoted education and useful sciences. The Bab's teachings brought him into conflict with the Islamic authorities of Iran, who in 1850 executed him. Despite the conflict, the Bab Faith continued to spread throughout the area, and in 1863, Baha'u'llah declared himself to be the manifestation the Bab had referred to 19 years earlier—whose mission would be to usher in the age of peace and plenty that had for so long been promised in Islam, as well as in Judaism, Christianity, and most other world religions—and founded the Baha'i religion.

Bahá'u'lláh was a Persian nobleman who suffered 40 years of imprisonment and exile. He was the son of a wealthy government minister whose family could trace its ancestry back to the great dynasties of Iran's imperial past. Baha'u'llah led a princely life as a young man, receiving an education that focused largely on horsemanship, swordsmanship, calligraphy, and classic poetry.

Bahá'u'lláh married Asiyih Khanum in 1835, with whom he had three children. Abdu'l-Baha, the eldest son, was born in 1844. Bahá'u'lláh declined a career in government and instead worked for the poor. In 1844, he became one of the leading advocates of the Babi movement.

In 1852, Bahá'u'lláh, along with other followers of the Bab, was arrested and brought, in chains and on foot, to Tehran and cast into the notorious Black Pit for four months. During this time Bahá'u'lláh experienced a revelation that he was the prophet fore-told by the Bab. The dungeon became the birthplace of a new religious revelation.

After four months in the Black Pit, Bahá'u'lláh was banished from Iran and continued to live for 40 years in exile where he was often imprisoned and persecuted. He spent time in Baghdad, Kurdistan, Constantinople, and Adrianople (Edirne). Although kept a virtual state prisoner within his home, his reputation continued to grow, attracting the interest

of scholars, government officials, and diplomats who would visit with him. He communicated with many world leaders of his time. He spoke of the dawn of a new age and urged world leaders to pursue justice.

Continued agitation from opponents caused the Turkish Government to send Bahá'u'lláh and his family to Acre, a penal city in Ottoman Palestine (now Akko, in Israel). As in Baghdad and Adrianople, Bahá'u'lláh moral stature gradually won him the respect and admiration of all who came into contact with him.

It was in Acre that Baha'u'llah's most famous work, the Kitab-i-Aqdas (The Most Holy Book) was written.

On May 29, 1892, Bahá'u'lláh died. His remains were laid to rest in a garden room adjoining his restored home in Akko, which is known as Bahji. For Baha'is, this home is the most holy place on earth.

Bahá'u'lláh's son Abdu l-Baha (Arabic for "servant of glory"), who remained a state prisoner until 1908, continued his father's work, eventually travelling to Europe and North American (including Canada) to spread his father's teachings. He named his eldest grandson, Shoghi Effendi Rabbani, guardian of the faith. Under Rabbani's leadership from 1921 to 1957, the Baha'i Faith developed an administrative order in local and national communities and internationally. The world headquarters of the Baha'i Faith are on Mount Carmel in the Haifa/Acre area in Israel.

Sacred Writings

According to Baha'i tradition, during his imprisonment in Tehran's Black Pit, Baha'u'llah received a vision of God's will for humanity. His experience there set in motion a process of religious revelation that, over the next 40 years, led to the production of hundreds of books, tablets, and letters, that today form the core of the sacred scripture of the Baha'i Faith. In those writings he outlined a framework for the reconstruction of human society at all levels: spiritual, moral, economic, political, and philosophical. All of Baha'u'llah's revelations were recorded and authenticated at the time they were written. After

each period of revelation, the original manuscript would be re-transcribed, with Bahá'u'lláh overseeing and approving the final version. The following works represent some of the important themes in Baha'u'llah's writings.

The Kitab-i-Aqdas (The Most Holy Book)

This work was revealed during the darkest days of Bahá'u'lláh's imprisonment in Acre. The book is the chief repository of the laws and institutions that Bahá'u'lláh designed for the world order he conceived, recording essential laws and principles that are to be observed by his followers, and laying the groundwork for Baha'i administration.

The Kitab-i-Iqan (The Book of Certitude)

This work is the principal exposition of Baha'u'llah's doctrinal message. It deals with the great questions that have always been at the heart of religious life: the nature of humanity, the purpose of life, and the function of revelation.

The Hidden Words

This work is a collection of verses of guidance and comfort that form the ethical heart of Bahá'u'lláh's message. It is a distillation of the spiritual guidance contained in successive revelations of God.

The Seven Valleys

These mystical writings, in poetic language, trace the stages of the soul's journey to union with its Creator.

Central Beliefs and Teachings

The main theme of Baha'u'llah's message is unity. He taught that there is only one God, that all the world's religions represent one changeless and eternal faith in God, and that all humanity is one race, destined to live in peace and harmony. The essential message of Baha'u'llah is this call to unity. Spirituality must embrace not only personal and group life, but also the collective progress of humanity as a whole: "Let your vision be worldembracing, rather than confined to your own self." The principles emphasized by the Baha'i Faith are

- the concept of Divine and religious unity
- the oneness of humanity

- the equality of women and men
- the elimination of prejudice
- the elimination of extremes of wealth and poverty
- the independent investigation of truth
- universal education
- religious tolerance
- the harmony of science and religion
- a world commonwealth of nations
- a universal language

Values Promoted

Baha'is follow the moral code of the Ten Commandments—and more. Baha'u'llah forbids killing, stealing, lying, adultery and promiscuity, gambling, alcoholic drinks, drug abuse, gossip, and backbiting.

Baha'is strive to uphold a high moral standard. Baha'u'llah stressed the importance of honesty, trustworthiness, chastity, service to others, purity of motive, generosity, deeds over words, unity, and work as a form of worship.

Worship and Practices

A few major houses of worship have been built to stand as "beacons calling the world to a new mode of religious worship and life." Houses of worship have been built on each of the continents: in Russia, the United States, Uganda, Australia, Germany, Panama, Western Samoa, and India.

Each house of worship has its own distinctive design and yet conforms to a set of architectural requirements that give a unifying theme. It must have nine sides and a central dome to symbolize both the diversity and the unity of the human race.

Houses of worship are open to people of every religion. There are no sermons, rituals, or clergy. Worship includes prayers and readings from the scriptures of the Baha'i Faith and of other religions.

A simple nine-pointed star is generally used by Baha'is as a symbol of their faith. The number nine has significance in the Baha'i Revelation. Nine years after the announcement of the Bab in Shiraz, Bahá'u'lláh believed that he received his mission in the dungeon of Tehran. Nine, as the highest singledigit number, symbolizes completeness. Since the Baha'i Faith claims to be the fulfillment of the expectation of all prior religions, this symbol reflects that sense of fulfillment and completeness.

Some Ceremonies and Rituals Related to the Life Cycle

Baha'u'llah reduced all ritual and form to an absolute minimum. The few forms that remain are external symbols of an inner attitude.

Birth: Baha'i teachings do not provide for formal ceremony, although friends and family certainly may come together on such happy occasions.

Teenage Years: At age 15, young people reach the age of spiritual maturity. At this age, they assume responsibility for the laws of the faith, such as prayer, and they participate in the fast (see Holy Days and Festivals, following).

Marriage: The Spiritual Assembly authorizes the holding of a wedding ceremony. Once the consent of both sets of parents is obtained, the couple recite, in the presence of at least two witnesses, this prayer: "We will all, verily, abide by the will of God." Other prayers, readings, and music may be included, but the ceremony is kept as simple as possible.

Death: The body is regarded as the temple of the soul and therefore is treated with the utmost respect. Baha'is do not cremate or embalm their dead, and burial is carried out within an hour's travel time of the place of death. The only required prayer is called the Long Prayer for the Dead, but many other prayers and readings can be heard.

Holy Days and Festivals

There are nine Holy Days on which work should be suspended. All are anniversaries of significant dates. Naw-Rúz, the Baha'i New Year, March 21; three days of the 12-day Ridvan period of April 21 to May 2 during which Baha'u'llah prepared for exile from Baghdad and Declared His Mission in 1863, the First Day of Ridvan, April 21, the Ninth Day of Ridvan, April 29 and the Twelfth Day of Ridvan, May

2; the Declaration of The Bab (1844), May 23; the Ascension of Baha'u'llah (1892), May 29; the Martyrdom of The Bab (1850), July 9; the Birth of The Bab (1819), October 20; and the Birth of Baha'u'llah (1817), November 12.

There are two additional Holy Days: the Day of the Covenant, November 26 and the anniversary of the Ascension of Abdu'l-Baha (1921), November 28.

The period from February 26 to March 1 is an annual period of hospitality and gift giving before the start of the Fast.

The Nineteen-day Feast: The Feast is the centerpiece of Baha'i community life. It is held throughout the year once every 19 days, beginning on March 21. There are 19 such feast days in the year. The feast day is the regular gathering that promotes and sustains the unity of the local Baha'i community.

The feast always contains three elements: spiritual devotion, administrative consultation, and fellowship. This practice combines religious worship with grassroots governance and social enjoyment.

The term "feast" suggests that the community should enjoy a "spiritual feast" of worship, companionship, and unity. Baha'u'llah stressed the importance of gathering every 19 days "to bind your hearts together."

The Fast: Baha'u'llah called on Baha'is to refrain from eating or drinking from sunrise to sunset for 19 consecutive days each year from March 2 to March 20. This period, known as the Fast, is considered a time for deep reflection on one's own spiritual progress. Efforts are made to detach one's self from material desires.

Those who are ill are exempted from fasting, as are pregnant and nursing women, people under 15 or over 70 years old, travellers, and those engaged in arduous physical labour.

Appendix B – Sample Letter for Parents and Guardians

Teachers may find it beneficial to introduce parents and caregivers to the religious education curriculum. A sample letter is provided here that could be sent home or used during orientation/curriculum night.

Dear parent/caregiver:

In Religious Education this year your child will develop an understanding that all religions or belief systems have unique qualities that contribute to the larger community.

"In a world that is truly multi-cultural and multi-faith it is important that each person be given the opportunity to value and celebrate his/her own faith (religious heritage or commitment) ... the individual should recognize that others have religious beliefs that they value and celebrate as well. An effective religious education program gives accurate information and demonstrates respect for all world faiths." (Religious Education Curriculum Guide)

In Grade 1 your child will learn about sacred symbols and places in

- Aboriginal Spirituality
- Bahá'í Faith
- Buddhism
- Christianity

- Hinduism
- Islam
- Judaism
- Sikhism

Students will explore how buildings, symbols, places, people and actions are all special because they are sacred in these belief systems. Students will become aware of and celebrate the diversity of what is considered sacred in various belief systems. Students will not be expected to participate in pretend religious practices.

The Religious Education program is integrated with other subject areas, particularly Language Arts, Health, Art and Social Studies. For further information about the religious education curriculum for your child's grade level, please visit http://www.ed.gov.nl.ca/edu/k12/curriculum/guides/religion/index.html.

Regards,

Grade 1 Teacher

Appendix C – Note to Teachers: Exploring Sacred and Special

Merriam Webster defines "sacred" as

"1a: dedicated or set apart for the service or worship of a deity <a tree sacred to the gods>; b: devoted exclusively to one service or use (as of a person or purpose) <a fund sacred to charity>; 2 a: worthy of religious veneration: holy; b: entitled to reverence and respect; 3: of or relating to religion: not secular or profane <sacred music>."

"Special" is defined as

"1: distinguished by some unusual quality; especially; being in some way superior <our special blend>; 2: held in particular esteem <a special friend>; 3a: readily distinguishable from others of the same category: unique <they set it apart as a special day of thanksgiving>; b: of, relating to, or constituting a species: specific; 4: being other than the usual: additional, extra; 5: designed for a particular purpose or occasion."

Most apparent between these definitions is the connection between "sacred" and religion. When something is special it may or may not have any religious or spiritual significance. While the intention of the curriculum is to celebrate the diversity of what is considered sacred in various belief systems, it is important for students to understand that sacred buildings, symbols, places, people and actions are all special because they are sacred.

Students will be expected to explore the distinction between special and sacred; not all special buildings, symbols, places and actions are sacred but all sacred buildings, symbols, places, people and actions are special.

Examples that are considered special might include historic government buildings, important geographical landmarks, a national flag or singing a school song. Examples that are considered sacred would include places of worship (temples, churches and mosques), a Christian cross or a Sikh Khanda, the city of Mecca or Jerusalem and the act of prayer or meditation.

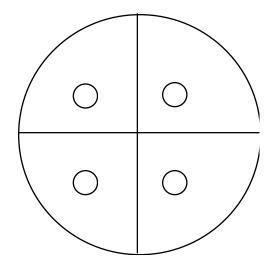
All of the sacred examples demand religious or spiritual attention that is not required of the special examples. Both types of examples would require a high level of respect.

Appendix D – Characters and Concepts in K-1 Religious Education


Grade	Aboriginal Spirituality	Main Ideas Explored	0	ther
K	Joe (Mi'kmaq)	Pow wow – celebrating	Eagle dance	Creator
Global	Miawpukek, NL	community	East	
	Shanut (Innu)	Time for Family – celebrating	Family	Tea dolls
	Northern Labrador	family time together	Elders	
	Inuit	N/A	N/A	
1	Theresa (Innu)	On the land	Animal masters	
NL	Sheshatshiu	Caribou	Makushan	
		Elders		
	Noah (Inuit)	On the land	Church	Candles
	Nain	Hebron	Church caps	God
		Inuksuk		
	Mi'kmaq	N/A	N/A	
Grade	Baha'i	Main Ideas Explored	0	ther
К	N/A	N/A	N/A	
Global				
1	Nicole	Shrine	Báb	Unity
NL	Stephenville	Holy Books	Bahá'u'lláh	Pilgrimage
		9-pointed star	Heart	Worship
Grade	Hinduism	Main Ideas Explored	0	ther
K	Amit	Diwali – festival of lights in	Lighted lamps	Throwing paint
Global	India	October or November	Rangoli	Krishna
		Holi – March (spring harvest in	Lakshmi	New growth
		India)	Good luck	
1	Trishal	Mandir	Puja shrine	Pilgrimage
NL	St. John's	Holy Books – Vedas, Ramayan,	Worship	Tilak
		Baghavad Gita		
		Aum		
Grade	Islam	Main Ideas Explored	0	ther
K	Mina	Aqiqah – Muslim baby naming	Allah	Fasting
Global	N/A	ceremony	Qur'an	
		Eid al Fitr –holy day at the end of		
		Ramadan		
1	Amir & Sofia	Mosque	Praying	Pilgrimage
NL	Corner Brook	Crescent moon & star	Prayer mat	Worship
		Qur'an	Ka'aba	Allah

Grade	Buddhism	Main Ideas Explored	Other				
К	Nishantha	Songkran – New Year in Thailand	Monks		Birds	and fish	
Global	Thailand	(April)	Monastery		Enlightenment		
		Wesak – Buddha's Birthday (April)	Buddha		Eightf	Eightfold path	
1	Liam	Temple	Buddha		Monk	S	
NL	Grand Falls-Windsor	Holy Books - Tipitaka	Shrine		Prayer	wheels	
		Wheel of dharma	Meditate		Worsh	nip	
Grade	Judaism	Main Ideas Explored		0	ther		
К	Ruth	Hanukkah – festival of lights	Torah		Seder	meal	
Global	St. John's	(December)	Hanukkah me	norah	Matza	h	
		Passover – God's protection of the	8 days		Blessi	ngs	
		Jews (March or April)	Latkes		God		
1	Joshua	Synagogue	Blessings	Menorah		Bimah & Ark	
NL	Bonavista	Holy book – Torah scrolls	Shabbat Kippah			Worship	
		Star of David	Temple Mezuzah			God	
Grade	Christianity	Main Ideas Explored	Other		ther		
K	Peter	Christmas – birth of Jesus	Giving to othe	ers	Church		
Global	N/A	(December)	Bible		God		
		Easter – death and beginning of					
		new life (March or April)					
1	Mark	Church	Altar		Candles		
NL	Churchill Falls	Holy book - Bible	Jesus		Worship		
		Cross	Stained glass v	vindows	God		
Grade	Sikhism	Main Ideas Explored		0	ther		
K	Gurpal Singh	Vaisakhi – New Year (April)	Gurdwara		Readi	ng the holy book	
Global	Oakville, ON	Guru Nanak's Birthday (April)	Playing sports		and singing		
	Singh denotes a male Sikh; it		Parade		Worsh	nip	
	is not a last name.						
1	Pritam Kaur	Gurdwara	Guru Nanak		Nisha	n Sahib	
NL	St. Anthony	Holy book – Guru Granth Sahib	5 Ks		Worsh	nip	
	Kaur denotes a female Sikh; it is not a last name.	Khanda	Langar		God		


Appendix E – Sample Clip Art and World Map



Aboriginal Spirituality drum



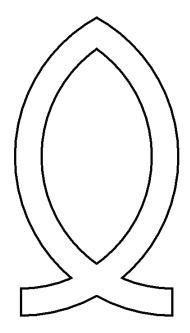
Bahá'í 9-pointed star



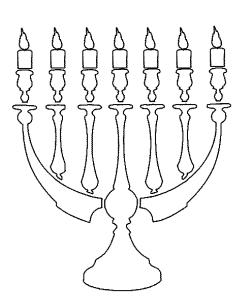
Islam crescent moon and star




Hinduism Aum




Christianity fish




Judaism menorah




Sikhism khanda




Buddhism lotus flower




Judaism star of David



Buddhism wheel of dharma





cross





Appendix F – Selected Poetry and Songs

The Secret Place

Halfway up a certain tree There's a place belongs to me. Two branches make a little chair

By Dorothy Aldis

And I like sitting there.

I like it.

And it's secret too.

No grown-up guesses where I go. And if he should, and climbed to it – He would not fit, he would not fit.

This is My Rock

This is my rock,

And here I run

To steal the secret of the sun;

By David McCord

This is my rock, And here I come

Before the night has swept the sky;

This is my rock, This is the place

I meet the evening face to face.

Reprinted from *Primary Assessment Reading Booklet 2005-06*Department of Education, Newfoundland and Labrador

It's a Small World

By Richard M. and Robert B. Sherman

It's a world of laughter,
A world of tears.
It's a world of hopes,
And a world of fears.
There's so much that we share,
That it's time we're aware,
It's a small world after all.

Chorus:

It's a small world after all. It's a small world after all. It's a small world after all. It's a small, small world.

There is just one moon,
And one golden sun.
And a smile means,
Friendship to every one.
Though the mountains divide,
And the oceans are wide,
It's a small world after all.

Chorus:

It's a small world after all. It's a small world after all. It's a small world after all. It's a small, small world.

The More We Get Together

Traditional

The more we get together, together, together
The more we get together, the happier we'll be
'Cause your friends are my friends and my friends are
your friends
The more we get together the happier we'll be

Appendix G – Progressive Story-telling Activities

A. Story Cube

- Glue or draw images to all sides of a cube (template included).
- Students take turns rolling the cube.
- As each student takes a turn, they orally build onto the same story using the picture to guide them.

B. Accordion Book

- Foldable book created using any size or length of paper
- Alternatively fold the paper to create an "accordion" shape.
- Heavy stock paper, card paper, recycled cereal or tissue box cardboard can be glued to the end sheets to create a more sturdy cover to support the book and protect the sheets.
- The following sites (at time of printing) offer further ideas:
 - o http://www.booklyn.org/education/isaccordion.pdf
 - o http://www.sdmart.org/pix/accordionbook.pdf

Story Cube				
Glue Flap				Glue Flap
Giue Fiap				Glue Flap
	Glue Flap		Glue Flap	
	Glue Flap		Glue Flap	
		Glue Flap		

Appendix H – Balance in Nature Activities

A. The Chain

- Using a long rope or string, make a closed circle on the floor.
- Invite students to sit around this rope circle. Distribute pieces of different coloured wool. Each student attaches a piece of coloured wool to the rope making a promise to the earth (e.g., I.will try to turn off the lights before leaving a room.). Each week, students gather around the circle to see if they were able to keep their promise. If they succeeded, they may make another promise and add another piece of string. This activity can be continued throughout the year.

B. Wall

- Construct a wall of bricks. On each brick, write down the nam of an animal species (*e.g.*, dolphin, wolf). Question what would happen to the wall if the dolphins or wolves were to disappear. The wall would crumble. This shows how we are all connected.
- To make this activity more concrete, teachers could use blocks or boxes to represent the bricks. As blocks are removed, the wall weakens just like in nature, the balance begins to break down.

C. Games

- Pick-Up Sticks©
- Jenga©

D. Earth Day Activity

• Plan your own Earth day activity – yard clean up, recycle, etc.

Appendix I – Cooperative Learning Strategies

The following brain friendly teaching/learning strategies are drawn from Cooperative Learning structures. While simply using the following structures does not constitute a true "cooperative learning" approach, these structures provide students with the opportunity to become actively engaged in their learning as well as providing opportunity for group processing of the subject matter. For more information on the Cooperative Learning approach as well as on these and other cooperative learning activities refer to the following websites (available at time of printing): http://www.utexas.edu/academic/diia/research/projects/hewlett/cooperative. php or http://edtech.kennesaw.edu/intech/cooperativelearning.htm

Quiz-Quiz-Trade©

This activity is often used after several lessons have been covered or at the **end of a topic** or unit to review what has been covered in class. Questions and answers, based on the information from the lessons, are written on index cards or pieces of paper.

<u>Preparation</u>: To set this up, the teacher has to create a set of question and answer cards on the material that was covered. (Alternatively, students can create the cards). You need at least one of these cards per student. It's good to have extras. Early on in a unit, you may need to make duplicate cards to ensure each student has a card.

<u>Process</u>: This is a partner activity and requires students move around the classroom. (See Think-Pair-Share for cues to help students decide who goes first).

To start the Quiz Quiz Trade, hand out one card to each student, so that each student has a question and the answer. Then ask all students to stand up and partner with another student. In each pair:

- QUIZ: Student #1 quizzes Student #2. If Student #2 answers correctly, Student #1 gives positive feedback. If Student #2 answers incorrectly, Student #1 says "It's okay" and provides the correct answer.
- QUIZ: Then Student #2 quizzes Student #1.
- TRADE: After they both quiz each other with their questions, they switch/trade their questions and go on to pair up with someone else. This process is repeated at least 5 times and then students return to their places.

Tea Party

This is a modification of the Quiz-Quiz-Trade activity. It is used as a **pre-instructional strategy** to familiarize students with the upcoming content.

<u>Preparation</u>: To set this up, the teacher has to create a set of question and answer cards on the material that will be covered.

<u>Process</u>: Students are provided with the question/ answer cards before they have covered the material in class.

They pair up as in the Quiz-Quiz-Trade activity and each student takes a turn providing their partner with the information contained on the card (i.e., the content on the card provides the "small talk" that takes place in a party setting).

After each partner has shared their information, they trade cards and partner with someone else. The "small talk" continues for a preset amount of time or until all students have heard and/or read most of the cards.

At this point the teacher can retrieve the cards or leave them with the students so they can use the information in the lesson. For example, as the teacher is teaching the lesson, using preplanned questions she can solicit the information from students that is contained on the cards. In this way, the students play a more active role in the process.

Think-Pair-Share

This is a very straight forward strategy that allows students to engage in individual and small-group thinking before they are asked to answer questions in front of the whole class. The result is that student answers are more detailed and accurate.

The Think-Pair-Share strategy can be used:

- before the topic is introduced to assess how much students already know,
- to remind students of material already covered,
- or to get students thinking about the topic.

T-P-S can also be used at anytime to check for understanding, to break up long periods of sustained activity, or whenever it is helpful to share ideas.

Process:

- 1. The teacher poses a question to students and gives them some time to independently think of their answer (usually 30 to 60 seconds).
- 2. After students have had time to think of their answer, they partner with a nearby student and discuss their responses or ideas to the questions or problem that was posed.
- 3. During the discussion, students have chance to verbalize their understanding, confirm what they understand, or determine what they do not understand.
- 4. There are three variations to this procedure:
 - the teacher may set time limits for each student to talk while the partner listens;
 - the teacher may have students write their thoughts down before they discuss with their partner (these can be collected);
 - the teacher can assign or vary partners to keep students from interacting with the same students or to ensure all students excluded by their peers.
- 5. After students have discussed their thoughts/ ideas with their partner, they can be asked to share with the whole class. Students could also be asked to share something interesting that their partner said that increased their understanding or appreciation of the topic/issue.

<u>Tip</u>: To ensure little time is lost as students decide who will begin the sharing, the teacher can use a variety of cues to help them decide. For example the teacher could say: "the tallest person will start", "the person with the most/least jewelry on will start", "the person with the longest/shortest hair will start", "the youngest/oldest person will start", etc.

For more information on how this strategy can be modified and implemented in a variety of subject areas, refer to http://olc.spsd.sk.ca/DE/PD/instr/strats/think/.

Two-minute Review

This is a variation of the Think-Pair-Share strategy and provides students opportunity to **process new information**.

<u>Process</u>: To use this approach, stop any time during a lecture or discussion and allow teams or pairs three minutes to review what has been said with their group.

Partner approach: Teachers could set this up by saying "turn to the student next to you; each of you take 1 minute to review what we just discussed for the past 10 minutes; assume your partner was out of the room and missed what we talked about (or wrote notes on); summarize the information; your partner will listen to you and when it is their turn they will also summarize, including anything you left out; I'll announce when 1 minute has passed and when to switch". (See Think-Pair-Share for cues to help students decide who goes first).

Small group approach: Another way to use this method is to arrange students in groups of 3 or 4. When the two-minute (or three for groups of 3) review starts, group members can ask a clarifying question to the other members or answer questions of others. (e.g., after discussing a multiple step process like the water cycle, students can form teams and review the process or ask clarifying questions.)

Numbered Heads

Process:

- The teacher assigns student to a team of four.
- Each member of the team is given a number of 1 through 4. The team is given a question to answer.
- The team works together to answer the question ensuring that all members of the team know the answer and can verbally answer the question.
- The teacher calls out a number (e.g., "number three") and each student with #3 is required to give the answer. The teacher can vary which "number" answers from each group.

Inside-Outside Circle

In this Cooperative Learning activity students are divided into two groups. One group (minimum 3 students) forms an inside circle and the second group forms a circle around them (the outside circle). The strategy is used to encourage discussion between the students.

Process:

- The teacher poses a question, which the students are to discuss, brainstorm about, etc.
- Students think about how they will respond to the question and then the person on the inside of the circle tells the person on the outside of the circle their response. Once they finish sharing they say "Pass". Then the person on the outside shares their ideas, or extends the inside person's comments.
- Then (at the teacher's direction) the outside circle rotates one position to the left or right. In this way the students will have a new person to discuss the same (or a different) question with.

K-W-L Chart

This method can be used to introduce a topic, ascertain what students' already know about a topic, or to activate students' prior knowledge, etc.

This can be used as a whole class activity (i.e., with the teacher or student recording what the students volunteer in a chart on the board) or individually as students complete the chart themselves.

<u>Process</u>: Either draw the following chart on the board, ask students create the chart in their notebooks, or print a copy for students to use:

K	W	L
WHAT I ALREADY KNOW ABOUT THE TOPIC	WHAT I WANT TO KNOW (OR WON- DER ABOUT) THE TOPIC	WHAT I LEARNED ABOUT THE TOPIC

- To activate students' prior knowledge, begin by asking them what they already *Know* about the topic and list it in the appropriate column. This can be followed by having students share what they Know with the class or with a partner.
- To create interest or anticipation in the new topic, then have them identify questions they have on the topic, items they would like clarified, etc. (i.e., *Want* to know)
- After the topic has been discussed/completed, students return to the chart and record what they have *Learned* and compare this with the other two columns; did they learn anything new? Were their questions answered?

This strategy works best for research projects and for activities where students will be reading on their own. It is also a good strategy to use to introduce a topic.

Jig Saw

This strategy promotes sharing and understanding of ideas and textual material.

<u>Preparation</u>: In this strategy the teacher divides a project, piece of reading (e.g., an article), or other activity, into 3 to 5 parts.

<u>Process</u>: Arrange students in groups of 3 to 5 depending on the class size and the project they are undertaking. This is their **Home Group**. Some groups may have duplicate numbers if there is an uneven number of students in the class. Each student in each **Home group** is assigned a number: 1, 2, 3, 4, or 5.

Expert Group work: Reorganize the students with the same number reassemble into Expert Groups. The students gather in their Expert Groups to process or read selections specific to the assigned topic. Students are to read, recall, reread, take notes, construct graphic organizers for the main ideas and details, and create any visuals they could use to teach others about the topic. The members of the Expert Group work to become "experts" on that topic/aspect.

• For example, if an article had four main sections, home groups of 4 would be created. Each member of the group would be assigned a section of the article corresponding to their number. Expert groups are formed in which all members will read the section, discuss it, ensure they all understand it, create notes, examples, etc. to ensure they understand it completely. The time devoted to this will depend on the difficulty and complexity of the article.

Reporting to the Home Group: After the expert group members have read, summarized, and have a complete understanding of the information, they return to their Home Group. The #1 Experts teach the Home Group about the topic/ section they were assigned; then #2, #3, #4, etc, Experts teach the group about the topics they were assigned.

After all the "experts" have finished teaching the group, the home group will have all the detail and information on the topic as if they had completed the assignment individually.

Refer to http://www.jigsaw.org/steps.htm or http://olc.spsd.sk.ca/DE/PD/instr/strats/jigsaw/_ for more information on how to make the most effective use of this strategy.

Three-Step Interview

Three-step interviews can be used as an **introductory activity** or as a strategy to **explore concepts in depth**. It is a strategy that is very effective when students are solving problems that have no specific right answers.

This strategy helps students personalize their learning and listen to and appreciate the ideas and thinking of others. The "interviewer" has to engage in active listening and then paraphrase the comments of the "interviewee".

Process:

- 1. In step one the teacher presents an issue or topic about which varying opinions exist and poses several questions for the class to address.
- 2. Step two, one of the students assumes the role of the interviewer and the other becomes the interviewee. The interviewer asks questions of the interviewee to elicit their views or ideas on the issue/topic, within a specified time period. The interviewer paraphrases the key points and significant details that arise.
- 3. Step three, after the first interview has been completed, the students' roles are switched.
 - Example: after viewing a video on an environmental issue, interviews can be conducted to elicit student understanding or views.
 - Example: after reading about or discussing a concept or issue, students could engage in the interview process to clarify their understanding.

Extension: Each pair of students can team up with another pair to discuss each other's ideas and to share interesting points that were raised.

After each student has had a turn, the pairs can be invited to share points that they found interesting with the class. After all interviews have been done, the class writes a summary report of the interview results. This could be done individually or as a whole group activity.

Roundtable

The Roundtable is a useful strategy for brainstorming, reviewing, or practicing a skill.

Process:

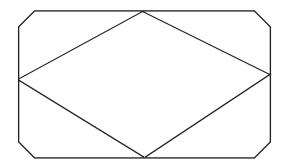
- Students are arranged in a group of 4 to 6. Each group is provided with a single sheet of paper and pencil. The teacher poses a question or provides a starting point.
- Students take turns responding to the question or problem by stating their ideas aloud as they write them on the paper. It is important that the ideas be vocalized for several reasons:
 - silence in a setting like this is boring;
 - the other team members are able to reflect on the thoughts of the other students;
 - greater variety of responses will result because teammates learn immediately that someone has come up with an idea that they might have been thinking of; and
 - by hearing the responses said aloud students do not have to waste valuable brainstorming time by reading the previous ideas on the page.
- Students continue to pass around the paper until time expires or until a group runs out of answers. Team members are encouraged not to skip turns. However, if their thoughts are at a standstill, they are allowed to "Pass".

Sample roundtable activity: A photo or an illustration of a person singing in a choir could be displayed. One student draws or writes a reaction or ideas about the photo and then passes the paper to other members of the team for them to write their reaction.

Roundtable is most effective when used in a carefully sequenced series of activities. The brainstorming can reinforce ideas from the readings or can be used to set the stage for upcoming discussions. Multiple answers encourage creativity and deeper thinking among the team members.

Place Mat Roundtable

The Place Mat version of Roundtable involves the use of graphic organizer on which each member of a group records his ideas in a corner related to a central idea. The process of exploration is similar to the basic Roundtable format.



Round Robin Brainstorming

Process:

- The class is divided into small groups of 4 to 6 students per group with one person appointed as the recorder. The teacher poses a question with many possible answers and students are given time to think about answers.
- After the "think time", members of the team share responses with one another in round robin style. The recorder writes down all the responses or reactions of the group members.

- The person to the left of the recorder gives their response and the recorder writes it down. This is similar to Roundtable except that one person records the responses.
- Each person in the group in order gives a response until time expires.

Sample roundtable activity: Students could be asked to list reasons why people recycle and try to reduce waste.

Appendix J – Suggested Instructional Strategies

Authentic Experiences

- are real life learning experiences that require careful planning
- factors such as safety, liability, weather, transportation costs, time and availability have to be considered
- may include field trips, school visitations by outside resource people, surveys, and field observations

Brainstorming

- a process of rapidly generating ideas or responses
- all contributions are accepted without judgement or comment (this includes nods of agreement) and without editing the words of the contributor (this includes "you mean to say ..., or this is the same as ...)
- a means of extending boundaries and encouraging creative ideas
- a means of quickly getting a wide range of ideas on a topic or issue
- can be used as a precursor to refining or categorizing ideas/responses
- is intended to capitalize on the varied experiences, knowledge, and ideas of the group
- can be playful with zany ideas encouraged and accepted

Computer-Assisted Instruction

- an instructional mode which incorporates the computer into the lesson plan
- can include word processing, tutorial, problem solving, critical thinking, creativity, simulation
- may be an independent or cooperative small group learning

- may be appropriate for individualizing instruction
- fosters active involvement
- allows for independent and collaborative decision making appropriate for programmed instruction

Conferencing

- occurs when teachers meet with individual or small groups of students to discuss ideas about learning activities
- encourages students to talk about their work in a non-threatening low-risk environment where points of view are shared and respected
- allows for an open exchange of ideas between the teacher and the learner
- teachers can guide students and provide feedback
- encourages students to reflect on their learning, engage in self-assessment and make decisions on how to approach tasks
- is an appropriate setting for encouraging independence and promoting self-confidence

Cooperative Small Group Learning

- an approach to organizing classroom activity so that students can work collaboratively and build on one another's strengths and ideas
- group members share clearly defined roles and are interdependent in achieving the main goal
- students learn the importance of respecting individual views and maintaining group harmony
- students must be working towards a common goal
- success at achieving the goal depends on the individual learning of all group members

- the teacher's role is primarily that of facilitator in guiding students as social groups and learning teams as they engage in activities such as identifying problems, generating solutions and practicing skills
- successful use of this method requires professional learning and practice

Demonstrations

- can provide verbal and non-verbal information, techniques and procedures
- can illustrate the end product of a process
- can provide a model for reproducing a procedure or creating a product
- can involve the collection and organization of materials
- allow students to receive information through tactile and visual means

Explicit Teaching

- direct telling
- making statements
- giving information or directions
- explaining procedures
- is largely teacher-centred
- can be large group or small group
- can be used to motivate the learner
- may stimulate reflection
- can challenge the imagination
- may develop curiosity and a sense of inquiry
- may include teacher talk; mini-lessons; instruction giving

Field Trips

- involve teaching/learning activities at a site other than the classroom
- involve activities that are appropriate for learning outcomes
- require careful planning in order to make the link to learning outcomes
- should spark student interest, discussion, questioning
- may provide authentic learning opportunities
- may involve application of previous knowledge or acquisition of new knowledge
- should involve follow up such as reports, discussions, and/or evaluation
- reflect the real world and put learning in the context of the community
- broaden the student's view

Guided Practice

- can be individual, student centred and needs based
- may be small group
- used to monitor student performance and practices (e.g., signs of respect, appropriate behaviour)

Inquiry

- elements of inquiry include thinking, reflecting, developing relevant questions and planning appropriate strategies for generating answers and explanations
- allows students to experience and acquire processes through which they can gather information about the world in a variety of ways from a variety of sources
- allows for a high level of interaction among the learner, teacher, the area of study, available resources and the learning environment

- allows students to act upon their curiosity and interests
- encourages students to formulate questions and analyse situations/problems/information
- calls upon prior learning
- encourages hypothesis development and testing (new questions and hypotheses often emerge as the inquiry continues)
- students make inferences and propose solutions
- students realize that there is often more than one answer to a question or more than one solution to a problem

Interviewing

- involves individuals, pairs or small groups collecting information from peers, younger students, older students, and adults
- involves focused thought and active thinking to develop questions and explore ideas
- requires interpersonal and listening skills; the student must listen respectfully, react to, and interpret the views and experiences of others
- uses language to articulate and clarify one's thoughts, feelings, and ideas
- allows exchange of ideas, increased understanding and new awareness of a previous knowledge
- involves follow up activities

Personal or Self-reflection/Journaling

- allows individuals to think about their level of knowledge, their beliefs and values
- facilitates personal goal setting and planning
- supports privacy
- respects the personal quality and uniqueness of the individual
- allows students to reflect on what they have learned or are about to learn

 allows students to pose questions and react to learning experiences

Problem Solving

- application of knowledge, skills, ideas, resources and processes to generate one or many solutions to a problem
- may follow the scientific method
- can be a practical skill
- may include strategies such as trial and error, brainstorming, What ifII suppose, attribute listing, idea check list and imaging

Projects

- teachers should provide examples of any projects required and clearly discuss all guidelines
- include assigned tasks that provide an opportunity for all learners to consolidate/ synthesize learning from a number of disciplines or experiences
- usually involves learners, alone or in small groups, working on a task for an extended time period (the actual time frame may depend to some degree on the ages of the learners involved), usually to produce a tangible product such as a model, a demonstration, a report or a presentation
- may be used to relate knowledge to their own experiences and/or to the broader community
- may involve research strategies
- usually involves extending/enriching/reinforcing learning
- should be focused (e.g., subject matter concept, interdisciplinary theme, action projects)
- should include clearly defined task descriptions such as: interview, compare opinions, make a model, find contrasting views on, create a dramatic presentation

- should include a criteria for planning and evaluation
- students should clearly understand the requirements of the project
- should include clear time lines and ongoing progress reports

Questioning

- can be used to diagnose recall and comprehension skills
- can be convergent and/or factual
- may draw on prior learning experience
- can determine the extent to which lesson outcomes are being achieved
- provides practice
- aids retention of information or processes
- stimulates thinking
- encourages expression
- can be empirical
- can be conceptual

Role Play

- is the spontaneous or practiced response to a given situation or theme where the learner attempts to speak, feel, behave like the character they portray
- is designed to illustrate situations in which the behaviour of individuals is the critical factor
- can be part of a game, dramatic play or simulation activity
- is an approach to addressing interpersonal problems and practicing social and communication skills
- allows for high level of student engagement

- promotes independent and self-determined behaviour
- promotes increased understanding of the views, positions and feelings of others
- facilitates attitudinal and behavioral change
- encourages cooperation and sharing
- can be used to resolve decision-making dilemmas, resolve conflict, determine appropriate behavioral responses
- teachers must define the problem situation and problem clearly as well as give very clear instructions

Simulation

- allows for types of experiments/activities that cannot take place in the real environment
- an artificial problem situation or event is presented which represents some aspect of reality
- · removes risk and reduces safety considerations
- the level of complexity is purposefully reduced so that students may become directly involved with underlying concepts
- may involve the use of models, game formats, structured role play or an interactive video or computer program

Appendix K – Sample Rubrics

Concepts in Grade 1 Religious Education Ongoing Assessment Sample Student Checklist

Name		Date					
Teacher		School					
Understanding of Concepts							
	Mastering (M)	Developing (D)	Beginning (B)	Comments			
Can identify visuals from a selection as sacred or special							
Can connect visuals from a selection to text details							
Can discuss symbols and places with other students or teacher							

Engagement in Learning

Lingagement in Learning				
	Mastering (M)	Developing (D)	Beginning (B)	Comments
Appears attentive and enjoys hearing selections from characters				
Can draw conclusions based on a text (e.g., comparison/contrast)				
Can recognize unique and similar qualities of sacred symbols and places				
Can extend ideas from a text (e.g., question, relate to own experiences)				
Chooses to engage with RE materials independently				

While it is important to monitor the affective domain to plan instruction, this development is not meant to be rated (i.e., scored) and used in reporting purposes.

Concepts in Grade 1 Religious Education Ongoing Assessment Sample Class Checklist

	Unde	erstandi Concept	ng of s	E	Engagement in Activities				Comments
Student Name	Can identify visuals from a selection as sacred or special	Can connect visuals from a selection to text details	Can discuss symbols and places with other students or teacher	Appears attentive and enjoys hearing selections from characters	Can draw conclusions based on a text (e.g., comparison/contrast)	Can recognize unique and similar qualities of sacred symbols and places	Can extend ideas from a text (e.g., question, relate to own experiences)	Chooses to engage with RE materials independently	
Master	ing (M)		Develo	ping (E))	Begir	ning (B	3)	

Small Group Work – Individual Sample Self-Assessment

• Student's own description of his/her participation in or contributions to an activity

Na	me:	Yes	A little	No
1.	I help to keep the discussion going.			
2.	I ask others to help keep the discussion going			
3.	I ask questions in my group when I need help.			
4.	I explain my answers when others ask me for help.			
5.	I listen carefully to what others say.			
6.	Describe ways you help your group.			

Small Group Work – Group Sample Self-Assessment

- Group's own description of working together
- Can be completed independently (1 per student) or cooperatively (1 per group)

Cut out each sentence and glue it into the section that best describes how your group worked together.

1.	We take turns speaking.	5. Everyone gets to participate.
2.	Everyone listens even if we don't agree.	6. We encourage each other.
3.	We speak kindly to each other.	7. We solve problems together.
4.	We make decisions together.	8. We ask for help when we need it.

SECTION 4: APPENDICES

Name:	Group:
Always	Most of the time
Sometimes	Hardly at all

Section 4 - Resources

Authorized Resources

Come Along With Me (CD-ROM, teacher's resource, poster pack)
Many Ways by Shelly Rotner and Sheila M. Kelly (Millbrook)
The Beginners Bible (Zonderkidz)

Supplementary Resources

Tale Spinners (National Film Board DVD series)

Suggested Teacher Resources

Buller, Laura (2005) A Faith Like Mine. New York: DK Publishing

Breuilly, Elizabeth, O'Brien, Joanne and Palmer, Martin (1997) *Religions of the World: The Illustrated Guide to Origins, Beliefs, Traditions and Festivals.* New York: Ferleigh Books

Ingham, Michael (1997) Mansions of the Spirit: The Gospel in a Multi-Faith World. Toronto: Anglican Book Centre

Nord, Warren A. and Haynes, Charles C. (1998) *Taking Religion Seriously Across the Curriculum*. Alexandria, VA: ASCD

Scott, Susan L. (1999) Stories in my Neighbour's Faith. Toronto: United Church Publishing House

Wright, Andrew and Brandon, Ann-Marie (2000) Learning to Teach Religious Education in the Secondary School. New York: Routledge Falmer

Bibliography

- Ashton, Elizabeth (2000) Religious Education in the Early Years. London: Routledge
- "The Centre for Inclusive Education", (2008) University of Western Ontario [online] http://www.edu.uwo.ca/Inclusive_Education/index.asp
- Cowhey, Mary (2006) Black Ants and Buddhists: Thinking Critically and Teaching Differently in the Primary Grades. Portland, Maine: Stenhouse Publishers
- "The Evaluation of Students in the Classroom: A Handbook and Policy Guide" (1990) Department of Education, Government of Newfoundland and Labrador
- Groome, Thomas H. (1991) Sharing Faith, A Comprehensive Approach to Religious Education and Pastoral Ministry. San Francisco: Harper
- Hanley, Susan (1994) "On Constructivism" [online] http://www.inform.umd.edu/UMS+State/UMD-Projects/MCTP/Essays/Constructivism.txt Maryland Collaborative for Teacher Education
- Hull, John M. (1984) "Religious Education in a Pluralistic Society", *Studies in Religion and Education*. London: Falmer Press
- "Independent Together: Supporting the Multilevel Learning Community" (2003) Department of Education, Government of Manitoba
- Nord, Warren A. and Haynes, Charles C. (1998) *Taking Religion Seriously Across the Curriculum*. Alexandria, VA: ASCD
- Stackhouse, M. (1984) *Creeds, Society and Human Rights*. Grand Rapids, Michigan: W. B. Eerdmans Publishing Co.
- Watson, Barbara (1993) The Effective Teaching of Religious Education. New York: Longman Publishing

September 2016 ISBN: 978-1-55146-606-4