Province of Newfoundland and Labrador



Report on the Program Expenditures and Revenues of the Consolidated Revenue Fund

FOR THE YEAR ENDED MARCH 31, 2018






Province of Newfoundland and Labrador

Report on the Program Expenditures and Revenues Of the Consolidated Revenue Fund

For The Year Ended 31 March 2018







June 28, 2018

The Honourable Perry Trimper, M.H.A. Speaker House of Assembly

Dear Colleague:

I am pleased to provide to you the Report on the Program Expenditures and Revenues of the Consolidated Revenue Fund for the fiscal year ended 31 March 2018. This report presents the actual total budgetary contribution (requirement) of the Consolidated Revenue Fund and is prepared on a basis consistent with the Estimates previously presented to the House of Assembly.

Yours sincerely,

Honourable TOM OSBORNE Minister of Finance and President of Treasury Board





Table of Contents

	Page No.
INTRODUCTION	1
STATEMENTS:	
Statement of Budgetary Contribution (Requirement)	3
Statement of Provincial and Federal Revenue by Department	4
Notes to Statement of Provincial and Federal Revenue by Department	5
Statement of Expenditure and Related Revenue by Department – Current Account	6
Statement of Expenditure and Related Revenue by Department – Capital Account	7
Notes to Statements of Expenditure and Related Revenue by Department	8
Statement of Related Revenue by Source – Provincial Related Revenue	11
Statement of Related Revenue by Source – Federal Related Revenue	12
Statement of Unexpended Balances of Appropriations by Department	13
Statement of Unexpended Balances of Appropriations by Type	14
DEPARTMENTAL STATEMENTS OF EXPENDITURE AND RELATED REVENUE:	
General Government Sector and Legislative Branch	
General Government Sector	45
- Consolidated Fund Services	15
- Executive Council	21
- Finance	35
- Government Purchasing	43
- Public Service Commission	45
- Service Newfoundland and Labrador	47
- Transportation and Works	58
Legislative Sector	70
- Legislature	78
Resource Sector	0.7
- Advanced Education, Skills and Labour	87
- Fisheries and Land Resources	100
- Natural Resources	118
- Tourism, Culture, Industry and Innovation Social Sector	125
	127
- Children, Seniors and Social Development	137
- Education and Early Childhood Development	142
- Health and Community Services	152
- Justice and Public Safety	158
- Municipal Affairs and Environment	171
- Newfoundland and Labrador Housing Corporation	184
Contingency Reserve	106
- Contingency Reserve SCHEDULES:	186
Provincial and Federal Revenue – Schedule 1	188
Notes to Schedule of Provincial and Federal Revenue	192
Net Capital Expenditure Summarized – Schedule 2	192
Net Capital Experiuture Surfillianzeu – Schedule Z	194



INTRODUCTION

Details on the actual revenues and expenditures of the Consolidated Revenue Fund as at 31 March 2018 are provided in the statements, schedules and notes included within this report. In accordance with the requirements of the *Financial Administration Act*, this report is prepared by the Comptroller General of Finance using the modified cash basis of accounting and is not subject to an audit opinion. This is the same basis used to prepare the budgeted appropriations and revenues as per Government's Estimates presented to the House of Assembly. Budgeted amounts as per the Estimates have also been presented for comparative purposes. This report shows the actual overall budgetary contribution (requirement) of the Consolidated Revenue Fund as at 31 March 2018 and not the accrual based consolidated results.

The Consolidated Revenue Fund, pursuant to the *Financial Administration Act*, is comprised of all public money over which the Legislature has power of appropriation, excepting money that is otherwise specially disposed of by the Legislature. Such public money is to be appropriated to the public service of the Province by the Legislature, the expenditure of which is assigned to the various Government departments. Pursuant to the *Executive Council Act*, the overall responsibility for a department's programs and administration lies with the minister of that department, while the deputy minister has responsibility for payments of public money from the appropriations assigned by the House of Assembly to a department (Head of Expenditure) as per the *Financial Administration Act*.

The deputy ministers responsible for the administration of their respective departments as at 31 March 2018 are indicated in the Departmental Statements of Expenditure and Related Revenue included in this report. These deputy ministers were requested to sign a Statement of Confirmation which states "I hereby certify to the best of my knowledge and belief that the attached departmental statements of expenditure and related revenue for the fiscal year ended 31 March 2018 for the head (or sub-head) of expenditure for which I am responsible are presented correctly in all material aspects. Any known significant adjustments or errors as of the date below (8 June 2018) are noted below." All deputy ministers, or their representative in their absence, have signed the noted Statement of Confirmation.

The statements, schedules and notes presented are based on information recorded in Government's Financial Management System (FMS), supplemented by information provided by departments relating to the 2017-18 fiscal year as of 8 June 2018, the completion date of this report. Any significant adjustments affecting the revenues and expenditures presented herein which may be identified subsequent to this completion date will be reflected in the appropriate schedule in the audited Public Accounts Consolidated Financial Statements.

The accrual based consolidated summary financial statements of the Province, including Crown Corporations, Boards and Authorities may be found in the audited Public Accounts which will be released at a later date. For all accrual based information related specifically to the Consolidated Revenue Fund, please refer to the supplementary information included in the Public Accounts.

The Report on the Program Expenditures and Revenues of the Consolidated Revenue Fund is also available on the Internet at: http://www.fin.gov.nl.ca/fin/public accounts/index.html.

This Page Intentionally Left Blank.

Statement of Budgetary Contribution (Requirement) for the year ended 31 March 2018 with comparative figures for 2017

	Actuals	Original Estimates	Actuals
	2018	2018	2017
	(\$000)	(\$000)	(\$000)
BUDGETARY CONTRIBUTION			
Provincial and Federal Revenues	5,843,105	5,897,426	6,147,481
CURRENT ACCOUNT:			
Gross Expenditure	7,074,677	7,189,962	7,057,198
Related revenue	(447,496)	(446,302)	(430,906)
Net Expenditure	(6,627,181)	(6,743,660)	(6,626,292)
CAPITAL ACCOUNT:			
Gross Expenditure	1,489,892	1,074,315	1,255,738
Related revenue	(265,655)	(272,715)	(79,155)
Net Expenditure	_(1,224,237)	(801,600)	(1,176,583)
Total: Net Current and Capital Expenditures	7,851,418	7,545,260	7,802,875
Other:			
Contingency Reserve (Note 1)		25,000	
TOTAL CASH REQUIREMENT - BUDGETARY (Note 2)	(2,008,313)	(1,672,834)	(1,655,394)

Notes:

- 1. Contingency Reserve represents an appropriation for unforeseen expenditures arising during the year. Pursuant to the provisions of the Supply Act, \$18.4 million of the amount provided was transferred to departments.
- 2. The estimated total Budgetary Requirement of \$1,672.8 million as per the Original Estimates for 2017-18 was subsequently revised to a Budgetary Requirement of \$1,998.4 million as per the 2017-18 Revised figures presented in the 2018-19 Estimates.
- 3. In addition to the Budgetary Cash Requirement of \$2,008.3 million noted above, there were additional cash outflows of \$43.5 million for the year associated with non-budgetary transactions (eg. debt retirement), resulting in a total borrowing requirement of \$2,051.8 million. This compares to the original estimate for total cash requirement of \$1,716.8 million as shown in Statement I of the 2017-18 Estimates (subsequently revised to \$2,042.3 million as per the 2017-18 Revised figures in the 2018-19 Estimates). See Note 4 in "Notes to Statements of Expenditure and Related Revenue".
- 4. Certain of the 31 March 2017 statement figures and related schedules have been restated to be consistent with the 31 March 2018 statement presentation.

Statement of Provincial and Federal Revenue by Department for the year ended 31 March 2018 with comparative figures for 2017

Command Associat Developes		
Current Account Revenue		
Department	2018	2017
	(\$000)	(\$000)
General Government Sector and Legislative Branch:		
Finance	4,702,293	4,878,386
Service NL	138,487	141,728
Sub-total	4,840,780	5,020,114
Resource Sector:		
Fisheries and Land Resources	11,822	12,519
Natural Resources	973,360	1,099,657
Tourism, Culture, Industry and Innovation	2,672	2,590
Sub-total	987,854	1,114,766
Social Sector:		
Justice and Public Safety	13,482	11,706
Municipal Affairs and Environment	989	895
Sub-total	14,471	12,601
Total	5,843,105	6,147,481

See "Notes to Statement of Provincial and Federal Revenue by Department."

NOTES TO STATEMENT OF PROVINCIAL AND FEDERAL REVENUE BY DEPARTMENT

1. Current Account Revenue

Revenues which are generally derived as a result of statutory requirements which specify the amount to be paid to the Province. See Schedule 1 - "Provincial and Federal Revenue" for further details.

2. Comparatives

Certain of the 31 March 2017 statement figures and related schedules have been restated to be consistent with the 31 March 2018 statement presentation.

3. Tax Expenditures

The following provides information on tax expenditures included within the Budgetary Contribution (Requirement) for 2017-18. Tax expenditures include exemptions, deductions, rebates, deferrals and credits to tax revenues. While these tax expenditures reduce tax revenue, they are also a means to facilitate the advancement of various economic, social and other public policy objectives. The estimated tax expenditures as per Appendix I of the 2017-18 Estimates are also presented for comparative purposes.

		Original
	Actuals	Estimates
	(\$000)	(\$000)
Personal income tax		
Corporate income tax	147.9	147.2
Harmonized sales tax	106.6	100.0
Gasoline tax	17.8	25.3
Tobacco tax	18.4	14.0
Total	1.9	1.8
	292.6	288.3

Statement of Expenditure and Related Revenue by Department
Current Account
for the year ended 31 March 2018
with comparative figures for 2017

Expenditure and Related Revenue

Department	Expenditure (Actual)	Related Revenue (Actual)	Net Expenditure (Actual)	Net Expenditure (Estimates - Amended)	Net Expenditure (Actual 2017)
	(\$000)	(\$000)	(\$000)	(\$000)	(\$000)
General Government Sector and Legislative Branch:					
General Government Sector:					
Consolidated Fund Services	960,853	66,738	894,115	945,973	941,495
Executive Council	83,623	1,661	81,962	85,818	82,769
Finance	92,256	11,185	81,071	84,180	83,088
Government Purchasing	1,656	109	1,547	1,884	1,621
Public Service Commission	2,443	-	2,443	2,567	2,569
Service NL	36,723	8,644	28,079	26,062	25,912
Transportation and Works	321,824	25,176	296,648	327,599	330,440
Legislative Branch:					
Legislature	21,900	43	21,857	24,268	22,898
Sub-total	1,521,278	113,556	1,407,722	1,498,351	1,490,792
Resource Sector					
Advanced Education, Skills and Labour	817,623	152,101	665,522	674,377	688,524
Fisheries and Land Resources	85,159	8,304	76,855	72,306	70,444
Natural Resources	29,360	8,533	20,827	21,804	23,871
Tourism, Culture, Industry and Innovation	91,551	5,115	86,436	87,754	88,224
Sub-total	1,023,693	174,053	849,640	856,241	871,063
Social Sector:					
Children, Seniors and Social Development	177,480	20,727	156,753	167,021	154,119
Education and Early Childhood Development	788,367	12,642	775,725	801,919	784,562
Health and Community Services	3,044,579	34,074	3,010,505	3,002,811	2,955,569
Justice and Public Safety	260,095	14,538	245,557	245,998	232,571
Municipal Affairs and Environment	218,271	77,906	140,365	179,045	116,282
Newfoundland and Labrador Housing Corporation	40,914	-	40,914	40,914	21,334
Sub-Total	4,529,706	159,887	4,369,819	4,437,708	4,264,437
			, ,	, - ,	, - , -
Total Departments	7,074,677	447,496	6,627,181	6,792,300	6,626,292
Contingency Reserve		<u>-</u>	<u> </u>	6,650	
Total	7,074,677	447,496	6,627,181	6,798,950	6,626,292

See "Notes to Statements of Expenditure and Related Revenue by Department."

Statement of Expenditure and Related Revenue by Department
Capital Account
for the year ended 31 March 2018
with comparative figures for 2017

Expenditure and Related Revenue

				Net	Net
		Related	_ Net		Expenditure
B	Expenditure	Revenue	Expenditure	(Estimates -	(Actual
Department	(Actual)	(Actual)	(Actual)	Amended)	2017)
	(\$000)	(\$000)	(\$000)	(\$000)	(\$000)
General Government Sector and Legislative Branch:					
Consolidated Fund Services	649,267	-	649,267	239	(1,665)
Executive Council	10,297	-	10,297	13,554	9,359
Finance	-	2,992	(2,992)	3,937	(1,451)
Service NL	80	90	(10)	56	278
Transportation and Works	140,999	25,752	115,247	178,164	62,218
Sub-total	800,643	28,834	771,809	195,950	68,739
Resource Sector:					
Advanced Education, Skills and Labour	39,707	5,762	33,945	27,352	(4,263)
Fisheries and Land Resources	1,952	1,808	144	4,454	772
Natural Resources	589,915	228,131	361,784	485,400	1,060,034
Tourism, Culture, Industry and Innovation	13,191	1,120	12,071	12,515	26,526
Sub-total	644,765	236,821	407,944	529,721	1,083,069
Social Sector:					
Children, Seniors and Social Development	-	_	-	50	_
Health and Community Services	43,972	_	43,972	44,773	24,409
Justice and Public Safety	459	_	459	763	322
Municipal Affairs and Environment	53	_	53	53	44
Sub-total	44,484	_	44,484	45,639	24,775
		_	· · ·	, , , , , , , , , , , , , , , , , , , ,	<u>, </u>
Total	1,489,892	265,655	1,224,237	771,310	1,176,583

See "Notes to Statements of Expenditure and Related Revenue by Department."

NOTES TO STATEMENTS OF EXPENDITURE AND RELATED REVENUE BY DEPARTMENT

1. Related Revenue

Revenues which are related to or generated by specific expenditure activities of Government are applied against the respective expenditures under the general head of Related Revenue.

2. Statutory and Non-Statutory Expenditure

Certain expenditures of the Province are approved by Statutes other than the annual Supply Acts. These are referred to as statutory expenditures. In contrast, all other expenditures must be approved by the House of Assembly each year and are therefore referred to as non-statutory expenditures.

The following summary shows a breakdown of the total expenditure of the year (Current and Capital Account) into statutory and non-statutory classifications:

STATUTORY EXPENDITURE:

De	กล	rtn	1er	٦t٠
-c	μu		101	и.

	Current	Capital	Total
	(\$000)	(\$000)	(\$000)
Consolidated Fund Services	958,391	649,128	1,607,519
Finance	137	-	137
Legislature	475_		475
Total	959,003	649,128	1,608,131

NON-STATUTORY EXPENDITURE:

	(\$000)
Total current account expenditure	6,115,674
Total capital account expenditure	840,764_
Total expenditure	6,956,438

TOTAL EXPENDITURE:

	(\$000)
Total statutory expenditure	1,608,131
Total non-statutory expenditure	6,956,438
Total	8,564,569

(limp)

NOTES TO STATEMENTS OF EXPENDITURE AND RELATED REVENUE BY DEPARTMENT (continued)

3. Legislative Appropriations and Unexpended Balance

Supply Acts totaling \$7.3 billion to defray expenses of the Public Service for the year ended 31 March 2018 were as follows:

	(أاااال
Supply Act, 2017	4,624.1
Interim Supply Act, 2017	2,703.7_
Total	7,327.8

Non-statutory expenditure for the year totaled approximately \$6.9 billion. Of the \$7.3 billion appropriations made available in respect of expenditure for the year ended 31 March 2018, \$0.4 billion remains unexpended. (See Statement of Unexpended balances of Appropriations by Department and Statement of Unexpended Balances of Appropriations by Expenditure Type for further details.) In compliance with Section 23(1) of the *Financial Administration Act*, balances comprising this amount lapsed.

4. Borrowing Requirements – Budgetary and Total Borrowings

The following summary compares actual amounts for the year ended 31 March 2018 with the budgeted amounts as reported in the 2017-18 Estimates.

	Actual (\$000)	Original <u>Estimates</u> (\$000)	<u>Change</u> (\$000)
Budgetary Contribution (Requirement)	(2,008,313)	(1,672,834)	(335,479)
Non-Budgetary Transactions:			
Debt Retirement:			
Sinking fund contributions	(43,556)	(43,992)	436
Foreign exchange gains (losses)	(371)	-	(371)
Prior year's expenditure cheques	382		382
Total Non-Budgetary Transactions	(43,545)	(43,992)	447
Total Borrowing Contribution (Requirement)	(2,051,858)	(1,716,826)	(335,032)

NOTES TO STATEMENTS OF EXPENDITURE AND RELATED REVENUE BY DEPARTMENT (continued)

5. Change in Government Structure

Under section 5 and 17 of the *Executive Council Act*, government departments were reorganized effective 1 April 2017. Pursuant to Cabinet direction, the new financial structure for the departments commenced for the 2017-18 fiscal year. The comparative figures have been restated to reflect this new departmental structure.

6. Comparative

Certain of the 31 March 2017 statement figures and related schedules have been restated to be consistent with the 31 March 2018 statement presentation.

Statement of Related Revenue by Source Provincial Related Revenue for the year ended 31 March 2018 with comparative figures for 2017

		2018		2017
Department	Current	Capital	Total	Total
	(\$000)	(\$000)	(\$000)	(\$000)
General Government Sector and Legislative Branch:	, ,	, ,	, ,	, ,
General Government Sector:				
Consolidated Fund Services	66,738	-	66,738	20,802
Executive Council	552	-	552	990
Finance	11,185	2,992	14,177	17,404
Government Purchasing	109	-	109	262
Public Service Commission	-	-	-	5
Service NL	8,132	90	8,222	10,438
Transportation and Works	19,160	4	19,164	18,211
Legislative Branch:				
Legislature	43	<u> </u>	43	89
Sub-total	105,919	3,086	109,005	68,201
Resource Sector:				
Advanced Education, Skills and Labour	6,515	-	6,515	8,528
Fisheries and Land Resources	5,726	1,808	7,534	13,351
Natural Resources	8,533	228,131	236,664	9,789
Tourism, Culture, Industry and Innovation	5,000	<u> </u>	5,000	5,511
Sub-total	25,774	229,939	255,713	37,179
Social Sector:				
Children, Seniors and Social Development	445	-	445	817
Education and Early Childhood Development	1,303	-	1,303	25,741
Health and Community Services	33,042	-	33,042	37,123
Justice and Public Safety	4,776	-	4,776	6,815
Municipal Affairs and Environment	2,849	<u> </u>	2,849	3,992
Sub-total	42,415		42,415	74,488
Total	174,108	233,025	407,133	179,868

Statement of Related Revenue by Source Federal Related Revenue for the year ended 31 March 2018 with comparative figures for 2017

		2018		2017
Department	Current	Capital	Total	Total
	(\$000)	(\$000)	(\$000)	(\$000)
General Government Sector and Legislative Branch:				
Executive Council	1,109	_	1,109	1,109
Service NL	512	_	512	648
Transportation and Works	6,016	25,748	31,764	59,963
Sub-total	7,637	25,748	33,385	61,720
Resource Sector:				
Advanced Education, Skills and Labour	145,586	5,762	151,348	157,991
Fisheries and Land Resources	2,578	-	2,578	6,489
Tourism, Culture, Industry and Innovation	114	1,120	1,234	173
Sub-total	148,278	6,882	155,160	164,653
Social Sector:				
Children, Seniors and Social Development	20,282	-	20,282	16,378
Education and Early Childhood Development	11,339	_	11,339	3,558
Health and Community Services	1,032	_	1,032	2,021
Justice and Public Safety	9,762	-	9,762	10,337
Municipal Affairs and Environment	75,058	<u> </u>	75,058	71,526
Sub-total	117,473	<u>-</u> _	117,473	103,820
Total	273,388	32,630	306,018	330,193

Statement of Unexpended Balances of Appropriations by Department for the year ended 31 March 2018 with comparative figures for 2017

		2018		2017
	Current	Capital		_
Department	Account	Account	Total	Total
	(\$000)	(\$000)	(\$000)	(\$000)
General Government Sector and Legislative Branch:				
General Government Sector:				
Consolidated Fund Services	5,171	-	5,171	10,873
Executive Council	4,350	3,257	7,607	12,819
Finance	5,404	8,165	13,569	27,769
Government Purchasing	535	-	535	348
Public Service Commission	125	-	125	90
Service NL	912	-	912	1,192
Transportation and Works	27,210	62,485	89,695	141,296
Legislative Branch:				
Legislature	2,664	-	2,664	1,991
Sub-total	46,371	73,907	120,278	196,378
Resource Sector:				
Advanced Education, Skills and Labour	11,627	4,490	16,117	24,379
Fisheries and Land Resources	9,124	2,681	11,805	6,706
Natural Resources	1,365	120,485	121,850	250,629
Tourism, Culture, Industry and Innovation	1,911	445	2,356	3,972
Sub-total	24,027	128,101	152,128	285,686
Social Sector:				
Children, Seniors and Social Development	5,804	50	5,854	1,925
Education and Early Childhood Development	17,818	-	17,818	21,218
Health and Community Services	1,062	801	1,863	188
Justice and Public Safety	1,774	303	2,077	1,513
Municipal Affairs and Environment	64,651	_	64,651	62,850
Sub-total	91,109	1,154	92,263	87,694
Total Departments	161,507	203,162	364,669	569,758
Contingency Reserve	6,650	-	6,650	9,942
Total	168,157	203,162	371,319	579,700

Statement of Unexpended Balances of Appropriations by Expenditure Type for the year ended 31 March 2018 with comparative figures for 2017

		2018		2017
	Expenditure	Estimates	Unexpended	Unexpended
Expenditure Type	Actual	Amended	Balance	Balance
	(\$000)	(\$000)	(\$000)	(\$000)
Salaries	572,891	591,140	18,249	36,272
Employee Benefits	75,040	75,693	653	2,712
Transportation and Communications	29,761	34,338	4,577	6,997
Supplies	104,211	111,617	7,406	10,376
Professional Services	508,389	527,383	18,994	38,036
Purchased Services	348,656	417,234	68,578	99,536
Property, Furnishings and Equipment	18,156	21,233	3,077	5,413
Loans, Advances and Investments	624,145	754,651	130,506	256,363
Allowances and Assistance	567,556	585,170	17,614	8,781
Grants and Subsidies	4,103,497	4,198,511	95,014	105,272
Debt Expenses	4,136	4,137	1	<u>-</u>
Total Expenditure Types	6,956,438	7,321,107	364,669	569,758
Contingency Reserve		6,650	6,650	9,942
Total	6,956,438	7,327,757	371,319	579,700

Notes:

- 1. The unexpended balance of appropriations of \$0.4 billion (31 March 2017 \$0.6 billion) noted above represents 5.1% (31 March 2017 7.3%) of the total appropriations approved by the House of Assembly for 2017-18.
- 2. The Expenditure Actual amount for 2017-18 noted above does not include statutory expenditure of \$1.6 billion.

REPORT ON THE PROGRAM EXPENDITURES AND REVENUES OF THE CONSOLIDATED FUND

CONSOLIDATED FUND SERVICES Statement of Expenditure and Related Revenue FOR THE YEAR ENDED 31 MARCH 2018

		Estimates		
	Actual	Amended	Original	
	\$	\$	\$	
SERVICING OF THE PUBLIC DEBT				
INTEREST - STATUTORY				
CURRENT				
1.1.01. TEMPORARY BORROWINGS				
11. Debt Expenses	<u>-</u> .	50,000	50,000	
Total: Temporary Borrowings	<u>-</u>	50,000	50,000	
1.1.02. TREASURY BILLS				
11. Debt Expenses	8,230,250	5,540,100	5,540,100	
Total: Treasury Bills	8,230,250	5,540,100	5,540,100	
•				
1.1.03. DEBENTURES				
11. Debt Expenses	486,570,626	496,145,100	496,145,100	
Total: Debentures	486,570,626	496,145,100	496,145,100	
1.1.04. CANADA PENSION PLAN				
11. Debt Expenses	18,737,306	18,737,300	18,737,300	
Total:Canada Pension Plan	18,737,306	18,737,300	18,737,300	
			<u> </u>	
1.1.05. TEMPORARY INVESTMENTS				
02. Revenue - Provincial	(13,257,165)	(14,400,000)	(14,400,000)	
Total: Temporary Investments	(13,257,165)	(14,400,000)	(14,400,000)	
1.1.06. INTEREST SUBSIDY - CMHC				
02. Revenue - Provincial	(151,429)	(151,400)	(151,400)	
Total: Interest Subsidy - CMHC	(151,429)	(151,400)	(151,400)	
TOTAL: INTEREST - STATUTORY	500,129,588	505,921,100	505,921,100	

REPORT ON THE PROGRAM EXPENDITURES AND REVENUES OF THE CONSOLIDATED FUND

	<u>-</u>	Estima	ites
	Actual	Amended	Original
	\$	\$	\$
SERVICING OF THE PUBLIC DEBT			
RENTAL PURCHASE - NON-STATUTORY			
CAPITAL			
1.2.01. VARIOUS FACILITIES			
11. Debt Expenses	139,404	139,500	139,500
Total: Various Facilities	139,404	139,500	139,500
TOTAL: RENTAL PURCHASE - NON-STATUTORY	139,404	139,500	139,500
LOAN GUARANTEES - STATUTORY (Except Where Specified)			
CURRENT			
1.3.01. GUARANTEE FEES - NON-STATUTORY			
Operating Accounts:			
Professional Services	<u> </u>	50,000	50,000
02. Operating Accounts	<u>-</u>	50,000	50,000
02. Revenue - Provincial	(6,868,036)	(7,115,000)	(7,115,000)
Total: Guarantee Fees - Non-Statutory	(6,868,036)	(7,065,000)	(7,065,000)
CAPITAL			
1.3.02. ISSUES UNDER GUARANTEE			
08. Loans, Advances and Investments	1,316,403	100,000	100,000
02. Revenue - Provincial		(1,000)	(1,000)
Total: Issues Under Guarantee	1,316,403	99,000	99,000
TOTAL: LOAN GUARANTEES - STATUTORY			
(Except Where Specified)	(5,551,633)	(6,966,000)	(6,966,000)

		Estima	ates
	Actual	Amended	Original
	\$	\$	\$
SERVICING OF THE PUBLIC DEBT			
DEBT MANAGEMENT EXPENSES - STATUTORY			
CURRENT			
1.4.01. DISCOUNTS AND COMMISSIONS			
Operating Accounts:			
Professional Services	7,875,000	3,500,000	3,500,000
02. Operating Accounts	7,875,000	3,500,000	3,500,000
11. Debt Expenses	1,490,000	1,000	1,000
02. Revenue - Provincial	(45,564,000)		<u>-</u>
Total: Discounts and Commissions	(36,199,000)	3,501,000	3,501,000
1.4.02. GENERAL EXPENSES			
Operating Accounts:			
Transportation and Communications	-	5,000	5,000
Supplies	-	4,000	4,000
Professional Services	267,442	294,200	294,200
Purchased Services	50,525	70,000	70,000
02. Operating Accounts	317,967	373,200	373,200
Total: General Expenses	317,967	373,200	373,200
TOTAL: DEBT MANAGEMENT EXPENSES - STATUTORY	(35,881,033)	3,874,200	3,874,200
LOANS - STATUTORY			
CAPITAL			
1.5.01. LOANS AND ADVANCES TO GOVERNMENT ENTITIES			
08. Loans, Advances and Investments	647,811,123	<u>-</u> .	
Total: Loans and Advances to Government Entities	647,811,123		
TOTAL: LOANS - STATUTORY	647,811,123	<u>-</u>	
TOTAL: SERVICING OF THE PUBLIC DEBT	1,106,647,449	502,968,800	502,968,800
		· · · · · · · · · · · · · · · · · · ·	,

REPORT ON THE PROGRAM EXPENDITURES AND REVENUES OF THE CONSOLIDATED FUND

	_	Estimates	
_	Actual	Amended	Original
	\$	\$	\$
EMPLOYEE RETIREMENT ARRANGEMENTS			
PENSIONS AND GRATUITIES - STATUTORY (Except Where Specified)			
CURRENT			
2.1.01. CONTRIBUTIONS TO PENSIONS Operating Accounts:			
Employee Benefits	111,891,346	113,430,300	113,430,300
02. Operating Accounts	111,891,346	113,430,300	113,430,300
02. Revenue - Provincial	(810,451)	(960,000)	(960,000)
Total: Contributions to Pensions	111,080,895	112,470,300	112,470,300
2.1.02. EX-GRATIA AND OTHER PAYMENTS - NON-STATUTORY			
01. Salaries	-	5,117,100	46,000,000
Operating Accounts:			
Employee Benefits	2,462,124	2,465,700	2,333,700
02. Operating Accounts	2,462,124	2,465,700	2,333,700
<u>-</u>	2,462,124	7,582,800	48,333,700
02. Revenue - Provincial	(87,307)	(136,600)	(136,600)
Total: Ex-Gratia and Other Payments - Non-Statutory	2,374,817	7,446,200	48,197,100

		Estima	ates
	Actual	Amended	Original
	\$	\$	\$
EMPLOYEE RETIREMENT ARRANGEMENTS			
PENSIONS AND GRATUITIES - STATUTORY (Except Where Specified)			
CURRENT			
2.1.03. PRE 1949 SPECIAL ACTS			
Operating Accounts:			
Employee Benefits	6,154	54,900	54,900
02. Operating Accounts	6,154	54,900	54,900
Total: Pre 1949 Special Acts	6,154	54,900	54,900
TOTAL: PENSIONS AND GRATUITIES - STATUTORY (Except Where Specified)	113,461,866	119,971,400	160,722,300
DEFERRED PENSION CONTRIBUTIONS - STATUTORY			
CURRENT			
2.2.01. DEFERRED PENSION CONTRIBUTIONS - PRINCIPAL			
11. Debt Expenses	63,113,029	63,113,000	63,113,000
Total: Deferred Pension Contributions - Principal	63,113,029	63,113,000	63,113,000
2.2.02. DEFERRED PENSION CONTRIBUTIONS - INTEREST			
11. Debt Expenses	260,159,244	260,159,000	260,159,000
Total: Deferred Pension Contributions - Interest	260,159,244	260,159,000	260,159,000
			<u> </u>
TOTAL: DEFERRED PENSION CONTRIBUTIONS - STATUTORY	323,272,273	323,272,000	323,272,000
TOTAL: EMPLOYEE RETIREMENT ARRANGEMENTS	436,734,139	443,243,400	483,994,300
TOTAL: CONSOLIDATED FUND SERVICES	1,543,381,588	946,212,200	986,963,100

CONSOLIDATED FUND SERVICES (CONTINUED)

Summary of Gross Expenditure and Unexpended Balances

	\$
Original estimates (net)	986,963,100
Add (subtract) transfers of estimates	(40,750,900)
Addback revenue estimates net of transfers and statutory payments	(938,439,900)
Original estimates of expenditure	7,772,300
Supplementary supply	
Total Appropriation	7,772,300
Total net expenditure	1,543,381,588
Add revenue less transfers and statutory payments	(1,540,780,060)
Total gross expenditure (budgetary, non-statutory)	2,601,528
Unexpended balance of appropriation	5,170,772

Summary of Cash Payments and Receipts

	Payments	Receipts	Net
	\$	\$	\$
Current Account	960,853,046	66,738,388	894,114,658
Capital Account	649,266,930		649,266,930
	1,610,119,976	66,738,388	1,543,381,588
Non-budgetary items			
Treasury bill borrowings	3,911,769,750	3,910,365,250	1,404,500
Sinking fund contributions	43,556,224	-	43,556,224
Exchange gains and losses (net)	370,925	-	370,925
Prior year's expenditure cheques	-	381,809	(381,809)
Other	<u>-</u>	1,781,447,123	(1,781,447,123)
Total	3,955,696,899	5,692,194,182	(1,736,497,283)

DENISE HANRAHAN, CPA, CMA

Deputy Minister

Consolidated Fund Services

DEPARTMENT OF EXECUTIVE COUNCIL Statement of Expenditure and Related Revenue FOR THE YEAR ENDED 31 MARCH 2018

	<u>-</u>	Estima	tes
	Actual	Amended	Original
	\$	\$	\$
THE LIEUTENANT GOVERNOR'S ESTABLISHMENT			
GOVERNMENT HOUSE			
CURRENT			
1.1.01. GOVERNMENT HOUSE			
01. Salaries	1,029,291	1,029,500	709,400
Operating Accounts:			
Transportation and Communications	18,485	18,600	21,900
Supplies	29,796	31,900	31,900
Purchased Services	35,504	36,800 6,700	38,300
Property, Furnishings and Equipment 02. Operating Accounts	6,610 90,395	94,000	1,900 94,000
Total: Government House	1,119,686	1,123,500	803,400
rotal. Government riouse	1,113,000	1,123,300	003,400
TOTAL: GOVERNMENT HOUSE	1,119,686	1,123,500	803,400
TOTAL: THE LIEUTENANT GOVERNOR'S ESTABLISHMENT	1,119,686	1,123,500	803,400
OFFICE OF THE EXECUTIVE COUNCIL			
PREMIER'S OFFICE			
CURRENT			
2.1.01. PREMIER'S OFFICE			
01. Salaries	1,389,534	1,505,500	1,505,500
Operating Accounts:			
Employee Benefits	989	1,500	1,500
Transportation and Communications	111,877	146,200	150,000
Supplies	15,966	20,500	20,500
Purchased Services	14,430	17,100	13,300
Property, Furnishings and Equipment	131	2,000	2,000
02. Operating Accounts	143,393	187,300	187,300
09. Allowances and Assistance	20,000	20,000	20,000
Total: Premier's Office	1,552,927	1,712,800	1,712,800
TOTAL: PREMIER'S OFFICE	1,552,927	1,712,800	1,712,800

REPORT ON THE PROGRAM EXPENDITURES AND REVENUES OF THE CONSOLIDATED FUND

	Actual \$	Estimates	
		Amended	Original \$
		\$	
OFFICE OF THE EXECUTIVE COUNCIL			
CABINET SECRETARIAT			
CURRENT			
2.2.01. EXECUTIVE SUPPORT			
01. Salaries	2,247,341	2,247,800	1,423,300
Operating Accounts:	, ,		
Employee Benefits	1,860	3,100	3,100
Transportation and Communications	61,474	61,500	57,300
Supplies	25,042	26,800	46,400
Professional Services	257,674	269,800	12,100
Purchased Services	40,234	41,300	25,900
Property, Furnishings and Equipment	1,581	2,200	2,200
02. Operating Accounts	387,865	404,700	147,000
Total: Executive Support	2,635,206	2,652,500	1,570,300
2.2.02. PLANNING AND COORDINATION			
01. Salaries	615,552	619,500	180,200
Operating Accounts:	,	,	,
Employee Benefits	35	1,000	1,000
Transportation and Communications	5,934	6,000	5,800
Supplies	1,396	2,400	5,000
Professional Services	109,619	109,700	5,000
Purchased Services	19,776	33,800	33,800
Property, Furnishings and Equipment		500	500
02. Operating Accounts	136,760	153,400	51,100
Total: Planning and Coordination	752,312	772,900	231,300
2.2.03. ECONOMIC AND SOCIAL POLICY ANALYSIS			
01. Salaries	585,869	605,900	659,900
Total: Economic and Soical Policy Analysis	585,869	605,900	659,900

		Estimates	
	Actual	Amended	Original
	\$	\$	\$
OFFICE OF THE EXECUTIVE COUNCIL			
CABINET SECRETARIAT			
CURRENT			
2.2.04. PUBLIC SERVICE DEVELOPMENT Operating Accounts:			
Transportation and Communications	73	100	-
Supplies	798	800	-
Purchased Services	3,441	13,400	14,300
02. Operating Accounts	4,312	14,300	14,300
Total: Public Service Development	4,312	14,300	14,300
TOTAL: CABINET SECRETARIAT	3,977,699	4,045,600	2,475,800
COMMUNICATIONS AND PUBLIC ENGAGEMENT			
CURRENT			
2.3.01. COMMUNICATIONS BRANCH			
01. Salaries	1,303,539	1,328,200	1,492,200
Operating Accounts:			
Employee Benefits	320	3,300	3,300
Transportation and Communications	21,361	23,100	23,100
Supplies	19,952	20,100	11,000
Professional Services	214,300	443,400	443,400
Purchased Services	92,420	356,400	372,300
Property, Furnishings and Equipment	13,124	13,600	6,800
02. Operating Accounts	361,477	859,900	859,900
Total: Communications Branch	1,665,016	2,188,100	2,352,100

	Actual	Estimates	
		Amended	Original
		\$	\$
OFFICE OF THE EXECUTIVE COUNCIL			
COMMUNICATIONS AND PUBLIC ENGAGEMENT			
CURRENT			
2.3.02. PUBLIC ENGAGEMENT			
01. Salaries	1,174,670	1,181,100	1,231,100
Operating Accounts:			
Employee Benefits	-	1,100	1,100
Transportation and Communications	122,511	156,100	156,100
Supplies	6,381	10,400	10,400
Professional Services	15,900	-	-
Purchased Services	27,193	55,700	55,700
Property, Furnishings and Equipment	2,030	1,000	1,000
02. Operating Accounts	174,015	224,300	224,300
10. Grants and Subsidies	3,219,713	3,219,900	3,219,900
	4,568,398	4,625,300	4,675,300
02. Revenue - Provincial	(15,020)	-	-
Total: Public Engagement	4,553,378	4,625,300	4,675,300
2.3.03. POLICY AND PLANNING			
01. Salaries	383,638	384,000	309,000
Operating Accounts:	•	,	,
Employee Benefits	400	500	500
Transportation and Communications	2,197	24,500	24,500
Supplies	8,268	10,200	10,200
Professional Services	, -	12,500	12,500
Purchased Services	4,665	16,900	17,800
Property, Furnishings and Equipment	1,276	1,300	400
02. Operating Accounts	16,806	65,900	65,900
Total: Policy and Planning	400,444	449,900	374,900
TOTAL: COMMUNICATIONS AND PUBLIC ENGAGEMENT	6,618,838	7,263,300	7,402,300

	- Actual	Estimates		ites
		al Amended	Original	
	\$	\$	\$	
OFFICE OF THE EXECUTIVE COUNCIL				
FINANCIAL ADMINISTRATION				
CURRENT				
2.4.01. FINANCIAL ADMINISTRATION				
01. Salaries	686,472	690,100	727,600	
Operating Accounts:	•	,	,	
Transportation and Communications	32,954	33,500	33,500	
Supplies	2,378	3,700	3,700	
Purchased Services	4,699	7,500	7,500	
Property, Furnishings and Equipment	-	1,300	1,300	
02. Operating Accounts	40,031	46,000	46,000	
<u> </u>	726,503	736,100	773,600	
02. Revenue - Provincial	(5,541)	<u> </u>	-	
Total: Financial Administration	720,962	736,100	773,600	
TOTAL: FINANCIAL ADMINISTRATION	720,962	736,100	773,600	
CURRENT 2.5.01. EXECUTIVE SUPPORT	202.052	402.000	424.000	
01. Salaries	382,053	403,900	421,000	
Operating Accounts:				
Employee Benefits	240	-	-	
Transportation and Communications	32,197	34,000	34,000	
Supplies	2,842	4,400	4,400	
Purchased Services	279,356	282,100	282,100	
02. Operating Accounts	314,635	320,500	320,500	
10. Grants and Subsidies	31,000	35,000	35,000	
Total: Executive Support	727,688	759,400	776,500	
2.5.02. INTERGOVERNMENTAL AFFAIRS				
01. Salaries	1,007,583	1,007,600	922,900	
Operating Accounts:				
Transportation and Communications	91,870	96,800	96,800	
Supplies	380	500	500	
Professional Services	119,500	119,500	119,500	
Purchased Services	1,654	<u>-</u> _	<u>-</u>	
02. Operating Accounts	213,404	216,800	216,800	
10. Grants and Subsidies	5,068	5,900	5,900	
Total: Intergovernmental Affairs	1,226,055	1,230,300	1,145,600	

	-	Estimates	
_	Actual	Amended	Original
	\$	\$	\$
OFFICE OF THE EXECUTIVE COUNCIL			
INTERGOVERNMENTAL AND INDIGENOUS AFFAIRS SECRETARIAT			
CURRENT			
2.5.03. INDIGENOUS AFFAIRS			
01. Salaries	1,077,347	1,077,400	889,200
Operating Accounts: Employee Benefits	5,536	5,600	3,000
Transportation and Communications	64,834	107,700	110,300
Supplies	5,734	7,300	7,300
Purchased Services	6,083	11,300	11,300
02. Operating Accounts	82,187	131,900	131,900
10. Grants and Subsidies	381,320	399,800	399,800
	1,540,854	1,609,100	1,420,900
02. Revenue - Provincial	(830)		_
Total: Indigenous Affairs	1,540,024	1,609,100	1,420,900
TOTAL: INTERGOVERNMENTAL AND INDIGENOUS AFFAIRS SECRETARIAT	3,493,767	3,598,800	3,343,000
OFFICE OF LABRADOR AFFAIRS			
CURRENT			
2.6.01. EXECUTIVE SUPPORT			
01. Salaries	442,820	442,900	424,100
Operating Accounts:			
Employee Benefits	4,127	4,200	3,000
Transportation and Communications	57,786	62,400	63,600
Supplies	1,125	1,400	1,400
Purchased Services	1,113	1,800	1,800
02. Operating Accounts	64,151	69,800	69,800
Total: Executive Support	506,971	512,700	493,900

	-	Estimates	
	Actual	Amended	Original
	\$	\$	\$
OFFICE OF THE EXECUTIVE COUNCIL			
OFFICE OF LABRADOR AFFAIRS			
CURRENT			
2.6.02 LABRADOR AFFAIRS			
01. Salaries	606,655	620,300	620,300
Operating Accounts:			
Employee Benefits	1,972	2,000	2,000
Transportation and Communications	39,004	50,000	50,000
Supplies	5,015	6,500	6,500
Purchased Services	174,446	184,300	182,000
Property, Furnishings and Equipment	12,628	12,700	-
02. Operating Accounts	233,065	255,500	240,500
10. Grants and Subsidies	765,092	816,000	831,000
Total: Labrador Affairs Office	1,604,812	1,691,800	1,691,800
TOTAL: OFFICE OF LABRADOR AFFAIRS	2,111,783	2,204,500	2,185,700
WOMEN'S POLICY			
CURRENT			
2.7.01. WOMEN'S POLICY OFFICE			
01. Salaries	756,175	779,100	900,300
Operating Accounts:			
Employee Benefits	1,860	2,300	2,300
Transportation and Communications	38,568	67,800	97,800
Supplies	1,762	4,500	4,500
Professional Services	110,527	244,900	244,900
Purchased Services	11,866	38,300	38,300
Property, Furnishings and Equipment	789	1,000	1,000
02. Operating Accounts	165,372	358,800	388,800
10. Grants and Subsidies	2,817,019	2,920,300	2,890,300
Total: Women's Policy Office	3,738,566	4,058,200	4,179,400
2.7.02. PROVINCIAL ADVISORY COUNCIL ON THE STATUS OF WOMEN			
10. Grants and Subsidies	418,000	418,000	418,000
Total: Provincial Advisory Council on the Status of Women	418,000	418,000	418,000
TOTAL: WOMEN'S POLICY	4,156,566	4,476,200	4,597,400
TOTAL: OFFICE OF THE EXECUTIVE COUNCIL	22,632,542	24,037,300	22,490,600

REPORT ON THE PROGRAM EXPENDITURES AND REVENUES OF THE CONSOLIDATED FUND

	<u>-</u>	Estimates	
	Actual	Amended	Original
	\$	\$	\$
HUMAN RESOURCE SECRETARIAT			
HUMAN RESOURCE SECRETARIAT			
CURRENT			
3.1.01. EXECUTIVE SUPPORT			
01. Salaries	884,861	884,900	642,300
Operating Accounts:			
Transportation and Communications	9,701	10,100	7,000
Supplies	1,545	1,900	4,400
Purchased Services	3,703	4,100	3,200
02. Operating Accounts	14,949	16,100	14,600
Total: Executive Support	899,810	901,000	656,900
3.1.02. EMPLOYMENT AND LABOUR RELATIONS			
01. Salaries	1,460,627	1,460,800	1,408,800
Operating Accounts:			
Employee Benefits	-	1,000	1,000
Transportation and Communications	39,374	64,300	64,300
Supplies	15,023	15,800	13,800
Professional Services	179,137	179,400	143,300
Purchased Services	26,254	73,200	122,300
02. Operating Accounts	259,788	333,700	344,700
Total: Employment and Labour Relations	1,720,415	1,794,500	1,753,500
3.1.03. POLICY, PLANNING AND ANALYTICS			
01. Salaries	1,318,444	1,318,500	992,900
Operating Accounts:			
Employee Benefits	-	400	400
Transportation and Communications	4,176	6,500	6,500
Supplies	1,292	2,400	2,400
Purchased Services	4,348	5,900	5,900
02. Operating Accounts	9,816	15,200	15,200
Total: Policy, Planning and Analytics	1,328,260	1,333,700	1,008,100

	- Actual	Estimates	
		Amended	Original \$
	\$	\$	
HUMAN RESOURCE SECRETARIAT			
HUMAN RESOURCE SECRETARIAT			
CURRENT			
3.1.04. CLASSIFICATION AND ORGANIZATIONAL DESIGN			
01. Salaries	1,019,477	1,019,500	818,200
Operating Accounts: Transportation and Communications	4,782	8,900	8,900
Supplies	1,066	2,300	2,600
Purchased Services	2,348	3,500	3,200
02. Operating Accounts	8,196	14,700	14,700
Total: Classification and Organizational Design	1,027,673	1,034,200	832,900
3.1.05. CENTRE FOR LEARNING AND DEVELOPMENT			
01. Salaries	1,434,500	1,434,600	905,300
Operating Accounts:	1,101,000	1,101,000	,
Transportation and Communications	43,231	43,300	6,300
Supplies	22,115	22,200	2,500
Professional Services	-	150,900	360,000
Purchased Services	157,596	169,400	17,000
02. Operating Accounts	222,942	385,800	385,800
	1,657,442	1,820,400	1,291,100
01. Revenue - Federal	-	(60,000)	(60,000)
02. Revenue - Provincial	(65,532)	(127,000)	(127,000)
Total: Centre for Learning and Development	1,591,910	1,633,400	1,104,100
3.1.06. ORGANIZATIONAL DEVELOPMENT INITIATIVE			
01. Salaries	-	340,000	340,000
Operating Accounts:			
Employee Benefits	32,288	48,000	60,100
Transportation and Communications	2,467	2,500	-
Supplies	37,364	38,300	-
Purchased Services	915,199	958,000	987,000
Property, Furnishings and Equipment	202	300	_
02. Operating Accounts	987,520	1,047,100	1,047,100
Total: Organizational Development Initiative	987,520	1,387,100	1,387,100

	-	Estima	ites
	Actual	Amended	Original
	\$	\$	\$
HUMAN RESOURCE SECRETARIAT			
HUMAN RESOURCE SECRETARIAT			
CURRENT			
3.1.07. EMPLOYEE SAFETY AND WELLNESS			
01. Salaries	881,221	884,400	1,214,500
Operating Accounts:	001,221	004,400	1,214,500
Employee Benefits	25,185	28,400	28,400
Transportation and Communications	6,944	18,600	18,600
Supplies	6,292	7,200	4,500
Purchased Services	35,057	41,900	46,100
Property, Furnishings and Equipment	8,756	13,000	13,000
02. Operating Accounts	82,234	109,100	110,600
Total: Employee Safety and Wellness	963,455	993,500	1,325,100
rotan Employee salety and tromices			1,020,100
3.1.08. EXECUTIVE CLIENT AND CONSULTING SERVICES			
01. Salaries	749,522	751,500	797,700
Operating Accounts:	•	,	,
Employee Benefits	434	1,900	1,900
Transportation and Communications	8,744	27,000	27,000
Supplies	1,400	4,700	4,700
Purchased Services	2,372	5,500	5,500
02. Operating Accounts	12,950	39,100	39,100
Total: Executive Client and Consulting Services	762,472	790,600	836,800
3.1.09. SERVICE CENTRE AND CORPORATE SERVICES			
DELIVERY			
01. Salaries	1,211,828	1,215,900	1,318,900
Operating Accounts:			
Transportation and Communications	33,868	37,000	46,400
Supplies	4,987	6,600	6,600
Professional Services	41,991	55,000	55,000
Purchased Services	22,114	18,600	9,200
Property, Furnishings and Equipment	4,603	10,000	10,000
02. Operating Accounts	107,563	127,200	127,200
	1,319,391	1,343,100	1,446,100
02. Revenue - Provincial		(250,000)	(250,000)
Total: Service Centre and Corporate Services Delivery	1,319,391	1,093,100	1,196,100

	-	Estimates	
	Actual	Amended	Original
	\$	\$	\$
HUMAN RESOURCE SECRETARIAT			
HUMAN RESOURCE SECRETARIAT			
CURRENT			
3.1.10. PAYROLL AND BENEFITS			
01. Salaries Operating Accounts:	2,706,647	2,707,500	2,476,300
Employee Benefits	899	1,500	1,500
Transportation and Communications	15,323	19,900	19,900
Supplies	22,434	23,200	20,200
Purchased Services	9,855	18,500	21,500
02. Operating Accounts	48,511	63,100	63,100
	2,755,158	2,770,600	2,539,400
02. Revenue - Provincial	(92,596)	(102,800)	(102,800)
Total: Payroll and Benefits	2,662,562	2,667,800	2,436,600
3.1.11. STRATEGIC STAFFING			
01. Salaries	2,154,491	2,159,800	2,293,800
Operating Accounts:			
Employee Benefits	-	100	100
Transportation and Communications	15,513	16,000	16,000
Supplies	2,879	6,900	6,900
Purchased Services	385,979	405,000	380,000
02. Operating Accounts	404,371	428,000	403,000
Total: Strategic Staffing	2,558,862	2,587,800	2,696,800
3.1.12. OPENING DOORS			
01. Salaries	3,451,733	3,736,000	3,736,000
10. Grants and Subsidies	46,247	100,000	100,000
	3,497,980	3,836,000	3,836,000
01. Revenue - Federal	(1,108,800)	(1,100,000)	(1,100,000)
Total: Opening Doors	2,389,180	2,736,000	2,736,000
TOTAL: HUMAN RESOURCE SECRETARIAT	18,211,510	18,952,700	17,970,000
TOTAL: HUMAN RESOURCE SECRETARIAT	18,211,510	18,952,700	17,970,000

		-	Estima	ites
		Actual	Amended	Original
		\$	\$	\$
OFFICE OF THE CHIEF INFORMATION O	FICER			
OFFICE OF THE CHIEF INFORMATION O	FICER			
CURRENT				
4.1.01. CORPORATE SERVICES AND	PROJECTS			
01. Salaries		5,390,784	5,631,300	5,631,300
Operating Accounts:				
Employee Benefits		11,078	14,500	14,500
Transportation and Com	munications	355,749	433,500	622,600
Supplies		59,594	156,900	156,900
Professional Services		2,126,659	2,199,000	2,199,000
Purchased Services		152,478	207,500	207,500
Property, Furnishings ar	d Equipment	220,407	220,500	31,400
02. Operating Accounts		2,925,965	3,231,900	3,231,900
Total: Corporate Services and	l Projects	8,316,749	8,863,200	8,863,200
4.1.02. APPLICATION AND INFORMA SERVICES	TION MANAGEMENT			
01. Salaries		8,183,134	8,257,500	8,257,500
Operating Accounts:		, ,		, ,
Employee Benefits		7,562	7,600	7,000
Transportation and Com	munications	1,560	5,100	5,100
Supplies		5,044	5,100	3,800
Professional Services		1,403,057	1,715,200	1,717,100
Purchased Services		59,342	120,000	120,000
Property, Furnishings an	d Equipment	1,203	, -	-
02. Operating Accounts	. ,	1,477,768	1,853,000	1,853,000
, J		9,660,902	10,110,500	10,110,500
02. Revenue - Provincial		(40,443)	(102,700)	(102,700)
Total: Application and Inform	ation Management Services	9,620,459	10,007,800	10,007,800

	-	Estima	ites
	Actual	Amended	Original
	\$	\$	\$
OFFICE OF THE CHIEF INFORMATION OFFICER			
OFFICE OF THE CHIEF INFORMATION OFFICER			
CURRENT			
4.1.03. OPERATIONS AND SECURITY			
01. Salaries	7,778,741	7,997,300	7,997,300
Operating Accounts:			
Employee Benefits	1,175	35,000	35,000
Transportation and Communications	1,421,400	1,650,000	1,650,000
Supplies	7,076,790	7,284,200	7,284,200
Professional Services	242,779	294,500	294,500
Purchased Services	4,859,948	4,948,500	5,123,500
Property, Furnishings and Equipment	1,012,975	1,036,700	861,700
02. Operating Accounts	14,615,067	15,248,900	15,248,900
	22,393,808	23,246,200	23,246,200
02. Revenue - Provincial	(332,205)	(412,800)	(412,800)
Total: Operations and Security	22,061,603	22,833,400	22,833,400
CAPITAL			
4.1.04. CORPORATE SERVICES AND PROJECTS			
01. Salaries	676,376	1,514,400	1,514,400
Operating Accounts:			
Transportation and Communications	7,747	21,000	21,000
Supplies	218,424	830,000	830,000
Professional Services	8,064,808	9,148,900	9,172,900
Purchased Services	28,320	29,000	5,000
Property, Furnishings and Equipment	743,010	1,453,000	1,453,000
02. Operating Accounts	9,062,309	11,481,900	11,481,900
Total: Corporate Services and Projects	9,738,685	12,996,300	12,996,300
•			, ,
4.1.05. OPERATIONS AND SECURITY			
Operating Accounts:			
Supplies	93,459	93,500	238,000
Property, Furnishings and Equipment	464,541	464,500	320,000
02. Operating Accounts	558,000	558,000	558,000
Total: Operations and Security	558,000	558,000	558,000
TOTAL: OFFICE OF THE CHIEF INFORMATION OFFICER	50,295,496	55,258,700	55,258,700
TOTAL: OFFICE OF THE CHIEF INFORMATION OFFICER	50,295,496	55,258,700	55,258,700
TOTAL: EXECUTIVE COUNCIL	92,259,234	99,372,200	96,522,700
	<u> </u>		

DEPARTMENT OF EXECUTIVE COUNCIL

Summary of Gross Expenditure and Unexpended Balances

	\$
Original estimates (net)	96,522,700
Add (subtract) transfers of estimates	2,849,500
Addback revenue estimates net of transfers	2,155,300
Original estimates of expenditure	101,527,500
Supplementary supply	_ _
Total Appropriation	101,527,500
Total net expenditure	92,259,234
Add revenue less transfers and statutory payments	1,660,967
Total gross expenditure (budgetary, non-statutory)	93,920,201
Unexpended balance of appropriation	7,607,299

Summary of Cash Payments and Receipts

Summary	of Cash Payments and Receipts		
	Payments	Receipts	Net
	\$	\$	\$
Current Account	83,623,516	1,660,967	81,962,549
Capital Account	10,296,685	<u> </u>	10,296,685
Totals	93,920,201	1,660,967	92,259,234
VACANT	AUBREY GOVER, QC	ANN	MARIE HANN
Deputy Minister	Deputy Minister	Clerk of the Ex	ecutive Council
Human Resource Secretariat and	Indigenous Affairs	Secre	etary to Cabinet
Deputy Secretary to Treasury Board			
DONNA BALLARD, QC	PATRICIA A. HEARN	ELLEN	N MacDONALD
Deputy Minister	Deputy Minister	Chief Info	rmation Officer
Women's Policy Office	Intergovernmental Affairs	Ex	ecutive Council
DOM DOM 50			

RON BOWLES
Deputy Minister
Labrador Affairs Secretariat

DEPARTMENT OF FINANCE Statement of Expenditure and Related Revenue FOR THE YEAR ENDED 31 MARCH 2018

	Estir		tes
	Actual	Amended	Original
	\$	\$	\$
EXECUTIVE AND SUPPORT SERVICES			
MINISTER'S OFFICE			
CURRENT			
1.1.01. MINISTER'S OFFICE			
01. Salaries	207,172	207,200	192,500
Operating Accounts:			
Employee Benefits	50	100	-
Transportation and Communications	13,745	15,000	15,900
Supplies	712	800	800
Professional Services	29,620	29,700	-
Purchased Services	911	1,000	200
02. Operating Accounts	45,038	46,600	16,900
Total: Minister's Office	252,210	253,800	209,400
TOTAL: MINISTER'S OFFICE	252,210	253,800	209,400
GENERAL ADMINISTRATION			
CURRENT			
1.2.01. EXECUTIVE SUPPORT			
01. Salaries	1,380,670	1,383,700	1,028,700
01. Salaries (Statutory)	137,236	137,200	137,200
Operating Accounts:			
Employee Benefits	4,062	4,100	3,800
Transportation and Communications	24,604	28,600	28,600
Supplies	5,194	6,700	5,100
Professional Services	1,775	3,800	3,800
Purchased Services	1,091	7,600	8,200
02. Operating Accounts	36,726	50,800	49,500
Total: Executive Support	1,554,632	1,571,700	1,215,400

		Estima	ites
	Actual	Amended	Original
	\$	\$	\$
EXECUTIVE AND SUPPORT SERVICES			
GENERAL ADMINISTRATION			
CURRENT			
1.2.02. ADMINISTRATIVE SUPPORT			
01. Salaries	59,963	60,000	65,000
Operating Accounts:			
Employee Benefits	31,677	37,300	2,900
Transportation and Communications	399,216	435,500	390,500
Supplies	7,601	7,700	7,700
Professional Services	600	600	-
Purchased Services	9,196	8,800	8,900
Property, Furnishings and Equipment	5,159	5,200	28,100
02. Operating Accounts	453,449	495,100	438,100
	513,412	555,100	503,100
02. Revenue - Provincial	(105,326)	(152,800)	(152,800)
Total: Administrative Support	408,086	402,300	350,300
CAPITAL			
1.2.03. ADMINISTRATIVE SUPPORT			
Operating Accounts:			
Property, Furnishings and Equipment		100	100
02. Operating Accounts		100	100
Total: Administrative Support	<u>-</u>	100	100
TOTAL: GENERAL ADMINISTRATION	1,962,718	1,974,100	1,565,800

	<u>-</u>	Estima	ites
	Actual	Amended	Original
	\$	\$	\$
EXECUTIVE AND SUPPORT SERVICES			
GENERAL GOVERNMENT			
CURRENT			
1.3.01. GOVERNMENT PERSONNEL COSTS			
01. Salaries	11,104	907,900	5,830,600
Operating Accounts:			
Employee Benefits	68,469,636	68,810,600	68,835,300
02. Operating Accounts	68,469,636	68,810,600	68,835,300
	68,480,740	69,718,500	74,665,900
02. Revenue - Provincial	(79,372)	(275,200)	(275,200)
Total: Government Personnel Costs	68,401,368	69,443,300	74,390,700
TOTAL: GENERAL GOVERNMENT	68,401,368	69,443,300	74,390,700
TOTAL: EXECUTIVE AND SUPPORT SERVICES	70,616,296	71,671,200	76,165,900
FINANCIAL ADMINISTRATION			
FINANCIAL PLANNING AND BENEFITS ADMINISTRATION			
CURRENT			
2.1.01. PENSIONS ADMINISTRATION			
01. Salaries	1,355,248	1,750,000	1,750,000
Operating Accounts:			
Employee Benefits	-	3,000	3,000
Transportation and Communications	9,741	36,300	36,300
Supplies	10,411	22,900	22,900
Professional Services	77,369	381,800	381,800
Purchased Services	27,623	38,600	38,600
Property, Furnishings and Equipment		10,200	10,200
02. Operating Accounts	125,144	492,800	492,800
	1,480,392	2,242,800	2,242,800
02. Revenue - Provincial	(668,844)	(2,442,800)	(2,442,800)
Total: Pensions Administration	811,548	(200,000)	(200,000)

	<u>-</u>	Estimates	
	Actual	Amended	Original
	\$	\$	\$
INANCIAL ADMINISTRATION			
INANCIAL PLANNING AND BENEFITS ADMINISTRATION			
CURRENT			
2.1.02. TREASURY BOARD AND BUDGETING OPERATIONS			
01. Salaries	1,518,776	1,522,800	1,460,700
Operating Accounts:	1,010,770	1,022,000	1, 100,700
Transportation and Communications	10,585	11,900	11,900
Supplies	8,552	20,600	21,900
Purchased Services	21,433	28,700	28,700
02. Operating Accounts	40,570	61,200	62,500
Total: Treasury Board and Budgeting Operations	1,559,346	1,584,000	1,523,200
, , , , , , , , , , , , , , , , , , , ,			, ,
2.1.03. GENERAL INSURANCE AND FINANCIAL ANALYSIS			
01. Salaries	363,666	363,700	580,600
Operating Accounts:			
Employee Benefits	3,233	4,000	4,000
Transportation and Communications	6,869	8,100	4,100
Supplies	9,000	9,000	500
Purchased Services	1,126	1,700	8,700
02. Operating Accounts	20,228	22,800	17,300
Total: General Insurance and Financial Analysis	383,894	386,500	597,900
2.1.04. DEBT MANAGEMENT			
01. Salaries	847,891	847,900	444,500
Operating Accounts:			
Employee Benefits	200	300	300
Transportation and Communications	3,074	5,300	5,300
Supplies	445	1,000	1,000
Purchased Services	3,295	5,000	5,000
02. Operating Accounts	7,014	11,600	11,600
	854,905	859,500	456,100
02. Revenue - Provincial	(179,616)	(188,900)	(188,900)
Total: Debt Management	675,289	670,600	267,200
2.1.05. FINANCIAL ASSISTANCE			
10. Grants and Subsidies		2,710,600	11,351,300
Total: Financial Assistance		2,710,600	11,351,300

Actual			Estima	ntes
FINANCIAL ADMINISTRATION FINANCIAL PLANNING AND BENEFITS ADMINISTRATION CAPITAL		Actual	Amended	Original
PRINANCIAL PLANNING AND BENEFITS ADMINISTRATION CAPITAL		\$	\$	\$
CAPITAL 2.1.06. FINANCIAL ASSISTANCE 08. Loans, Advances and Investments - 8,165,100 8,165,100 02. Revenue - Provincial (2,992,273) (4,228,000) (4,228,000) TOTAL: FINANCIAL PLANNING AND BENEFITS ADMINISTRATION 437,804 9,088,800 17,476,700 FISCAL AND ECONOMIC POLICY CURRENT 2.2.01. TAX POLICY 01. Salaries 534,876 534,900 534,900 Operating Accounts: 27,775 27,200 17,700 Supplies 8,134 8,200 6,400 Professional Services 4,980 67,000 103,200 Purchased Services 516,098 67,000 103,200 Purchased Services 516,098 67,000 632,300 10. Grants and Subsidies 12,812 23,600 632,300 10. Grants and Subsidies 12,812 23,600 23,600 10. Sevenue - Provincial (9,880,274) (9,907,000) (9,907,000) 10. Salaries 566,649 597,600 273,900 Operating Accounts: 7	FINANCIAL ADMINISTRATION			
2.1.06. FINANCIAL ASSISTANCE 08. Loans, Advances and Investments - 8,165,100 8,165,100 02. Revenue - Provincial (2,992,273) (4,228,000) (4,228,000) Total: Financial Assistance (2,992,273) 3,937,100 3,937,100 TOTAL: FINANCIAL PLANNING AND BENEFITS ADMINISTRATION 437,804 9,088,800 17,476,700 FISCAL AND ECONOMIC POLICY CURRENT 2.2.01. TAX POLICY 01. Salaries 534,876 534,900 534,900 Operating Accounts: 7ransportation and Communications 27,775 27,200 17,700 Supplies 8,134 8,200 6,400 Professional Services 4,980 67,000 103,200 02. Operating Accounts 556,987 618,800 632,300 10. Grants and Subsidies 12,812 23,600 23,600 10. Grants and Subsidies 12,812 23,600 23,000 10. Exercise (8,716,200) (9,907,000) (9,907,000) 10. Salaries 566,649 597,6	FINANCIAL PLANNING AND BENEFITS ADMINISTRATION			
08. Loans, Advances and Investments - 8,165,100 8,165,100 02. Revenue - Provincial (2,992,273) (4,228,000) (4,228,000) Total: Financial Assistance (2,992,273) 3,937,100 3,937,100 TOTAL: FINANCIAL PLANNING AND BENEFITS ADMINISTRATION 437,804 9,088,800 17,476,700 FISCAL AND ECONOMIC POLICY CURRENT 2.2.01. TAX POLICY 01. Salaries 534,876 534,900 534,900 Operating Accounts: 27,775 27,200 17,700 Supplies 8,134 8,200 6,400 Purchased Services 516,098 516,000 103,200 Purchased Services 516,098 516,400 505,000 02. Operating Accounts 556,987 618,800 632,300 10. Grants and Subsidies 12,812 23,600 23,600 10. Grants and Subsidies 12,812 23,600 29,900,000 10. Tax Policy (8,775,599) (8,729,700) (8,716,200) 10. Salaries 566,649 <	CAPITAL			
02. Revenue - Provincial (2,992,273) (4,228,000) (4,228,000) Total: Financial Assistance (2,992,273) 3,937,100 3,937,100 TOTAL: FINANCIAL PLANNING AND BENEFITS ADMINISTRATION 437,804 9,088,800 17,476,700 FISCAL AND ECONOMIC POLICY CURRENT 2.2.01. TAX POLICY 01. Salaries 534,876 534,900 534,900 Operating Accounts: 27,775 27,200 17,700 Supplies 8,134 8,200 6,400 Professional Services 4,980 67,000 103,200 Purchased Services 516,098 516,400 505,000 02. Operating Accounts 556,987 618,800 632,300 10. Grants and Subsidies 1,104,675 1,177,300 1,19,800 02. Revenue - Provincial (9,880,274) (9,907,000) (9,907,000) Total: Tax Policy (8,775,599) (8,799,000) 273,900 2.2.02. FISCAL POLICY (9,880,274) (9,907,000) 273,900 Operating	2.1.06. FINANCIAL ASSISTANCE			
Total: Financial Assistance (2,992,273) 3,937,100 3,937,100 TOTAL: FINANCIAL PLANNING AND BENEFITS ADMINISTRATION 437,804 9,088,800 17,476,700 FISCAL AND ECONOMIC POLICY CURRENT 2.2.01. TAX POLICY 01. Salaries 534,876 534,900 534,900 Operating Accounts: 27,775 27,200 17,700 Supplies 8,134 8,200 6,400 Professional Services 4,980 67,000 103,200 Purchased Services 516,098 516,000 505,000 02. Operating Accounts 556,987 618,800 632,300 10. Grants and Subsidies 12,812 23,600 23,600 10. Grants and Subsidies 1,104,675 1,177,300 1,190,800 02. Revenue - Provincial (9,880,274) (9,907,000) (9,907,000) Total: Tax Policy (8,775,599) (8,79,000) (8,716,200) 2.2.02. FISCAL POLICY 01. Salaries 566,649 597,600 273,900	08. Loans, Advances and Investments	-	8,165,100	8,165,100
Total: Financial Assistance (2,992,273) 3,937,100 3,937,100 TOTAL: FINANCIAL PLANNING AND BENEFITS ADMINISTRATION 437,804 9,088,800 17,476,700 FISCAL AND ECONOMIC POLICY CURRENT 2.2.01. TAX POLICY 01. Salaries 534,876 534,900 534,900 Operating Accounts: 27,775 27,200 17,700 Supplies 8,134 8,200 6,400 Professional Services 4,980 67,000 103,200 Purchased Services 516,098 516,000 505,000 02. Operating Accounts 556,987 618,800 632,300 10. Grants and Subsidies 12,812 23,600 23,600 10. Grants and Subsidies 12,812 23,600 29,000 10. Grants and Subsidies 12,812 23,600 29,000 10. Grants and Subsidies 12,812 23,600 29,000 10. Salaries 6,875,599 8,79,000 8,716,200 22.202. FISCAL POLICY 8,775,599 8,79,000	02. Revenue - Provincial	(2,992,273)	(4,228,000)	(4,228,000)
ADMINISTRATION 437,804 9,088,800 17,476,700	Total: Financial Assistance	(2,992,273)	3,937,100	
CURRENT CURR	TOTAL: FINANCIAL PLANNING AND BENEFITS			
CURRENT 2.2.01. TAX POLICY 01. Salaries 534,876 534,900 534,900 Operating Accounts: Transportation and Communications 27,775 27,200 17,700 Supplies 8,134 8,200 6,400 Professional Services 4,980 67,000 103,200 Purchased Services 516,098 516,400 505,000 02. Operating Accounts 556,987 618,800 632,300 10. Grants and Subsidies 12,812 23,600 23,600 10. Grants and Subsidies 12,812 23,600 23,600 02. Revenue - Provincial (9,380,274) (9,907,000) (9,907,000) Total: Tax Policy (8,775,599) (8,729,700) (8,716,200) 2.2.02. FISCAL POLICY 01. Salaries 566,649 597,600 273,900 Operating Accounts: Transportation and Communications 5,838 12,100 12,100 Supplies 256 900 900 Purchased Serv	ADMINISTRATION	437,804	9,088,800	17,476,700
2.2.01. TAX POLICY 01. Salaries 534,876 534,900 534,900 Operating Accounts: Transportation and Communications 27,775 27,200 17,700 Supplies 8,134 8,200 6,400 Professional Services 4,980 67,000 103,200 Purchased Services 516,098 516,400 505,000 02. Operating Accounts 556,987 618,800 632,300 10. Grants and Subsidies 12,812 23,600 23,600 10. Grants and Subsidies 1,104,675 1,177,300 1,190,800 02. Revenue - Provincial (9,880,274) (9,907,000) (9,907,000) Total: Tax Policy (8,775,599) (8,729,700) (8,716,200) 2.2.02. FISCAL POLICY 01. Salaries 566,649 597,600 273,900 Operating Accounts: Transportation and Communications 5,838 12,100 12,100 Supplies 256 900 900 Purchased Services 756 1,300 1,300 <td>FISCAL AND ECONOMIC POLICY</td> <td></td> <td></td> <td></td>	FISCAL AND ECONOMIC POLICY			
01. Salaries 534,876 534,900 534,900 Operating Accounts: Transportation and Communications 27,775 27,200 17,700 Supplies 8,134 8,200 6,400 Professional Services 4,980 67,000 103,200 Purchased Services 516,098 516,400 505,000 02. Operating Accounts 556,987 618,800 632,300 10. Grants and Subsidies 12,812 23,600 23,600 02. Revenue - Provincial (9,880,274) (9,907,000) (9,907,000) Total: Tax Policy (8,775,599) (8,729,700) (8,716,200) 22.202. FISCAL POLICY 01. Salaries 566,649 597,600 273,900 Operating Accounts: Transportation and Communications 5,838 12,100 12,100 Supplies 256 900 900 Purchased Services 756 1,300 1,300 02. Operating Accounts 6,850 14,300 14,300	CURRENT			
Operating Accounts: Transportation and Communications 27,775 27,200 17,700 Supplies 8,134 8,200 6,400 Professional Services 4,980 67,000 103,200 Purchased Services 516,098 516,400 505,000 02. Operating Accounts 556,987 618,800 632,300 10. Grants and Subsidies 12,812 23,600 23,600 02. Revenue - Provincial (9,880,274) (9,907,000) (9,907,000) Total: Tax Policy (8,775,599) (8,729,700) (8,716,200) 2.2.02. FISCAL POLICY (8,775,599) (8,729,700) (273,900) Operating Accounts: 756,66,649 597,600 273,900 Supplies 5,838 12,100 12,100 Supplies 256 900 900 Purchased Services 756 1,300 1,300 02. Operating Accounts 6,850 14,300 14,300	2.2.01. TAX POLICY			
Transportation and Communications 27,775 27,200 17,700 Supplies 8,134 8,200 6,400 Professional Services 4,980 67,000 103,200 Purchased Services 516,098 516,400 505,000 02. Operating Accounts 556,987 618,800 632,300 10. Grants and Subsidies 12,812 23,600 23,600 20. Revenue - Provincial (9,880,274) (9,907,000) (9,907,000) Total: Tax Policy (8,775,599) (8,729,700) (8,716,200) 2.2.02. FISCAL POLICY (8,775,599) (8,729,700) 273,900 Operating Accounts: 566,649 597,600 273,900 Operating Accounts: 5,838 12,100 12,100 Supplies 256 900 900 Purchased Services 756 1,300 1,300 02. Operating Accounts 6,850 14,300 14,300	01. Salaries	534,876	534,900	534,900
Supplies 8,134 8,200 6,400 Professional Services 4,980 67,000 103,200 Purchased Services 516,098 516,400 505,000 02. Operating Accounts 556,987 618,800 632,300 10. Grants and Subsidies 12,812 23,600 23,600 1,104,675 1,177,300 1,190,800 02. Revenue - Provincial (9,880,274) (9,907,000) (9,907,000) Total: Tax Policy (8,775,599) (8,729,700) (8,716,200) 2.2.02. FISCAL POLICY 566,649 597,600 273,900 Operating Accounts: 756,649 597,600 273,900 Purchased Services 756 900 900 Purchased Services 756 1,300 1,300 02. Operating Accounts 6,850 14,300 14,300	Operating Accounts:			
Professional Services 4,980 67,000 103,200 Purchased Services 516,098 516,400 505,000 02. Operating Accounts 556,987 618,800 632,300 10. Grants and Subsidies 12,812 23,600 23,600 1,104,675 1,177,300 1,190,800 02. Revenue - Provincial (9,880,274) (9,907,000) (9,907,000) Total: Tax Policy (8,775,599) (8,729,700) (8,716,200) 2.2.02. FISCAL POLICY 01. Salaries 566,649 597,600 273,900 Operating Accounts: 766,649 597,600 273,900 Supplies 256 900 900 Purchased Services 756 1,300 1,300 02. Operating Accounts 6,850 14,300 14,300	Transportation and Communications	27,775	27,200	17,700
Purchased Services 516,098 516,400 505,000 02. Operating Accounts 556,987 618,800 632,300 10. Grants and Subsidies 12,812 23,600 23,600 1,104,675 1,177,300 1,190,800 02. Revenue - Provincial (9,880,274) (9,907,000) (9,907,000) Total: Tax Policy (8,775,599) (8,729,700) (8,716,200) 2.2.02. FISCAL POLICY 01. Salaries 566,649 597,600 273,900 Operating Accounts: Transportation and Communications 5,838 12,100 12,100 Supplies 256 900 900 Purchased Services 756 1,300 1,300 02. Operating Accounts 6,850 14,300 14,300	Supplies	8,134	8,200	6,400
02. Operating Accounts 556,987 618,800 632,300 10. Grants and Subsidies 12,812 23,600 23,600 1,104,675 1,177,300 1,190,800 02. Revenue - Provincial (9,880,274) (9,907,000) (9,907,000) Total: Tax Policy (8,775,599) (8,729,700) (8,716,200) 2.2.02. FISCAL POLICY 01. Salaries 566,649 597,600 273,900 Operating Accounts: Transportation and Communications 5,838 12,100 12,100 Supplies 256 900 900 Purchased Services 756 1,300 1,300 02. Operating Accounts 6,850 14,300 14,300	Professional Services	4,980	67,000	103,200
10. Grants and Subsidies 12,812 23,600 23,600 1,104,675 1,177,300 1,190,800 02. Revenue - Provincial (9,880,274) (9,907,000) (9,907,000) Total: Tax Policy (8,775,599) (8,729,700) (8,716,200) 2.2.02. FISCAL POLICY 566,649 597,600 273,900 Operating Accounts: 5,838 12,100 12,100 Supplies 256 900 900 Purchased Services 756 1,300 1,300 02. Operating Accounts 6,850 14,300 14,300	Purchased Services	516,098	516,400	505,000
1,104,675 1,177,300 1,190,800 02. Revenue - Provincial (9,880,274) (9,907,000) (9,907,000) Total: Tax Policy (8,775,599) (8,729,700) (8,716,200) 2.2.02. FISCAL POLICY 566,649 597,600 273,900 Operating Accounts: 77ansportation and Communications 5,838 12,100 12,100 Supplies 256 900 900 Purchased Services 756 1,300 1,300 02. Operating Accounts 6,850 14,300 14,300	02. Operating Accounts	556,987	618,800	632,300
02. Revenue - Provincial Total: Tax Policy (9,880,274) (9,907,000) (9,907,000) 2.2.02. FISCAL POLICY (8,775,599) (8,729,700) (8,716,200) 2.2.02. FISCAL POLICY 566,649 597,600 273,900 Operating Accounts: 77ansportation and Communications 5,838 12,100 12,100 Supplies 256 900 900 Purchased Services 756 1,300 1,300 02. Operating Accounts 6,850 14,300 14,300	10. Grants and Subsidies	12,812	23,600	23,600
Total: Tax Policy (8,775,599) (8,729,700) (8,716,200) 2.2.02. FISCAL POLICY 566,649 597,600 273,900 Operating Accounts: Transportation and Communications 5,838 12,100 12,100 Supplies 256 900 900 Purchased Services 756 1,300 1,300 02. Operating Accounts 6,850 14,300 14,300		1,104,675	1,177,300	1,190,800
2.2.02. FISCAL POLICY 01. Salaries 566,649 597,600 273,900 Operating Accounts: Transportation and Communications 5,838 12,100 12,100 Supplies 256 900 900 Purchased Services 756 1,300 1,300 02. Operating Accounts 6,850 14,300 14,300	02. Revenue - Provincial	(9,880,274)	(9,907,000)	(9,907,000)
01. Salaries 566,649 597,600 273,900 Operating Accounts: Transportation and Communications 5,838 12,100 12,100 Supplies 256 900 900 Purchased Services 756 1,300 1,300 02. Operating Accounts 6,850 14,300 14,300	Total: Tax Policy	(8,775,599)	(8,729,700)	(8,716,200)
Operating Accounts: Transportation and Communications 5,838 12,100 12,100 Supplies 256 900 900 Purchased Services 756 1,300 1,300 02. Operating Accounts 6,850 14,300 14,300	2.2.02. FISCAL POLICY			
Operating Accounts: Transportation and Communications 5,838 12,100 12,100 Supplies 256 900 900 Purchased Services 756 1,300 1,300 02. Operating Accounts 6,850 14,300 14,300	01. Salaries	566,649	597,600	273,900
Transportation and Communications 5,838 12,100 12,100 Supplies 256 900 900 Purchased Services 756 1,300 1,300 02. Operating Accounts 6,850 14,300 14,300	Operating Accounts:	,	•	•
Supplies 256 900 900 Purchased Services 756 1,300 1,300 02. Operating Accounts 6,850 14,300 14,300	, -	5,838	12,100	12,100
Purchased Services 756 1,300 1,300 02. Operating Accounts 6,850 14,300 14,300	•			
02. Operating Accounts 6,850 14,300 14,300				
·	02. Operating Accounts	6,850	14,300	
		573,499		

	Actual	Estima	ites
		Amended	Original
	\$	\$	\$
FINANCIAL ADMINISTRATION			
FISCAL AND ECONOMIC POLICY			
CURRENT			
2.2.03. PROJECT ANALYSIS			
01. Salaries	616,299	617,100	376,000
Operating Accounts:			
Transportation and Communications	1,746	6,500	6,500
Supplies	343	1,400	1,400
Purchased Services	709	1,100	1,100
02. Operating Accounts	2,798	9,000	9,000
Total: Project Analysis	619,097	626,100	385,000
2.2.04. ECONOMICS AND STATISTICS			
01. Salaries	3,939,853	3,948,100	3,878,100
Operating Accounts:			
Employee Benefits	162	1,200	1,200
Transportation and Communications	30,891	45,900	45,900
Supplies	99,336	115,000	120,000
Professional Services	13,200	17,500	17,500
Purchased Services	695,571	710,900	710,900
02. Operating Accounts	839,160	890,500	895,500
	4,779,013	4,838,600	4,773,600
02. Revenue - Provincial	(201,339)	(421,400)	(421,400)
Total: Economics and Statistics	4,577,674	4,417,200	4,352,200
TOTAL: FISCAL AND ECONOMIC POLICY	(3,005,329)	(3,074,500)	(3,690,800)

	_	Estima	ates
	Actual	Amended	Original
	\$	\$	\$
FINANCIAL ADMINISTRATION			
OFFICE OF THE COMPTROLLER GENERAL			
CURRENT			
2.3.01. OFFICE OF THE COMPTROLLER GENERAL			
01. Salaries	9,305,821	9,309,200	9,138,400
Operating Accounts:			
Employee Benefits	7,137	14,400	14,400
Transportation and Communications	75,468	112,300	112,300
Supplies	45,277	86,000	86,000
Professional Services	108,360	328,800	198,800
Purchased Services	558,530	672,900	673,900
02. Operating Accounts	794,772	1,214,400	1,085,400
	10,100,593	10,523,600	10,223,800
02. Revenue - Provincial	(69,878)	(91,900)	(91,900)
Total: Office of the Controller General	10,030,715	10,431,700	10,131,900
TOTAL: OFFICE OF THE COMPTROLLER GENERAL	10,030,715	10,431,700	10,131,900
TOTAL: FINANCIAL ADMINISTRATION	7,463,190	16,446,000	23,917,800
TOTAL: DEPARTMENT	78,079,486	88,117,200	100,083,700

Summary of Gross Expenditure and Unexpended Balances

	\$
Original estimates (net)	100,083,700
Add (subtract) transfers of estimates	(11,966,500)
Addback revenue estimates net of transfers and statutory payments	17,570,800
Original estimates of expenditure	105,688,000
Supplementary supply	
Total Appropriation	105,688,000
Total net expenditure	78,079,486
Add revenue less transfers and statutory payments	14,039,686
Total gross expenditure (budgetary, non-statutory)	92,119,172
Unexpended balance of appropriation	13,568,828

Summary of Cash Payments and Receipts

	Payments	Receipts	Net
	\$	\$	\$
Current Account	92,256,408	11,184,649	81,071,759
Capital Account	<u>-</u>	2,992,273	(2,992,273)
Totals	92,256,408	14,176,922	78,079,486

DENISE HANRAHAN, CPA, CMA
Deputy Minister
and Secretary to Treasury Board
Finance

GOVERNMENT PURCHASING Statement of Expenditure and Related Revenue FOR THE YEAR ENDED 31 MARCH 2018

	_	Estima	ites
	Actual	Amended	Original
	\$	\$	\$
GOVERNMENT PURCHASING			
GOVERNMENT PURCHASING AGENCY			
CURRENT			
1.1.01. GOVERNMENT PURCHASING AGENCY 01. Salaries Operating Accounts:	1,599,053	2,017,200	2,017,200
Employee Benefits Transportation and Communications	1,142 18,314	1,500 50,000	1,500 50,000
Supplies Professional Services	9,145 4,152	15,100 23,700	15,100 23,700
Purchased Services	20,883	82,200	82,200
Property, Furnishings and Equipment 02. Operating Accounts	3,343 56,979	1,900 174,400	1,900
02. Revenue - Provincial	1,656,032 (109,045)	2,191,600 (308,000)	2,191,600 (308,000)
Total: Government Purchasing Agency	1,546,987	1,883,600	1,883,600
TOTAL: GOVERNMENT PURCHASING AGENCY	1,546,987	1,883,600	1,883,600
TOTAL: GOVERNMENT PURCHASING	1,546,987	1,883,600	1,883,600
TOTAL: GOVERNMENT PURCHASING	1,546,987	1,883,600	1,883,600

GOVERNMENT PURCHASING (CONTINUED)

Summary of Gross Expenditure and Unexpended Balances

	\$
Original estimates (net)	1,883,600
Add (subtract) transfers of estimates	-
Addback revenue estimates net of transfers	308,000
Original estimates of expenditure	2,191,600
Supplementary supply	_
Total Appropriation	2,191,600
Total net expenditure	1,546,987
Add revenue less transfers and statutory payments	109,045
Total gross expenditure (budgetary, non-statutory)	1,656,032
Unexpended balance of appropriation	535,568

Summary of Cash Payments and Receipts

	Payments	Receipts	Net
	\$	\$	\$
Current Account	1,656,032	109,045	1,546,987

SEAN DUTTON Chief Procurement Officer (Interim) Government Purchasing

PUBLIC SERVICE COMMISSION Statement of Expenditure and Related Revenue FOR THE YEAR ENDED 31 MARCH 2018

	-	Estima	ites
	Actual	Amended	Original
	\$	\$	\$
EXECUTIVE AND SUPPORT SERVICES			
SERVICES TO GOVERNMENT AND AGENCIES			
CURRENT			
1.1.01. SERVICES TO GOVERNMENT AND AGENCIES			
01. Salaries	1,494,831	1,496,500	1,464,500
Operating Accounts:			
Employee Benefits	10,980	13,100	7,600
Transportation and Communications	39,047	78,300	78,300
Supplies	7,188	8,900	8,900
Professional Services	588,633	658,300	663,800
Purchased Services	300,768	309,200	309,200
Property, Furnishings and Equipment	1,085	3,000	3,000
02. Operating Accounts	947,701	1,070,800	1,070,800
Total: Services to Government and Agencies	2,442,532	2,567,300	2,535,300
TOTAL: SERVICES TO GOVERNMENT AND AGENCIES	2,442,532	2,567,300	2,535,300
TOTAL: EXECUTIVE AND SUPPORT SERVICES	2,442,532	2,567,300	2,535,300
TOTAL: PUBLIC SERVICE COMMISSION	2,442,532	2,567,300	2,535,300

PUBLIC SERVICE COMMISSION (CONTINUED)

Summary of Gross Expenditure and Unexpended Balances

	\$
Original estimates (net)	2,535,300
Add (subtract) transfers of estimates	32,000
Addback revenue estimates net of transfers	_
Original estimates of expenditure	2,567,300
Supplementary supply	_
Total Appropriation	2,567,300
Total net expenditure	2,442,532
Add revenue less transfers and statutory payments	
Total gross expenditure (budgetary, non-statutory)	2,442,532
Unexpended balance of appropriation	124,768

Summary of Cash Payments and Receipts

	Payments	Receipts	Net
	\$	\$	\$
Current Account	2,442,532	_	2,442,532

BRUCE HOLLETT
Chair & Chief Executive Officer
Public Service Commission

DEPARTMENT OF SERVICE NEWFOUNDLAND AND LABRADOR Statement of Expenditure and Related Revenue FOR THE YEAR ENDED 31 MARCH 2018

	<u>-</u>	Estima	ates
	Actual	Amended	Original
	\$	\$	\$
EXECUTIVE AND SUPPORT SERVICES			
MINISTER'S OFFICE			
CURRENT			
1.1.01. MINISTER'S OFFICE			
01. Salaries	192,293	195,000	189,400
Operating Accounts:			
Employee Benefits	-	300	300
Transportation and Communications	25,953	61,000	61,000
Supplies	296	3,000	3,000
Professional Services	9,563	-	
Purchased Services	1,590	2,000	2,000
Property, Furnishings and Equipment		500	500
02. Operating Accounts	37,402	66,800	66,800
Total: Minister's Office	229,695	261,800	256,200
TOTAL: MINISTER'S OFFICE	229,695	261,800	256,200
GENERAL ADMINISTRATION			
CURRENT			
1.2.01. EXECUTIVE SUPPORT			
01. Salaries	1,616,017	1,616,100	1,306,700
Operating Accounts:			
Employee Benefits	22,770	2,000	2,000
Transportation and Communications	28,647	26,000	41,000
Supplies	1,197	9,000	9,000
Professional Services	-	2,500	19,500
Purchased Services	11,138 914	25,000 3,200	25,000
Property, Furnishings and Equipment 02. Operating Accounts	64,666	67,700	3,200 99,700
02. Operating Accounts	1,680,683	1,683,800	1,406,400
02. Revenue - Provincial	(648,552)	(1,040,000)	(1,040,000
Total: Executive Support	1,032,131	643,800	366,400

	_	Estima	ites
	Actual	Amended	Original
	\$	\$	\$
EXECUTIVE AND SUPPORT SERVICES			
GENERAL ADMINISTRATION			
CAPITAL			
1.2.02. ADMINISTRATIVE SUPPORT Operating Accounts:			
Property, Furnishings and Equipment	80,212	80,700	65,300
02. Operating Accounts 02. Revenue - Provincial	80,212 (90,344)	80,700 (25,000)	65,300 (25,000)
Total: Administrative Support	(10,132)	55,700	40,300
TOTAL: GENERAL ADMINISTRATION	1,021,999	699,500	406,700
TOTAL: EXECUTIVE AND SUPPORT SERVICES	1,251,694	961,300	662,900
REGULATORY AFFAIRS			
CONSUMER AND COMMERCIAL AFFAIRS			
CURRENT			
2.1.01. CONSUMER AFFAIRS			
01. Salaries Operating Accounts:	700,674	700,700	629,400
Employee Benefits	439	400	400
Transportation and Communications	18,568	21,000	29,000
Supplies	3,816	9,700	9,700
Purchased Services	10,170	15,000	15,000
Property, Furnishings and Equipment	1,614	3,000	3,000
02. Operating Accounts	34,607	49,100	57,100
OO Barrage Branda I	735,281	749,800	686,500
02. Revenue - Provincial	(21,091)	(16,000)	(16,000)
Total: Consumer Affairs	714,190	733,800	670,500

	_	Estima	ates
	Actual	Amended	Original
	\$	\$	\$
REGULATORY AFFAIRS			
CONSUMER AND COMMERCIAL AFFAIRS			
CURRENT			
2.1.02. FINANCIAL SERVICES REGULATION			
01. Salaries	930,655	930,700	1,000,600
Operating Accounts:			
Employee Benefits	850	2,000	2,000
Transportation and Communications	21,100	24,900	24,900
Supplies	4,802	5,200	5,200
Professional Services	,	4,500	4,500
Purchased Services	44,946	40,500	40,500
Property, Furnishings and Equipment	849	1,000	1,000
02. Operating Accounts	72,547	78,100	78,100
Total: Financial Services Regulation	1,003,202	1,008,800	1,078,700
2.1.03 PENSIONS BENEFIT STANDARDS			
01. Salaries	233,536	233,600	235,400
Operating Accounts:			
Transportation and Communications	2,074	6,200	6,200
Supplies	963	400	400
Purchased Services	4,396	3,200	3,200
Property, Furnishings and Equipment		100	100
02. Operating Accounts	7,433	9,900	9,900
Total: Pensions Benefit Standards	240,969	243,500	245,300
2.1.04. COMMERCIAL REGISTRATIONS			
01. Salaries	1,406,852	1,406,900	1,406,000
Operating Accounts:	-,,	.,,	1,100,000
Employee Benefits	1,213	700	700
Transportation and Communications	84,231	80,600	80,600
Supplies	10,667	19,300	19,300
Purchased Services	796,254	811,000	821,000
Property, Furnishings and Equipment	874	9,700	9,700
02. Operating Accounts	893,239	921,300	931,300
Total: Commercial Registrations	2,300,091	2,328,200	2,337,300
•			
TOTAL: CONSUMER AND COMMERCIAL AFFAIRS	4,258,452	4,314,300	4,331,800

	<u>-</u>	Estima	ates
	Actual	Amended	Original
	\$	\$	\$
REGULATORY AFFAIRS			
OCCUPATIONAL HEALTH AND SAFETY			
CURRENT			
2.2.01. OCCUPATIONAL HEALTH AND SAFETY INSPECTIONS			
01. Salaries	3,150,362	3,372,700	3,631,900
Operating Accounts:			
Employee Benefits	33,831	27,000	27,000
Transportation and Communications	279,397	334,600	334,600
Supplies	146,791	123,700	123,700
Professional Services	79,765	55,000	55,000
Purchased Services	391,694	415,000	415,000
Property, Furnishings and Equipment	22,152	36,000	36,000
02. Operating Accounts	953,630	991,300	991,300
	4,103,992	4,364,000	4,623,200
02. Revenue - Provincial	(3,080,374)	(4,623,200)	(4,623,200)
Total: Occupational Health and Safety Inspections	1,023,618	(259,200)	
TOTAL: OCCUPATIONAL HEALTH AND SAFETY	1,023,618	(259,200)	
FINANCIAL ASSISTANCE			
CURRENT			
2.3.01. ASSISTANCE TO ST. LAWRENCE MINERS' DEPENDENTS			
09. Allowances and Assistance	24,451	32,000	32,000
Total: Assistance to St. Lawrence Miners' Dependents	24,451	32,000	32,000
2.3.02. ASSISTANCE TO OUTSIDE AGENCIES			
10. Grants and Subsidies	1,000	9,000	9,000
02. Revenue - Provincial	(2,500)	(9,000)	(9,000)
Total: Assistance to Outside Agencies	(1,500)	-	-
TOTAL: FINANCIAL ASSISTANCE	22,951	32,000	32,000
TOTAL: REGULATORY AFFAIRS	5,305,021	4,087,100	4,363,800

		Estima	tes
	Actual	Amended	Original
	\$	\$	\$
GOVERNMENT SERVICES			
MOTOR VEHICLE REGISTRATION			
CURRENT			
3.1.01. ADMINISTRATION			
01. Salaries	719,322	719,400	632,100
Operating Accounts:			
Employee Benefits	893	500	500
Transportation and Communications	1,005,848	1,017,100	958,100
Supplies	71,032	61,700	61,700
Purchased Services	164,601	161,900	161,900
Property, Furnishings and Equipment	382	3,400	3,400
02. Operating Accounts	1,242,756	1,244,600	1,185,600
10. Grants and Subsidies	36,796	36,800	35,800
Total: Administration	1,998,874	2,000,800	1,853,500
3.1.02. SERVICE - LICENCE AND REGISTRATION			
01. Salaries	3,080,576	3,098,200	3,130,700
Operating Accounts:			
Employee Benefits	72,729	37,000	35,000
Transportation and Communications	54,605	42,600	42,600
Supplies	317,677	315,400	315,400
Professional Services	-	8,000	8,000
Purchased Services	1,791,298	1,853,500	1,853,500
Property, Furnishings and Equipment	8,762	11,000	11,000
02. Operating Accounts	2,245,071	2,267,500	2,265,500
Total: Service - Licence and Registration	5,325,647	5,365,700	5,396,200

	-	Estimates	
	Actual	Amended	Original
	\$	\$	\$
GOVERNMENT SERVICES			
MOTOR VEHICLE REGISTRATION			
CURRENT			
3.1.03. ENFORCEMENT			
01. Salaries	2,960,058	2,960,100	3,253,300
Operating Accounts:	, ,		
Employee Benefits	27,161	4,100	4,100
Transportation and Communications	125,793	131,100	131,100
Supplies	183,463	195,200	195,200
Professional Services	6,063	10,000	10,000
Purchased Services	83,206	107,100	106,100
Property, Furnishings and Equipment	292,673	276,200	17,000
02. Operating Accounts	718,359	723,700	463,500
	3,678,417	3,683,800	3,716,800
01. Revenue - Federal	(188,964)	(191,500)	(191,500)
Total: Enforcement	3,489,453	3,492,300	3,525,300
TOTAL: MOTOR VEHICLE REGISTRATION	10,813,974	10,858,800	10,775,000
PERMITTING AND INSPECTION SERVICES			
CURRENT			
3.2.01. SUPPORT SERVICES			
01. Salaries	2,326,749	2,336,900	2,409,400
Operating Accounts:			
Employee Benefits	5,234	11,600	11,600
Transportation and Communications	275,196	292,200	292,200
Supplies	33,275	41,100	41,100
Professional Services	5,881	6,000	6,000
Purchased Services	783,231	783,200	783,200
Property, Furnishings and Equipment	3,862	6,100	6,100
02. Operating Accounts	1,106,679	1,140,200	1,140,200
	3,433,428	3,477,100	3,549,600
02. Revenue - Provincial	(1,399,829)	(1,516,800)	(1,516,800)
Total: Support Services	2,033,599	1,960,300	2,032,800

		Estima	ites
	Actual	Amended	Original
	\$	\$	\$
GOVERNMENT SERVICES			
PERMITTING AND INSPECTION SERVICES			
CURRENT			
3.2.02. REGIONAL SERVICES			
01. Salaries Operating Accounts:	7,145,558	7,179,000	7,205,200
Employee Benefits	37,425	15,200	15,200
Transportation and Communications	498,923	515,500	489,500
Supplies	112,141	134,800	134,600
Purchased Services	96,875	117,800	117,800
Property, Furnishings and Equipment	9,859	7,600	7,600
02. Operating Accounts	755,223	790,900	764,700
	7,900,781	7,969,900	7,969,900
02. Revenue - Provincial	(2,117,494)	(2,372,200)	(2,372,200)
Total: Regional Services	5,783,287	5,597,700	5,597,700
TOTAL: PERMITTING AND INSPECTION SERVICES	7,816,886	7,558,000	7,630,500
OTHER SERVICES			
CURRENT			
3.3.01. VITAL STATISTICS REGISTRY			
01. Salaries	770,116	770,200	825,100
Operating Accounts:			
Employee Benefits	14,398	-	-
Transportation and Communications	45,454	59,000	69,000
Supplies	8,249	12,300	12,300
Purchased Services	65,251	65,900	65,900
Property, Furnishings and Equipment	310	1,700	1,700
02. Operating Accounts	133,662	138,900	148,900
24.5	903,778	909,100	974,000
01. Revenue - Federal	(134,473)	(50,000)	(50,000)
02. Revenue - Provincial	(19,893)	(50,000)	(50,000)
Total: Vital Statistics Registry	749,412	809,100	874,000

	-	Estimates	
	Actual	Amended	Original
	\$	\$	\$
GOVERNMENT SERVICES			
OTHER SERVICES			
CURRENT			
3.3.02. QUEEN'S PRINTER			
01. Salaries	57,151	57,200	44,800
Operating Accounts:			
Employee Benefits	250	100	100
Transportation and Communications	1,540	1,500	1,500
Supplies	108	400	400
Purchased Services	12,440	17,200	17,200
02. Operating Accounts	14,338	19,200	19,200
	71,489	76,400	64,000
02. Revenue - Provincial	(64,890)	(121,300)	(121,300)
Total: Queen's Printer	6,599	(44,900)	(57,300)
3.3.03. PRINTING AND MICROGRAPHIC SERVICES			
01. Salaries	920,000	920,100	904,600
Operating Accounts:			
Employee Benefits	8,059	-	-
Transportation and Communications	8,026	9,200	9,200
Supplies	174,014	307,200	307,200
Purchased Services	413,648	490,200	490,200
Property, Furnishings and Equipment	5,846	7,100	7,100
02. Operating Accounts	609,593	813,700	813,700
Total: Printing and Micrographic Services	1,529,593	1,733,800	1,718,300
TOTAL: OTHER SERVICES	2,285,604	2,498,000	2,535,000
TOTAL: GOVERNMENT SERVICES	20,916,464	20,914,800	20,940,500

	_	Estima	ites
	Actual	Amended	Original
	\$	\$	\$
WORKPLACE HEALTH, SAFETY AND COMPENSATION REVIEW			
WORKPLACE HEALTH, SAFETY AND COMPENSATION REVIEW			
CURRENT			
4.1.01. WORKPLACE HEALTH, SAFETY AND COMPENSATION REVIEW			
01. Salaries	814,838	864,900	864,900
Operating Accounts:			
Employee Benefits	2,720	3,500	3,500
Transportation and Communications	31,301	41,200	41,200
Supplies	15,710	16,000	16,000
Professional Services	65,982	140,000	140,000
Purchased Services	138,913	163,400	163,400
Property, Furnishings and Equipment	2,846	3,400	3,400
02. Operating Accounts	257,472	367,500	367,500
·	1,072,310	1,232,400	1,232,400
02. Revenue - Provincial	(777,775)	(1,232,400)	(1,232,400)
Total: Workplace Health, Safety and Compensation Review	294,535		-
TOTAL: WORKPLACE HEALTH, SAFETY AND COMPENSATION REVIEW	294,535		<u>-</u>
TOTAL: WORKPLACE HEALTH, SAFETY AND COMPENSATION REVIEW	294,535		

	Actual	Estima	ites
		Amended	Original
	\$	\$	\$
FRENCH LANGUAGE SERVICES			
FRENCH LANGUAGE SERVICES			
CURRENT			
5.1.01. FRENCH LANGUAGE SERVICES			
01. Salaries	350,618	350,700	346,700
Operating Accounts:			
Employee Benefits	-	500	500
Transportation and Communications	5,801	8,000	8,000
Supplies	1,685	2,900	2,900
Professional Services	126,634	134,800	134,800
Purchased Services	615	3,700	3,700
02. Operating Accounts	134,735	149,900	149,900
10. Grants and Subsidies	4,000	4,000	4,000
	489,353	504,600	500,600
01. Revenue - Federal	(188,216)	(350,000)	(350,000)
Total: French Language Services	301,137	154,600	150,600
TOTAL: FRENCH LANGUAGE SERVICES	301,137	154,600	150,600
TOTAL: FRENCH LANGUAGE SERVICES	301,137	154,600	150,600
TOTAL: DEPARTMENT	28,068,851	26,117,800	26,117,800

DEPARTMENT OF SERVICE NEWFOUNDLAND AND LABRADOR (CONTINUED)

Summary of Gross Expenditure and Unexpended Balances

	\$
Original estimates (net)	26,117,800
Add (subtract) transfers of estimates	-
Addback revenue estimates net of transfers	11,597,400
Original estimates of expenditure	37,715,200
Supplementary supply	<u>-</u>
Total Appropriation	37,715,200
Total net expenditure	28,068,851
Add revenue less transfers and statutory payments	8,734,395
Total gross expenditure (budgetary, non-statutory)	36,803,246
Unexpended balance of appropriation	911,954

Summary of Cash Payments and Receipts

	Payments	Receipts	Net
		\$	\$
Current Account	36,723,034	8,644,051	28,078,983
Capital Account	80,212	90,344	(10,132)
Totals	36,803,246	8,734,395	28,068,851

SEAN DUTTON
Deputy Minister
Service Newfoundland and Labrador

DEPARTMENT OF TRANSPORTATION AND WORKS Statement of Expenditure and Related Revenue FOR THE YEAR ENDED 31 MARCH 2018

	-	Estima	tes
	Actual	Amended	Original
	\$	\$	\$
EXECUTIVE AND SUPPORT SERVICES			
MINISTER'S OFFICE			
CURRENT			
1.1.01. MINISTER'S OFFICE			
01. Salaries	190,563	196,000	198,000
Operating Accounts:			
Employee Benefits	2,046	400	400
Transportation and Communications	39,317	40,700	30,800
Supplies	2,065	3,100	3,100
Purchased Services	1,035	1,200	1,200
02. Operating Accounts	44,463	45,400	35,500
Total: Minister's Office	235,026	241,400	233,500
TOTAL: MINISTER'S OFFICE	235,026	241,400	233,500
GENERAL ADMINISTRATION			
CURRENT			
1.2.01. EXECUTIVE SUPPORT			
01. Salaries	1,049,037	1,050,400	1,025,100
Operating Accounts:	, ,	, ,	, ,
Employee Benefits	6,827	6,000	6,000
Transportation and Communications	43,716	44,500	39,000
Supplies	1,342	3,000	3,000
Purchased Services	603	1,000	1,000
Property, Furnishings and Equipment	1,047		-,556
02. Operating Accounts	53,535	54,500	49,000
Total: Executive Support	1,102,572	1,104,900	1,074,100

		Estimates	
	Actual	Amended	Original
	\$	\$	\$
EXECUTIVE AND SUPPORT SERVICES			
GENERAL ADMINISTRATION			
CURRENT			
1.2.02. ADMINISTRATIVE SUPPORT			
01. Salaries	1,256,123	1,260,600	1,092,600
Operating Accounts:			
Employee Benefits	1,922,086	2,025,700	2,025,700
Transportation and Communications	164,887	109,000	110,900
Supplies	31,261	24,100	79,100
Purchased Services	55,216	89,500	129,500
Property, Furnishings and Equipment	5,576	10,000	10,000
02. Operating Accounts	2,179,026	2,258,300	2,355,200
· ·	3,435,149	3,518,900	3,447,800
02. Revenue - Provincial	(4,369,767)	(510,000)	(510,000)
Total: Administrative Support	(934,618)	3,008,900	2,937,800
1.2.03. STRATEGIC AND SUPPORT SERVICES			
01. Salaries	696,737	698,200	894,400
Operating Accounts:			
Employee Benefits	3,992	1,500	1,500
Transportation and Communications	4,884	16,800	16,800
Supplies	893	1,500	1,500
Purchased Services	202	-	
02. Operating Accounts	9,971	19,800	19,800
10. Grants and Subsidies	36,785	40,000	40,000
Total: Strategic and Support Services	743,493	758,000	954,200
1.2.04. MAIL SERVICES			
01. Salaries	381,093	384,000	426,000
Operating Accounts:	•	•	•
Transportation and Communications	89,707	112,000	112,000
Supplies	34,268	23,700	23,700
Purchased Services	82,382	110,000	110,000
Property, Furnishings and Equipment	90	-	-,
02. Operating Accounts	206,447	245,700	245,700
Total: Mail Services	587,540	629,700	671,700

	<u>-</u>	Estima	ites
	Actual	Amended	Original
	\$	\$	\$
EXECUTIVE AND SUPPORT SERVICES			
GENERAL ADMINISTRATION			
CAPITAL			
1.2.05. ADMINISTRATIVE SUPPORT Operating Accounts:			
Property, Furnishings and Equipment	67,443	100,100	100
02. Operating Accounts	67,443	100,100	100
Total: Administrative Support	67,443	100,100	100
TOTAL: GENERAL ADMINISTRATION	1,566,430	5,601,600	5,637,900
TOTAL: EXECUTIVE AND SUPPORT SERVICES	1,801,456	5,843,000	5,871,400
OPERATIONS			
ROAD MAINTENANCE			
CURRENT			
2.1.01. ADMINISTRATION AND SUPPORT SERVICES			
01. Salaries	7,850,271	7,854,200	6,992,600
Operating Accounts:			
Employee Benefits	9,980	-	-
Transportation and Communications	1,463,205	1,591,900	1,527,900
Supplies	278,238	341,000	230,000
Professional Services	75,000	68,500	-
Purchased Services	839,938	859,500	645,000
Property, Furnishings and Equipment	14,391	4,500	4,500
02. Operating Accounts	2,680,752	2,865,400	2,407,400
10. Grants and Subsidies	33,751	46,500	40,000
Total: Administration and Support Services	10,564,774	10,766,100	9,440,000
2.1.02. SIGN SHOP			
01. Salaries	151,278	151,500	151,500
Operating Accounts:	101,210	,	,
Transportation and Communications	140	_	_
Supplies	184,324	211,200	211,200
Property, Furnishings and Equipment	60		211,200
02. Operating Accounts	184,524	211,200	211,200
52. 5ps. a.m.g / 1000am.to	335,802	362,700	362,700
02. Revenue - Provincial	(75,339)	(150,000)	(150,000)
Total: Sign Shop	260,463	212,700	212,700
Total. Oigh Onop	200,400	212,100	212,100

	Actual	Estimates	
		Amended \$	Original \$
	\$		
OPERATIONS			
ROAD MAINTENANCE			
CURRENT			
2.1.03. MAINTENANCE AND REPAIRS			
01. Salaries	9,499,022	9,500,600	9,448,900
Operating Accounts:			
Transportation and Communications	382,990	366,000	366,000
Supplies	6,422,370	7,000,000	7,000,000
Purchased Services	5,140,856	5,099,000	4,850,000
Property, Furnishings and Equipment	3,911	3,900	3,900
02. Operating Accounts	11,950,127	12,468,900	12,219,900
09. Allowances and Assistance	26,944	57,400	57,400
	21,476,093	22,026,900	21,726,200
02. Revenue - Provincial	(84,003)	(198,100)	(198,100)
Total: Maintenance and Repairs	21,392,090	21,828,800	21,528,100
2.1.04. SNOW AND ICE CONTROL			
01. Salaries	21,338,940	21,339,000	20,442,400
Operating Accounts:			
Transportation and Communications	239,676	277,800	262,800
Supplies	31,246,245	31,099,000	27,140,000
Purchased Services	11,614,816	13,236,500	9,711,900
02. Operating Accounts	43,100,737	44,613,300	37,114,700
	64,439,677	65,952,300	57,557,100
02. Revenue - Provincial	(3,934,535)	(4,040,000)	(4,040,000)
Total: Snow and Ice Control	60,505,142	61,912,300	53,517,100
TOTAL: ROAD MAINTENANCE	92,722,469	94,719,900	84,697,900

	Actual	Estimates	
		Amended	Original
	\$	\$	\$
OPERATIONS			
BUILDING MAINTENANCE, OPERATIONS AND ACCOMODATIONS			
CURRENT			
2.2.01. ADMINISTRATION			
01. Salaries	4,539,124	4,544,200	3,814,200
Operating Accounts:			
Employee Benefits	2,994	-	-
Transportation and Communications	446,915	490,200	540,200
Supplies	74,330	90,000	90,000
Professional Services	-	6,000	6,000
Purchased Services	25,902	34,800	34,800
Property, Furnishings and Equipment	2,788	11,500	11,500
02. Operating Accounts	552,929	632,500	682,500
Total: Administration	5,092,053	5,176,700	4,496,700
2.2.02. BUILDING UTILITIES AND MAINTENANCE			
01. Salaries	8,882,500	8,913,300	9,339,300
Operating Accounts:	0,00=,000	3,3 : 3,3 3	0,000,000
Transportation and Communications	118,134	116,400	116,400
Supplies	6,806	52,000	52,000
Purchased Services	30,180,709	31,202,000	33,581,000
Property, Furnishings and Equipment	9,705	900	900
02. Operating Accounts	30,315,354	31,371,300	33,750,300
	39,197,854	40,284,600	43,089,600
02. Revenue - Provincial	(1,076,436)	(1,300,000)	(1,300,000)
Total: Building Utilities and Maintenance	38,121,418	38,984,600	41,789,600
2.2.03. RENTALS			
Operating Accounts:			
Transportation and Communications	1,755	5,000	5,000
Supplies	1,732	-	-
Purchased Services	2,122,665	2,226,000	2,226,000
02. Operating Accounts	2,126,152	2,231,000	2,231,000
Total: Rentals	2,126,152	2,231,000	2,231,000
			_,,

	Actual	Estimates	
		Amended	Original
	\$	\$	\$
OPERATIONS			
BUILDING MAINTENANCE, OPERATIONS AND ACCOMODATIONS			
CAPITAL			
2.2.04. SALT STORAGE SHEDS			
Operating Accounts:			
Purchased Services	1,056,274	1,400,000	1,400,000
02. Operating Accounts	1,056,274	1,400,000	1,400,000
Total: Salt Storage Sheds	1,056,274	1,400,000	1,400,000
TOTAL: BUILDING MAINTENANCE, OPERATIONS			
AND ACCOMMODATIONS	46,395,897	47,792,300	49,917,300
EQUIPMENT MAINTENANCE			
CURRENT			
2.3.01. ADMINISTRATION			
01. Salaries	1,616,470	1,616,600	1,458,400
Operating Accounts:			
Transportation and Communications	5,685	13,300	13,300
Supplies	22,718	-	-
Purchased Services	1,115,323	1,141,300	1,126,300
02. Operating Accounts	1,143,726	1,154,600	1,139,600
Total: Administration	2,760,196	2,771,200	2,598,000
2.3.02. MAINTENANCE OF EQUIPMENT			
01. Salaries	9,127,892	9,128,000	9,836,200
Operating Accounts:	-, ,	-, -,	.,,
Transportation and Communications	196,256	212,900	212,900
Supplies	17,781,882	19,746,900	19,102,900
Purchased Services	2,620,760	2,012,400	2,012,400
Property, Furnishings and Equipment	3	<u> </u>	<u> </u>
02. Operating Accounts	20,598,901	21,972,200	21,328,200
	29,726,793	31,100,200	31,164,400
02. Revenue - Provincial		(30,000)	(30,000)
Total: Maintenance of Equipment	29,726,793	31,070,200	31,134,400

	Actual	Estimates	
		Amended	Original
	\$	\$	\$
OPERATIONS			
EQUIPMENT MAINTENANCE			
CAPITAL			
2.3.03. EQUIPMENT ACQUISITIONS Operating Accounts:			
Property, Furnishings and Equipment	5,740,250	5,889,000	5,249,000
02. Operating Accounts	5,740,250	5,889,000	5,249,000
02. Revenue - Provincial		(100,000)	(100,000)
Total: Equipment Acquisitions	5,740,250	5,789,000	5,149,000
TOTAL: EQUIPMENT MAINTENANCE	38,227,239	39,630,400	38,881,400
TOTAL: OPERATIONS	177,345,605	182,142,600	173,496,600
INFRASTRUCTURE			
ADMINISTRATION AND SUPPORT			
CURRENT			
3.1.01. ADMINISTRATIVE SUPPORT AND DESIGN			
01. Salaries	1,035,009	1,059,700	1,110,700
Operating Accounts:			
Employee Benefits	12,689	6,200	-
Transportation and Communications	51,943	90,000	90,000 65,000
Supplies Purchased Services	32,640 133,065	65,000 104,100	103,500
Property, Furnishings and Equipment	4,574	5,000	5,000
02. Operating Accounts	234,911	270,300	263,500
Total: Administrative Support and Design	1,269,920	1,330,000	1,374,200

	<u>-</u>	Estimates	
	Actual	Amended	Original
	\$	\$	\$
INFRASTRUCTURE			
ADMINISTRATION AND SUPPORT			
CURRENT			
3.1.02. PROJECT MANAGEMENT AND DESIGN			
01. Salaries	849,479	850,900	1,162,900
Operating Accounts:	, -	,	, , , , , , , , , , , , , , , , , , , ,
Employee Benefits	998	400	400
Transportation and Communications	11,713	35,000	35,000
Supplies	3,010	9,000	9,000
Purchased Services	2,145,644	2,183,000	2,398,000
Property, Furnishings and Equipment	380	2,000	2,000
02. Operating Accounts	2,161,745	2,229,400	2,444,400
	3,011,224	3,080,300	3,607,300
02. Revenue - Provincial	(983)	(5,000)	(5,000)
Total: Project Management and Design	3,010,241	3,075,300	3,602,300
TOTAL: ADMINISTRATION AND SUPPORT	4,280,161	4,405,300	4,976,500
ROAD CONSTRUCTION			
CURRENT			
3.2.01. ADMINISTRATIVE SUPPORT			
01. Salaries	292,100	292,100	292,100
Operating Accounts:			
Transportation and Communications	-	3,000	3,000
Supplies	21,806	21,000	21,000
Purchased Services	244		
02. Operating Accounts	22,050	24,000	24,000
Total: Administrative Support	314,150	316,100	316,100
3.2.02. PRE-ENGINEERING			
01. Salaries	63,764	92,300	97,300
Operating Accounts:	00,104	02,000	07,000
Transportation and Communications	-	3,000	3,000
Supplies	31,775	27,000	22,000
Professional Services	-	2,500	2,500
Purchased Services	-	2,500	2,500
02. Operating Accounts	31,775	35,000	30,000
Total: Pre-Engineering	95,539	127,300	127,300

	Actual	Estima	ates
		Amended	Original
	\$	\$	\$
INFRASTRUCTURE			
ROAD CONSTRUCTION			
CURRENT			
3.2.03. IMPROVEMENTS - PROVINCIAL ROADS			
01. Salaries	2,087,433	4,100,000	4,100,000
Operating Accounts:			
Transportation and Communications	125,632	350,000	350,000
Supplies	93,663	350,000	350,000
Professional Services	55,404	1,525,000	1,525,000
Purchased Services	17,729,176	25,525,200	30,425,000
02. Operating Accounts	18,003,875	27,750,200	32,650,000
10. Grants and Subsidies	270,500	300,000	300,000
Total: Improvements - Provincial Roads	20,361,808	32,150,200	37,050,000
P 1 1 1 1 1 1 1 1 1 1 1 1 1 1 1 1 1 1 1			, , , , , , , , , , , , , , , , , , , ,
3.2.04 CANADA STRATEGIC INFRASTRUCTURE FUND			
Operating Accounts:			
Purchased Services	_	40,000	40,000
02. Operating Accounts		40,000	40,000
01. Revenue - Federal	(114,075)	(603,300)	(603,300)
Total: Canada Strategic Infrastructure Fund	(114,075)	(563,300)	(563,300)
		(000,000)	(000,000
3.2.05. CANADA/NEWFOUNDLAND AND LABRADOR			
INFRASTRUCTURE FRAMEWORK AGREEMENT			
Operating Accounts:			
Employee Benefits	-	7,800	7,800
Purchased Services	2,019	- ,,,,,,,	.,000
02. Operating Accounts	2,019	7,800	7,800
01. Revenue - Federal	(635,632)	(311,100)	(311,100
Total: Canada/Newfoundland and Labrador	(000,002)	(011,100)	(011,100
Infrastructure Framework Agreement	(633,613)	(303,300)	(303,300
illiada dotaro i famowork / igroomork	(000,010)	(000,000)	(000,000
3.2.06. NEW BUILDING CANADA FUND			
01. Salaries	474,056	474,500	1,000,000
Operating Accounts:	414,000	17 1,000	1,000,000
Transportation and Communications	68,485	116,000	330,000
Supplies	52,625	80,000	330,000
Professional Services	32,025	35,000	200,000
Purchased Services	7,316,861	7,642,000	
			8,313,000
02. Operating Accounts	7,437,971	7,873,000	9,173,000
01 Povonuo Fodoral	7,912,027	8,347,500	10,173,000
01. Revenue - Federal	(4,507,664)	(4,275,000)	(4,275,000)
Total: New Building Canada Fund	3,404,363	4,072,500	5,898,000

	_	Estima	ates
	Actual	Amended	Original
	\$	\$	\$
INFRASTRUCTURE			
ROAD CONSTRUCTION			
CAPITAL			
3.2.07. CANADA/NEWFOUNDLAND AND LABRADOR INFRASTRUCTURE FRAMEWORK AGREEMENT			
01. Salaries	926,789	1,500,000	1,500,000
Operating Accounts:			
Transportation and Communications	12,774	209,100	209,100
Supplies	165,893	200,000	200,000
Professional Services	104,829	450,000	450,000
Purchased Services	8,267,535	22,370,100	22,370,100
02. Operating Accounts	8,551,031	23,229,200	23,229,200
	9,477,820	24,729,200	24,729,200
01. Revenue - Federal	(2,859,003)	(2,553,900)	(2,553,900)
Total: Canada/Newfoundland and Labrador			
Infrastructure Framework Agreement	6,618,817	22,175,300	22,175,300
3.2.08. ADMINISTRATIVE SUPPORT			
01. Salaries	2,690	112,600	112,600
Total: Administrative Support	2,690	112,600	112,600
3.2.09. IMPROVEMENT AND CONSTRUCTION - PROVINCIAL ROADS			
01. Salaries	2,939,634	2,940,000	2,210,000
Operating Accounts:			
Transportation and Communications	405,341	820,000	820,000
Supplies	194,331	390,000	820,000
Professional Services	8,034	1,975,000	650,000
Purchased Services	35,740,774	33,995,200	28,115,000
02. Operating Accounts	36,348,480	37,180,200	30,405,000
Total: Improvement and Construction - Provincial			
Roads	39,288,114	40,120,200	32,615,000

		Estim	ates
	Actual	Amended	Original
	\$	\$	\$
INFRASTRUCTURE			
ROAD CONSTRUCTION			
CAPITAL			
3.2.10. CANADA STRATEGIC INFRASTR	UCTURE FUND		
01. Salaries	226,256	608,500	431,300
Operating Accounts:			
Transportation and Commun	ications 6,152	30,000	30,000
Supplies	26,855	100,000	100,000
Professional Services	11,954	40,000	40,000
Purchased Services	3,025,998	9,802,500	7,237,700
02. Operating Accounts	3,070,959	9,972,500	7,407,700
	3,297,215	10,581,000	7,839,000
01. Revenue - Federal	(2,018,676)	(2,587,200)	(2,587,200
Total: Canada Strategic Infrastru	cture Fund <u>1,278,539</u>	7,993,800	5,251,800
3.2.11. TRANS LABRADOR HIGHWAY			
01. Salaries	1,282,556	1,900,000	2,000,000
Operating Accounts:	, ,	, ,	, ,
Transportation and Commun	ications 176,587	200,000	200,000
Supplies	107,787	100,000	100,000
Professional Services	1,196,429	2,000,000	2,000,000
Purchased Services	36,830,444	44,491,000	51,391,000
02. Operating Accounts	38,311,247	46,791,000	53,691,000
	39,593,803	48,691,000	55,691,000
01. Revenue - Federal	(15,884,701)	(12,950,400)	(12,950,400
Total: Trans Labrador Highway	23,709,102	35,740,600	42,740,600
3.2.12. NEW BUILDING CANADA FUND			
01. Salaries	866,901	1,000,000	1,000,000
Operating Accounts:	333,301	1,000,000	1,000,000
Transportation and Commun	ications 88,059	200,000	500,000
Supplies	83,117	283,500	500,000
Professional Services	-	100,000	300,000
Purchased Services	5,771,428	10,400,000	10,600,000
02. Operating Accounts	5,942,604	10,983,500	11,900,000
	6,809,505	11,983,500	12,900,000
01. Revenue - Federal	(2,848,630)	(3,225,000)	(3,225,000)
Total: New Building Canada Fund		8,758,500	9,675,000

	<u> </u>	Estima	ates
	Actual	Amended	Original
	\$	\$	\$
INFRASTRUCTURE			
ROAD CONSTRUCTION			
CAPITAL			
3.2.13. LAND ACQUISITION Operating Accounts:			
Property, Furnishings and Equipment	4,316,559	4,349,400	2,000,000
02. Operating Accounts	4,316,559	4,349,400	2,000,000
Total: Land Acquisition	4,316,559	4,349,400	2,000,000
TOTAL: ROAD CONSTRUCTION	102,602,868	155,049,900	157,095,100
BUILDING CONSTRUCTION			101,000,100
CURRENT			
00/ <u>-</u> 1			
3.3.01. ALTERATIONS AND IMPROVEMENTS TO EXISTING FACILITIES			
01. Salaries	331,581	500,000	500,000
Operating Accounts:	331,301	300,000	300,000
Transportation and Communications	8,995	50,000	50,000
Supplies	1,644	-	-
Professional Services	37,121	486,000	577,000
Purchased Services	3,458,788	4,420,900	4,420,900
Property, Furnishings and Equipment	90,455	-	-, :=0,000
02. Operating Accounts	3,597,003	4,956,900	5,047,900
2 2 4 2 2 2 2 2 2 2 2 2 2 2 2 2 2 2 2 2	3,928,584	5,456,900	5,547,900
02. Revenue - Provincial	(838,450)	(558,500)	(558,500)
Total: Alterations and Improvements		(000,000)	(===,===)
to Existing Facilities	3,090,134	4,898,400	4,989,400
CAPITAL			
3.3.02. DEVELOPMENT OF NEW FACILITIES			
01. Salaries	53,795	270,000	270,000
Operating Accounts:			
Transportation and Communications	3,412	1,000	1,000
Professional Services	30,688	130,000	230,000
Purchased Services	305,656	999,100	999,100
02. Operating Accounts	339,756	1,130,100	1,230,100
	393,551	1,400,100	1,500,100
02. Revenue - Provincial	(3,450)	<u>-</u> _	_
Total: Development of New Facilities	390,101	1,400,100	1,500,100
TOTAL: BUILDING CONSTRUCTION	3,480,235	6,298,500	6,489,500

	Actual	Estima	ates
		Amended	Original
	\$	\$	\$
INFRASTRUCTURE			
SCHOOL FACILITIES			
CURRENT			
3.4.01. SCHOOL FACILITIES - ALTERATIONS AND			
IMPROVEMENTS TO EXISTING FACILITIES		.==	.==
01. Salaries	934,000	977,800	977,800
Operating Accounts:	154	4,900	4,900
Employee Benefits Transportation and Communications	14,635	36,000	36,000
Supplies	5,112	8,400	8,400
Professional Services	401,673	2,524,100	2,524,100
Purchased Services	11,869,997	12,827,400	13,967,400
Property, Furnishings and Equipment	5,694	5,000	5,000
02. Operating Accounts	12,297,265	15,405,800	16,545,800
Total: School Facilities - Alterations and Improvements			
to Existing Facilities	13,231,265	16,383,600	17,523,600
CAPITAL			
3.4.02. SCHOOL FACILITIES - NEW CONSTRUCTION AND			
ALTERATIONS TO EXISTING FACILITIES			
Operating Accounts:			
Transportation and Communications	4,657	-	
Professional Services	1,917,743	7,039,100	7,039,100
Purchased Services	15,965,092	30,259,500	30,259,500
02. Operating Accounts	17,887,492	37,298,600	37,298,600
Total: School Facilities - New Construction and	47 007 400	27 200 600	27 200 600
Alterations to Existing Facilities	17,887,492	37,298,600	37,298,600
TOTAL: SCHOOL FACILITIES	31,118,757	53,682,200	54,822,200

	<u>-</u>	Estima	ates
	Actual	Amended	Original
	\$	\$	\$
INFRASTRUCTURE			
RESOURCE ROADS			
CAPITAL			
3.5.01. RESOURCE ROADS CONSTRUCTION			
01. Salaries	208,521	211,200	211,200
Operating Accounts:			
Transportation and Communications	8,071	17,500	17,500
Supplies	222,516	347,000	97,000
Professional Services	- 2 072 274	45,000	45,000
Purchased Services	2,972,274 176,463	3,050,000	3,050,000 250,000
Property, Furnishings and Equipment 02. Operating Accounts	3,379,324	3,459,500	3,459,500
10. Grants and Subsidies	18,400	18,600	18,600
Total: Resource Roads Construction	3,606,245	3,689,300	3,689,300
TOTAL: RESOURCE ROADS	3,606,245	3,689,300	3,689,300
TOTAL: INFRASTRUCTURE	145,088,266	223,125,200	227,072,600
AIR AND MARINE SERVICES			
AIR SUPPORT			
CURRENT			
4.1.01. AIR SUBSIDIES			
10. Grants and Subsidies	269,281	400,000	400,000
Total: Air Subsidies	269,281	400,000	400,000
4.1.02. AIRSTRIP MAINTENANCE			
01. Salaries	778,166	782,600	812,600
Operating Accounts:			
Transportation and Communications	99,088	122,500	125,000
Supplies	270,056	408,500	420,500
Professional Services	-	100,000	100,000
Purchased Services	297,032	178,200	481,000
02. Operating Accounts	666,176	809,200	1,126,500
O4 Daysaya Fadaral	1,444,342	1,591,800	1,939,100
01. Revenue - Federal	(206,904)	(240,000)	(240,000)
02. Revenue - Provincial	(153,796)	(140,000)	(140,000)
Total: Airstrip Maintenance	1,083,642	1,211,800	1,559,100

	<u>-</u>	Estima	ites
	Actual	Amended	Original
	\$	\$	\$
AIR AND MARINE SERVICES			
AIR SUPPORT			
CURRENT			
4.1.03. AIRSTRIPS			
01. Salaries	10,840	15,000	_
Operating Accounts:	10,010	10,000	
Purchased Services	257,893	260,000	275,000
02. Operating Accounts	257,893	260,000	275,000
	268,733	275,000	275,000
01. Revenue - Federal	(77,100)	(275,000)	(275,000)
Total: Airstrips	191,633		-
CAPITAL			
4.1.04. AIRSTRIPS			
Operating Accounts:			
Transportation and Communications	2,405	_	_
Purchased Services	330,930	-	_
Property, Furnishings and Equipment	, -	795,000	795,000
02. Operating Accounts	333,335	795,000	795,000
01. Revenue - Federal	(852,900)	(795,000)	(795,000)
Total: Airstrips	(519,565)	-	-
TOTAL: AIR SUPPORT	1,024,991	1,611,800	1,959,100
MARINE OPERATIONS			
CURRENT			
4.2.01. ADMINISTRATION			
01. Salaries	1,497,917	1,498,100	1,256,100
Operating Accounts:			
Employee Benefits	4,555	6,500	6,500
Transportation and Communications	89,546	105,500	105,500
Supplies	13,433	44,000	44,000
Purchased Services	60,417	43,800	43,800
Property, Furnishings and Equipment	483	2,900	2,900
02. Operating Accounts	168,434	202,700	202,700
Total: Administration	1,666,351	1,700,800	1,458,800

	-	Estima	ites
	Actual	Amended	Original
	\$	\$	\$
AIR AND MARINE SERVICES			
MARINE OPERATIONS			
CURRENT			
4.2.02. ISLAND FERRY OPERATIONS			
01. Salaries	20,783,771	20,800,200	18,741,700
Operating Accounts:			
Transportation and Communications	572,088	352,000	352,000
Supplies	8,456,332	9,575,000	9,575,000
Purchased Services	12,627,103	13,253,700	13,253,700
02. Operating Accounts	21,655,523	23,180,700	23,180,700
09. Allowances and Assistance	19,884	60,000	60,000
	42,459,178	44,040,900	41,982,400
02. Revenue - Provincial	(2,914,845)	(3,303,300)	(3,303,300)
Total: Island Ferry Operations	39,544,333	40,737,600	38,679,100
4.2.03. COASTAL LABRADOR FERRY OPERATIONS			
Operating Accounts:			
Supplies	4,439,011	4,800,000	4,800,000
Purchased Services	20,266,048	20,103,500	19,832,500
02. Operating Accounts	24,705,059	24,903,500	24,632,500
02. Revenue - Provincial	(4,946,424)	(4,473,700)	(4,473,700)
Total: Coastal Labrador Ferry Operations	19,758,635	20,429,800	20,158,800
4.2.04. FERRY TERMINALS			
01. Salaries	38,772	40,800	40,800
Operating Accounts:	•	,	,
Transportation and Communications	701	1,000	1,000
Supplies	2,889	· -	-
Professional Services	6,400	10,000	10,000
Purchased Services	1,028,015	1,449,200	1,449,200
02. Operating Accounts	1,038,005	1,460,200	1,460,200
Total: Ferry Terminals	1,076,777	1,501,000	1,501,000

	<u>-</u>	Estima	ites
	Actual	Amended	Original
	\$	\$	\$
AIR AND MARINE SERVICES			
MARINE OPERATIONS			
CURRENT			
4.2.05. PROVINCIAL FERRY VESSEL REFITS Operating Accounts:			
Transportation and Communications	6,262	-	-
Purchased Services	5,674,744	7,601,500	7,601,500
02. Operating Accounts	5,681,006	7,601,500	7,601,500
Total: Provincial Ferry Vessel Refits	5,681,006	7,601,500	7,601,500
4.2.06. PASSENGER FERRY SERVICE INFRASTRUCTURE Operating Accounts:			
Purchased Services	973,000	973,000	973,000
02. Operating Accounts	973,000	973,000	973,000
01. Revenue - Federal	(324,300)	(324,300)	(324,300)
Total: Passenger Ferry Service Infrastructure	648,700	648,700	648,700
CAPITAL			
4.2.07. FERRY TERMINALS			
01. Salaries	109,800	220,000	220,000
Operating Accounts:		50.000	=0.000
Transportation and Communications	5,295	50,000	50,000
Supplies	400.000	25,000	25,000
Professional Services	103,206	40,000	40,000
Purchased Services	2,150,646	3,688,600	5,638,000
02. Operating Accounts	2,259,147	3,803,600	5,753,000
Total: Ferry Terminals	2,368,947	4,023,600	5,973,000
4.2.08. FERRY VESSELS			
02. Revenue - Provincial	<u>-</u>	(100,000)	(100,000)
Total: Ferry Vessels	<u> </u>	(100,000)	(100,000)

	<u>-</u>	Estima	ates
	Actual	Amended	Original
	\$	\$	\$
AIR AND MARINE SERVICES			
MARINE OPERATIONS			
CAPITAL			
4.2.09. PROVINCIAL FERRY VESSEL REFITS			
Operating Accounts:			
Purchased Services	4,181,718	5,498,500	5,898,500
02. Operating Accounts	4,181,718	5,498,500	5,898,500
Total: Provincial Ferry Vessel Refits	4,181,718	5,498,500	5,898,500
4.2.10. PASSENGER FERRY SERVICE INFRASTRUCTURE Operating Accounts:			
Purchased Services	2,577,755	2,821,000	2,821,000
02. Operating Accounts	2,577,755	2,821,000	2,821,000
01. Revenue - Federal	(1,284,010)	(1,306,900)	(1,306,900)
Total: Passenger Ferry Service Infrastructure	1,293,745	1,514,100	1,514,100
TOTAL: MARINE OPERATIONS	76,220,212	83,555,600	83,333,500
AIR SERVICES			
CURRENT			
4.3.01. ADMINISTRATION AND HANGAR FACILITIES 01. Salaries Operating Accounts: Employee Benefits	1,379,333 246	1,382,700	1,412,700
Transportation and Communications	89,129	108,000	108,000
Supplies	22,811	18,000	18,000
Purchased Services	17,485	15,000	15,000
Property, Furnishings and Equipment	428		-
02. Operating Accounts	130,099	141,000	141,000
Total: Administration and Hangar Facilities	1,509,432	1,523,700	1,553,700
.			

		Estima	ates
	Actual	Amended	Original
	\$	\$	\$
AIR AND MARINE SERVICES			
AIR SERVICES			
CURRENT			
4.3.02. GOVERNMENT-OPERATED AIRCRAFT			
01. Salaries	4,028,904	4,029,400	4,015,400
Operating Accounts:	000		
Employee Benefits	298	-	4 === 0 000
Transportation and Communications	836,106	1,220,700	1,750,200
Supplies	1,701,108	2,204,800	2,329,800
Purchased Services	1,969,061	1,620,000	2,145,000
02. Operating Accounts	4,506,573	5,045,500	6,225,000
10. Grants and Subsidies	1,285,500	1,285,500	1,285,500
	9,820,977	10,360,400	11,525,900
01. Revenue - Federal	(150,000)	(150,000)	(150,000)
02. Revenue - Provincial	(765,426)	(550,000)	(550,000)
Total: Government-Operated Aircraft	8,905,551	9,660,400	10,825,900
CAPITAL			
4.3.03. GOVERNMENT-OPERATED AIRCRAFT			
02. Revenue - Provincial	<u>-</u> _	(1,700,000)	(1,700,000)
Total: Government-Operated Aircraft		(1,700,000)	(1,700,000)
TOTAL: AIR SERVICES	10,414,983	9,484,100	10,679,600
TOTAL: AIR AND MARINE SERVICES	87,660,186	94,651,500	95,972,200
TOTAL: DEPARTMENT	411,895,513	505,762,300	502,412,800

DEPARTMENT OF TRANSPORTATION AND WORKS (CONTINUED)

Summary of Gross Expenditure and Unexpended Balances

	\$
Original estimates (net)	502,412,800
Add (subtract) transfers of estimates	3,349,500
Addback revenue estimates net of transfers	46,755,700
Original estimates of expenditure	552,518,000
Supplementary supply	
Total Appropriation	552,518,000
Total net expenditure	411,895,513
Add revenue less transfers and statutory payments	50,927,049
Total gross expenditure (budgetary, non-statutory)	462,822,562
Unexpended balance of appropriation	<u>89,695,438</u>

Summary of Cash Payments and Receipts

	<u>Payments</u>	Receipts	Net
	\$	\$	\$
Current Account	321,823,846	25,175,679	296,648,167
Capital Account	140,998,716	25,751,370	115,247,346
Totals	462,822,562	50,927,049	411,895,513

TRACY KING Deputy Minister Transportation and Works

LEGISLATURE Statement of Expenditure and Related Revenue FOR THE YEAR ENDED 31 MARCH 2018

		_	Estimates	
		Actual	Amended	Original
		\$	\$	\$
HOUSE OF	ASSEMBLY			
HOUSE OF	ASSEMBLY			
	CURRENT			
1.1.01.	ADMINISTRATIVE SUPPORT			
	01. Salaries	1,916,020	1,924,800	1,854,800
	Operating Accounts:			
	Employee Benefits	3,660	4,500	4,500
	Transportation and Communications	46,742	61,300	61,300
	Supplies	22,859	36,200	36,200
	Professional Services	56,240	71,100	71,100
	Purchased Services	36,851	62,000	62,000
	Property, Furnishings and Equipment	49,281	86,800	92,500
	02. Operating Accounts	215,633	321,900	327,600
		2,131,653	2,246,700	2,182,400
	02. Revenue - Provincial	(625)	_	-
	Total: Administrative Support	2,131,028	2,246,700	2,182,400
1.1.02.	LEGISLATIVE LIBRARY AND RECORDS MANAGEMENT			
	01. Salaries	646,706	660,500	660,500
	Operating Accounts:			
	Employee Benefits	1,907	2,000	900
	Transportation and Communications	4,511	8,400	10,200
	Supplies	47,006	47,700	47,000
	Purchased Services	8,175	8,500	8,500
	02. Operating Accounts	61,599	66,600	66,600
	Total: Legislative Library and Records	708,305	727,100	727,100
	Management		<u> </u>	<u> </u>

	Actual	Estima	tes
		Amended	Original
	\$	\$	\$
HOUSE OF ASSEMBLY			
HOUSE OF ASSEMBLY			
CURRENT			
1.1.03. HANSARD AND THE BROADCAST CENTRE			
01. Salaries	620,297	638,000	638,000
Operating Accounts:			
Employee Benefits	600	600	600
Transportation and Communications	10,258	11,300	7,300
Supplies	17,899	21,900	21,900
Purchased Services	184,337	202,700	248,500
Property, Furnishings and Equipment	109,950	110,000	10,000
02. Operating Accounts	323,044	346,500	288,300
Total: Hansard and the Broadcast Centre	943,341	984,500	926,300
1.1.04. MEMBERS' RESOURCES			
01. Salaries	6,105,713	6,329,600	6,463,600
Operating Accounts:			
Transportation and Communications	10	5,200	5,200
Purchased Services	1,675	10,000	10,000
02. Operating Accounts	1,685	15,200	15,200
09. Allowances and Assistance	1,379,873	2,309,800	2,363,800
10. Grants and Subsidies	1,426	1,500	1,500
	7,488,697	8,656,100	8,844,100
02. Revenue - Provincial	(41,990)		
Total: Members' Resources	7,446,707	8,656,100	8,844,100

	-	Estima	ites
	Actual	Amended	Original
	\$	\$	\$
HOUSE OF ASSEMBLY			
HOUSE OF ASSEMBLY			
CURRENT			
1.1.05. HOUSE OPERATIONS			
01. Salaries	185,634	212,400	212,400
Operating Accounts:			
Employee Benefits	9,099	9,100	5,900
Transportation and Communications	58,671	122,500	125,700
Supplies	11,594	14,500	14,500
Professional Services	720	3,900	3,900
Purchased Services	27,879	31,500	31,500
Property, Furnishings and Equipment	834	1,700	1,700
02. Operating Accounts	108,797	183,200	183,200
10. Grants and Subsidies	10,924	11,500	11,500
Total: House Operations	305,355	407,100	407,100
1.1.06. GOVERNMENT MEMBERS CAUCUS			
01. Salaries	590,762	591,000	567,200
Operating Accounts:	•	ŕ	,
Employee Benefits	-	1,700	1,700
Transportation and Communications	17,898	19,000	23,000
Supplies	12,004	13,200	13,200
Purchased Services	11,921	14,000	10,000
Property, Furnishings and Equipment	2,820	3,200	3,200
02. Operating Accounts	44,643	51,100	51,100
10. Grants and Subsidies	41,356	41,400	41,400
Total: Government Members Caucus	676,761	683,500	659,700

	-	Estima	ites
	Actual	Amended	Original
	\$	\$	\$
HOUSE OF ASSEMBLY			
HOUSE OF ASSEMBLY			
CURRENT			
1.1.07. OFFICIAL OPPOSITION CAUCUS 01. Salaries Operating Accounts:	860,808	927,700	927,700
Employee Benefits	1,702	2,500	2,500
Transportation and Communications	19,966	75,900	75,900
Supplies	8,612	19,900	19,900
Purchased Services	11,466	18,700	18,700
Property, Furnishings and Equipment	3,219	4,700	4,700
02. Operating Accounts	44,965	121,700	121,700
10. Grants and Subsidies	11,409	11,500	11,500
Total: Official Opposition Caucus	917,182	1,060,900	1,060,900
1.1.08. THIRD PARTY CAUCUS			
01. Salaries	392,595	392,600	352,400
Operating Accounts:			
Employee Benefits	-	1,000	1,000
Transportation and Communications	6,981	9,300	13,600
Supplies	4,565	4,900	7,800
Purchased Services	10,364	12,200	5,900
Property, Furnishings and Equipment	2,734	2,800	1,900
02. Operating Accounts	24,644	30,200	30,200
10. Grants and Subsidies	11,409	11,500	11,500
Total: Third Party Caucus	428,648	434,300	394,100
TOTAL: HOUSE OF ASSEMBLY	13,557,327	15,200,200	15,201,700
TOTAL: HOUSE OF ASSEMBLY	13,557,327	15,200,200	15,201,700

	<u>-</u>	Estimates	
	Actual	Amended	Original
	\$	\$	\$
OFFICE OF THE AUDITOR GENERAL			
OFFICE OF THE AUDITOR GENERAL			
CURRENT			
2.1.01. AUDITOR GENERAL OPERATIONS			
01. Salaries	2,801,743	3,016,500	3,056,500
01. Salaries (Statutory)	474,622	178,300	178,300
Operating Accounts:			
Employee Benefits	93,949	94,800	94,800
Transportation and Communications	75,479	112,200	112,200
Supplies	46,800	64,400	64,400
Professional Services	169,486	139,000	99,000
Purchased Services	255,472	266,800	266,800
Property, Furnishings and Equipment	9,233	21,100	21,100
02. Operating Accounts	650,419	698,300	658,300
Total: Auditor General Operations	3,926,784	3,893,100	3,893,100
TOTAL: OFFICE OF THE AUDITOR GENERAL	3,926,784	3,893,100	3,893,100
TOTAL: OFFICE OF THE AUDITOR GENERAL	3,926,784	3,893,100	3,893,100
OFFICE OF THE CHIEF ELECTORAL OFFICER			
OFFICE OF THE CHIEF ELECTORAL OFFICER			
CURRENT			
3.1.01. OFFICE OF THE CHIEF ELECTORAL OFFICER			
01. Salaries	802,201	864,400	864,400
Operating Accounts:			
Employee Benefits	3,374	4,500	4,500
Transportation and Communications	29,911	41,800	46,900
Supplies	6,610	7,000	9,000
Professional Services	19,537	27,000	33,000
Purchased Services	159,003	159,100	146,000
Property, Furnishings and Equipment	6,052	7,000	7,000
02. Operating Accounts	224,487	246,400	246,400
Total: Office of the Chief Electoral Officer	1,026,688	1,110,800	1,110,800
TOTAL: OFFICE OF THE CHIEF ELECTORAL OFFICER	1,026,688	1,110,800	1,110,800
TOTAL: OFFICE OF THE CHIEF ELECTORAL OFFICER	1,026,688	1,110,800	1,110,800

	-	Estimates	
	Actual	Amended	Original
	\$	\$	\$
OFFICE OF THE CITIZENS' REPRESENTATIVE			
OFFICE OF THE CITIZENS' REPRESENTATIVE			
CURRENT			
4.1.01. OFFICE OF THE CITIZENS' REPRESENTATIVE			
01. Salaries	667,228	677,000	677,000
Operating Accounts:			
Employee Benefits	3,847	8,000	8,000
Transportation and Communications	14,280	34,800	34,800
Supplies	1,813	5,000	5,000
Professional Services	-	12,000	12,000
Purchased Services	67,093	85,400	85,400
Property, Furnishings and Equipment	1,749	4,000	4,000
02. Operating Accounts	88,782	149,200	149,200
Total: Office of the Citizens' Representative	756,010	826,200	826,200
TOTAL: OFFICE OF THE CITIZENS' REPRESENTATIVE	756,010	826,200	826,200
TOTAL: OFFICE OF THE CITIZENS' REPRESENTATIVE	756,010	826,200	826,200
OFFICE OF THE CHILD AND YOUTH ADVOCATE			
OFFICE OF THE CHILD AND YOUTH ADVOCATE			
CURRENT			
5.1.01. OFFICE OF THE CHILD AND YOUTH ADVOCATE			
01. Salaries	1,087,316	1,150,100	1,150,100
Operating Accounts:			
Employee Benefits	3,244	3,500	3,500
Transportation and Communications	46,891	55,400	55,400
Supplies	4,942	6,000	6,000
Professional Services	13,585	19,000	19,000
Purchased Services	154,094	160,900	160,900
Property, Furnishings and Equipment	3,863	4,000	4,000
02. Operating Accounts	226,619	248,800	248,800
Total: Office of the Child and Youth Advocate	1,313,935	1,398,900	1,398,900
TOTAL: OFFICE OF THE CHILD AND YOUTH ADVOCATE	1,313,935	1,398,900	1,398,900
TOTAL: OFFICE OF THE CHILD AND YOUTH ADVOCATE	1,313,935	1,398,900	1,398,900

	<u>-</u>	Estima	tes
	Actual	Amended	Original
	\$	\$	\$
OFFICE OF THE INFORMATION AND PRIVACY COMMISSIONER			
OFFICE OF THE INFORMATION AND PRIVACY COMMISSIONER			
CURRENT			
6.1.01. OFFICE OF THE INFORMATION AND PRIVACY COMMISSIONER			
01. Salaries	953,380	1,116,800	1,116,800
Operating Accounts:			
Employee Benefits	4,252	6,500	6,500
Transportation and Communications	25,214	30,500	32,800
Supplies	5,806	7,700	7,700
Professional Services	43,881	50,000	50,000
Purchased Services	121,307	122,400	122,400
Property, Furnishings and Equipment	3,264	3,300	1,000
02. Operating Accounts	203,724	220,400	220,400
	1,157,104	1,337,200	1,337,200
02. Revenue - Provincial	(895)	-	_
Total: Office of the Information and			
Privacy Commissioner	1,156,209	1,337,200	1,337,200
TOTAL: OFFICE OF THE INFORMATION AND			
PRIVACY COMMISSIONER	1,156,209	1,337,200	1,337,200
TOTAL: OFFICE OF THE INFORMATION AND			
PRIVACY COMMISSIONER	1,156,209	1,337,200	1,337,200

	_	Estima	ites
	Actual	Amended	Original
	\$	\$	\$
OFFICE OF THE SENIORS' ADVOCATE			
OFFICE OF THE SENIORS' ADVOCATE			
CURRENT			
7.1.01. OFFICE OF THE SENIORS' ADVOCATE			
01. Salaries	76,992	384,000	386,400
Operating Accounts:			
Employee Benefits	520	5,700	5,700
Transportation and Communications	3,061	35,000	35,000
Supplies	2,692	6,800	6,800
Professional Services	-	9,000	9,000
Purchased Services	15,442	39,700	52,100
Property, Furnishings and Equipment	21,153	21,300	5,000
02. Operating Accounts	42,868	117,500	113,600
Total: Office of the Seniors' Advocate	119,860	501,500	500,000
TOTAL: OFFICE OF SENIORS' ADVOCATE	119,860	501,500	500,000
TOTAL: OFFICE OF SENIORS' ADVOCATE	119,860	501,500	500,000
TOTAL: LEGISLATURE	21,856,813	24,267,900	24,267,900

Summary of Gross Expenditure and Unexpended Balances

	\$
Original estimates (net)	24,267,900
Add (subtract) transfers of estimates	-
Addback revenue estimates net of transfers and statutory payments	(178,300)
Original estimates of expenditure	24,089,600
Supplementary supply	<u></u>
Total Appropriation	24,089,600
Total net expenditure	21,856,813
Add revenue less transfers and statutory payments	(431,112)
Total gross expenditure (budgetary, non-statutory)	21,425,701
Unexpended balance of appropriation	2,663,899

Summary of Cash Payments and Receipts

_	Payments	Receipts	Net
	\$	\$	\$
Current Account	21,900,323	43,510	21,856,813

JULIA MULLALEY, CPA, CA

Auditor General

 $\mathsf{BRUCE}\;\mathsf{CHAULK},\;\mathsf{CPA},\;\mathsf{CMA}$

Chief Electoral Officer

and Commissioner for Legisative

Standards

BARRY FLEMING, QC Citizens' Representative

DONOVAN MOLLOY, QC Information and Privacy Commissioner JACQUELINE LAKE KAVANAGH
Child and Youth Advocate

SANDRA BARNES

Clerk of the House of Assembly

DR. SUZANNE BRAKE Seniors' Advocate

DEPARTMENT OF ADVANCED EDUCATION, SKILLS AND LABOUR Statement of Expenditure and Related Revenue FOR THE YEAR ENDED 31 MARCH 2018

	<u>-</u>	Estima	ites
	Actual	Amended	Original
	\$	\$	\$
EXECUTIVE AND SUPPORT SERVICES			
MINISTER'S OFFICE			
CURRENT			
1.1.01. MINISTER'S OFFICE			
01. Salaries	180,768	194,500	194,500
Operating Accounts:			
Transportation and Communications	50,538	59,900	59,900
Supplies	303	1,500	1,500
Purchased Services	4,276	3,600	3,600
02. Operating Accounts	55,117	65,000	65,000
Total: Minister's Office	235,885	259,500	259,500
TOTAL: MINISTER'S OFFICE	235,885	259,500	259,500
GENERAL ADMINISTRATION			
CURRENT			
1.2.01. EXECUTIVE SUPPORT			
01. Salaries	943,325	999,300	999,300
Operating Accounts:			
Employee Benefits	88	1,500	1,500
Transportation and Communications	33,744	49,100	49,100
Supplies	746	4,800	4,800
Purchased Services	7,863	9,500	9,500
Property, Furnishings and Equipment	<u>-</u>	1,000	1,000
02. Operating Accounts	42,441	65,900	65,900
Total: Executive Support	985,766	1,065,200	1,065,200

Actual Nemotion Actual Nem		-	Estima	ites
### Company		Actual	Amended	Original
CURRENT CURR		\$	\$	\$
1.2.02. ADMINISTRATIVE SUPPORT 1.2.02. ADMINISTRATIVE SUPPORT 1.2.02. ADMINISTRATIVE SUPPORT 1.2.02. ADMINISTRATIVE SUPPORT 1.2.03. PROGRAM DEVELOPMENT AND PLANNING 1.2.03. Professional Services 1.0.04. Administrative Supports 1.0.04. Administrative Supports 1.0.04. Administrative Supplies 1.0.04. Administrative Supports 1.0.04. Administrative Supports 1.0.04. Administrative Support 1.0.04. Administr	EXECUTIVE AND SUPPORT SERVICES			
1.2.02. ADMINISTRATIVE SUPPORT 01. Salaries 2,337,395 2,371,800 2,371,800 Operating Accounts: Employee Benefits 165,721 192,000 192,000 Transportation and Communications 77,641 74,400 74,400 Supplies 27,956 19,300 19,300 Professional Services 20,681 20,000 20,000 Purchased Services 2,411,090 2,647,300 2,595,300 02. Operating Accounts 2,706,042 2,956,400 2,904,400 02. Operating Accounts 2,706,042 2,956,400 2,904,400 02. Revenue - Provincial 638,520 (200,000) (200,000) Total: Administrative Support 4,404,917 5,128,200 5,076,200 01. Salaries 01. Salaries 01. Salaries 01. Salaries 02. Supplies 791 3,400 3,400 7 ransportation and Communications 15,106 27,200 27,200 Supplies 791 3,400 3,400 Professional Services 21,475 19,800 33,800 Purchased Services 21,475 19,800 33,800 Purchased Services 1,348 6,400 10,400 Property, Furnishings and Equipment 842 1,000	GENERAL ADMINISTRATION			
01. Salaries 2,337,395 2,371,800 2,371,800 Operating Accounts: Employee Benefits 165,721 192,000 192,000 Transportation and Communications 77,641 74,400 74,400 Supplies 27,956 19,300 19,300 Professional Services 20,681 20,000 20,000 Purchased Services 2,411,090 2,647,300 2,595,300 Property, Furnishings and Equipment 2,953 3,400 3,400 02. Operating Accounts 2,706,042 2,956,400 2,904,400 02. Revenue - Provincial (638,520) (200,000) 200,000 Total: Administrative Support 4,404,917 5,128,200 5,076,200 1.2.03. PROGRAM DEVELOPMENT AND PLANNING 1,134,842 1,143,900 1,048,900 Operating Accounts: Employee Benefits 500 1,400 1,400 Transportation and Communications 15,106 27,200 27,200 Supplies 791 3,400 33,800 Professional Services 1,348 6	CURRENT			
Departing Accounts: Employee Benefits 165,721 192,000 192,000 774,400 774,400 774,641 74,400	1.2.02. ADMINISTRATIVE SUPPORT			
Employee Benefits 165,721 192,000 192,000 Transportation and Communications 77,641 74,400 74,400 Supplies 27,956 19,300 19,300 Professional Services 20,681 20,000 20,000 Purchased Services 2,411,090 2,647,300 2,595,300 Property, Furnishings and Equipment 2,953 3,400 3,400 02. Operating Accounts 2,706,042 2,956,400 2,904,400 5,043,437 5,328,200 5,276,200 02. Revenue - Provincial (638,520) (200,000) (200,000) Total: Administrative Support 4,404,917 5,128,200 5,076,200 1.2.03. PROGRAM DEVELOPMENT AND PLANNING 1,134,842 1,143,900 1,048,900 Operating Accounts: Employee Benefits 500 1,400 1,400 Transportation and Communications 15,106 27,200 27,200 Supplies 791 3,400 3,400 Professional Services 1,348 6,400 10,000 P	01. Salaries	2,337,395	2,371,800	2,371,800
Transportation and Communications 77,641 74,400 74,400 Supplies 27,956 19,300 19,300 Professional Services 20,681 20,000 20,000 Purchased Services 2,411,090 2,647,300 2,595,300 Property, Furnishings and Equipment 2,953 3,400 3,400 02. Operating Accounts 2,706,042 2,956,400 2,904,400 02. Revenue - Provincial (638,520) (200,000) 200,000 Total: Administrative Support 4,404,917 5,128,200 5,076,200 1.2.03. PROGRAM DEVELOPMENT AND PLANNING 1,134,842 1,143,900 1,048,900 Operating Accounts: Employee Benefits 500 1,400 1,400 Transportation and Communications 15,106 27,200 27,200 Supplies 791 3,400 3,800 Professional Services 21,475 19,800 33,800 Purchased Services 1,348 6,400 10,400 Property, Furnishings and Equipment 842 1,000 1,000 <th>Operating Accounts:</th> <th></th> <td></td> <td></td>	Operating Accounts:			
Supplies 27,956 19,300 19,300 Professional Services 20,681 20,000 20,000 Purchased Services 2,411,090 2,647,300 2,595,300 Property, Furnishings and Equipment 2,953 3,400 2,904,400 02. Operating Accounts 2,706,042 2,956,400 2,904,400 5,043,437 5,328,200 5,276,200 02. Revenue - Provincial (638,520) (200,000) (200,000) Total: Administrative Support 4,404,917 5,128,200 5,076,200 1.2.03. PROGRAM DEVELOPMENT AND PLANNING 01. Salaries 1,134,842 1,143,900 1,048,900 Operating Accounts: Employee Benefits 500 1,400 1,400 Transportation and Communications 15,106 27,200 27,200 Supplies 791 3,400 3,400 Professional Services 21,475 19,800 33,800 Purchased Services 1,348 6,400 10,400 Property, Furnishings and Equipment 842 1,000<	Employee Benefits	165,721	192,000	192,000
Professional Services 20,681 20,000 20,000 Purchased Services 2,411,090 2,647,300 2,595,300 Property, Furnishings and Equipment 2,953 3,400 3,400 02. Operating Accounts 2,706,042 2,956,400 2,904,400 5,043,437 5,328,200 5,276,200 12. Revenue - Provincial (638,520) (200,000) (200,000) Total: Administrative Support 4,404,917 5,128,200 5,076,200 1.2.03. PROGRAM DEVELOPMENT AND PLANNING 01. Salaries 1,134,842 1,143,900 1,048,900 Operating Accounts: Employee Benefits 500 1,400 1,400 Transportation and Communications 15,106 27,200 27,200 Supplies 791 3,400 3,400 Professional Services 21,475 19,800 33,800 Purchased Services 1,348 6,400 10,400 Property, Furnishings and Equipment 842 1,000 1,000 02. Operating Accounts 40,062 <t< td=""><th>Transportation and Communications</th><th>77,641</th><td>74,400</td><td>74,400</td></t<>	Transportation and Communications	77,641	74,400	74,400
Purchased Services 2,411,090 2,647,300 2,595,300 Property, Furnishings and Equipment 2,953 3,400 3,400 02. Operating Accounts 2,706,042 2,956,400 2,904,400 5,043,437 5,328,200 5,276,200 02. Revenue - Provincial (638,520) (200,000) (200,000) Total: Administrative Support 4,404,917 5,128,200 5,076,200 1.2.03. PROGRAM DEVELOPMENT AND PLANNING 01. Salaries 1,134,842 1,143,900 1,048,900 Operating Accounts: 500 1,400 1,400 Transportation and Communications 15,106 27,200 27,200 Supplies 791 3,400 3,400 Professional Services 21,475 19,800 33,800 Purchased Services 1,348 6,400 10,400 Property, Furnishings and Equipment 842 1,000 1,000 02. Operating Accounts 40,062 59,200 77,200 10. Grants and Subsidies 1,176,704 1,224,100	Supplies	27,956	19,300	19,300
Property, Furnishings and Equipment 2,953 3,400 3,400 02. Operating Accounts 2,706,042 2,956,400 2,904,400 5,043,437 5,328,200 5,276,200 02. Revenue - Provincial (638,520) (200,000) (200,000) Total: Administrative Support 4,404,917 5,128,200 5,076,200 1.2.03. PROGRAM DEVELOPMENT AND PLANNING 3,134,842 1,143,900 1,048,900 Operating Accounts: Employee Benefits 500 1,400 1,400 Transportation and Communications 15,106 27,200 27,200 Supplies 791 3,400 3,400 Professional Services 21,475 19,800 33,800 Purchased Services 1,348 6,400 10,400 Property, Furnishings and Equipment 842 1,000 1,000 02. Operating Accounts 1,800 21,000 21,000 10. Grants and Subsidies 1,800 21,000 21,000 10. Exevenue - Provincial (750) (80,000) (80,000)	Professional Services	20,681	20,000	20,000
02. Operating Accounts 2,706,042 2,956,400 2,904,400 5,043,437 5,328,200 5,276,200 02. Revenue - Provincial (638,520) (200,000) (200,000) Total: Administrative Support 4,404,917 5,128,200 5,076,200 1.2.03. PROGRAM DEVELOPMENT AND PLANNING 01. Salaries 1,134,842 1,143,900 1,048,900 Operating Accounts: Employee Benefits 500 1,400 1,400 Transportation and Communications 15,106 27,200 27,200 Supplies 791 3,400 3,400 Professional Services 21,475 19,800 33,800 Purchased Services 1,348 6,400 10,400 Property, Furnishings and Equipment 842 1,000 10,000 02. Operating Accounts 40,062 59,200 77,200 10. Grants and Subsidies 1,800 21,000 21,000 1,176,704 1,224,100 1,147,100 02. Revenue - Provincial (750) (80,000) (80,000)	Purchased Services	2,411,090	2,647,300	2,595,300
02. Revenue - Provincial 5,043,437 5,328,200 5,276,200 Total: Administrative Support 4,404,917 5,128,200 5,076,200 1.2.03. PROGRAM DEVELOPMENT AND PLANNING 01. Salaries 1,134,842 1,143,900 1,048,900 Operating Accounts: 500 1,400 1,400 Employee Benefits 500 1,400 1,400 Transportation and Communications 15,106 27,200 27,200 Supplies 791 3,400 3,400 Professional Services 21,475 19,800 33,800 Purchased Services 1,348 6,400 10,400 Property, Furnishings and Equipment 842 1,000 1,000 02. Operating Accounts 40,062 59,200 77,200 10. Grants and Subsidies 1,800 21,000 21,000 10. Grants and Subsidies 1,176,704 1,224,100 1,147,100 02. Revenue - Provincial (750) (80,000) (80,000) Total: Program Development and Planning 1,175,954 1,144,100 1,067,100	Property, Furnishings and Equipment	2,953	3,400	3,400
02. Revenue - Provincial Total: Administrative Support (638,520) (200,000) (200,000) Total: Administrative Support 4,404,917 5,128,200 5,076,200 1.2.03. PROGRAM DEVELOPMENT AND PLANNING 01. Salaries 1,134,842 1,143,900 1,048,900 Operating Accounts: 500 1,400 1,400 Employee Benefits 500 1,400 1,400 Transportation and Communications 15,106 27,200 27,200 Supplies 791 3,400 3,400 Professional Services 21,475 19,800 33,800 Purchased Services 1,348 6,400 10,400 Property, Furnishings and Equipment 842 1,000 1,000 02. Operating Accounts 40,062 59,200 77,200 10. Grants and Subsidies 1,800 21,000 21,000 10. Grants and Subsidies 1,176,704 1,224,100 1,147,100 02. Revenue - Provincial (750) (80,000) (80,000) Total: Program Development and Planning	02. Operating Accounts	2,706,042	2,956,400	2,904,400
Total: Administrative Support 4,404,917 5,128,200 5,076,200 1.2.03. PROGRAM DEVELOPMENT AND PLANNING		5,043,437	5,328,200	5,276,200
1.2.03. PROGRAM DEVELOPMENT AND PLANNING 1,134,842 1,143,900 1,048,900 Operating Accounts: Employee Benefits 500 1,400 1,400 Transportation and Communications 15,106 27,200 27,200 Supplies 791 3,400 3,400 Professional Services 21,475 19,800 33,800 Purchased Services 1,348 6,400 10,400 Property, Furnishings and Equipment 842 1,000 1,000 02. Operating Accounts 40,062 59,200 77,200 10. Grants and Subsidies 1,800 21,000 21,000 1,176,704 1,224,100 1,147,100 02. Revenue - Provincial (750) (80,000) (80,000) Total: Program Development and Planning 1,175,954 1,144,100 1,067,100 TOTAL: GENERAL ADMINISTRATION 6,566,637 7,337,500 7,208,500	02. Revenue - Provincial	(638,520)	(200,000)	(200,000)
01. Salaries 1,134,842 1,143,900 1,048,900 Operating Accounts: Employee Benefits 500 1,400 1,400 Transportation and Communications 15,106 27,200 27,200 Supplies 791 3,400 3,400 3,400 3,400 3,800 Professional Services 1,348 6,400 10,400 Property, Furnishings and Equipment 842 1,000 1,000 02. Operating Accounts 40,062 59,200 77,200 10. Grants and Subsidies 1,800 21,000 21,000 02. Revenue - Provincial (750) (80,000) (80,000) Total: Program Development and Planning 1,175,954 1,144,100 1,067,100 TOTAL: GENERAL ADMINISTRATION 6,566,637 7,337,500 7,208,500	Total: Administrative Support	4,404,917	5,128,200	5,076,200
01. Salaries 1,134,842 1,143,900 1,048,900 Operating Accounts: Employee Benefits 500 1,400 1,400 Transportation and Communications 15,106 27,200 27,200 Supplies 791 3,400 3,400 Professional Services 21,475 19,800 33,800 Purchased Services 1,348 6,400 10,400 Property, Furnishings and Equipment 842 1,000 1,000 02. Operating Accounts 40,062 59,200 77,200 10. Grants and Subsidies 1,800 21,000 21,000 1,176,704 1,224,100 1,147,100 02. Revenue - Provincial (750) (80,000) (80,000) Total: Program Development and Planning 1,175,954 1,144,100 1,067,100 TOTAL: GENERAL ADMINISTRATION 6,566,637 7,337,500 7,208,500	4 2 02 DROCDAM DEVELOPMENT AND DI ANNING			
Operating Accounts: Employee Benefits 500 1,400 1,400 Transportation and Communications 15,106 27,200 27,200 Supplies 791 3,400 3,400 Professional Services 21,475 19,800 33,800 Purchased Services 1,348 6,400 10,400 Property, Furnishings and Equipment 842 1,000 1,000 02. Operating Accounts 40,062 59,200 77,200 10. Grants and Subsidies 1,800 21,000 21,000 1,176,704 1,224,100 1,147,100 02. Revenue - Provincial (750) (80,000) (80,000) Total: Program Development and Planning 1,175,954 1,144,100 1,067,100 TOTAL: GENERAL ADMINISTRATION 6,566,637 7,337,500 7,208,500		4 424 042	1 112 000	1 040 000
Employee Benefits 500 1,400 1,400 Transportation and Communications 15,106 27,200 27,200 Supplies 791 3,400 3,400 Professional Services 21,475 19,800 33,800 Purchased Services 1,348 6,400 10,400 Property, Furnishings and Equipment 842 1,000 1,000 02. Operating Accounts 40,062 59,200 77,200 10. Grants and Subsidies 1,800 21,000 21,000 1,176,704 1,224,100 1,147,100 02. Revenue - Provincial (750) (80,000) (80,000) Total: Program Development and Planning 1,175,954 1,144,100 1,067,100 TOTAL: GENERAL ADMINISTRATION 6,566,637 7,337,500 7,208,500		1,134,842	1,143,900	1,048,900
Transportation and Communications 15,106 27,200 27,200 Supplies 791 3,400 3,400 Professional Services 21,475 19,800 33,800 Purchased Services 1,348 6,400 10,400 Property, Furnishings and Equipment 842 1,000 1,000 02. Operating Accounts 40,062 59,200 77,200 10. Grants and Subsidies 1,800 21,000 21,000 02. Revenue - Provincial (750) (80,000) (80,000) Total: Program Development and Planning 1,175,954 1,144,100 1,067,100 TOTAL: GENERAL ADMINISTRATION 6,566,637 7,337,500 7,208,500	· -	500	4 400	4 400
Supplies 791 3,400 3,400 Professional Services 21,475 19,800 33,800 Purchased Services 1,348 6,400 10,400 Property, Furnishings and Equipment 842 1,000 1,000 02. Operating Accounts 40,062 59,200 77,200 10. Grants and Subsidies 1,800 21,000 21,000 1,176,704 1,224,100 1,147,100 02. Revenue - Provincial (750) (80,000) (80,000) Total: Program Development and Planning 1,175,954 1,144,100 1,067,100 TOTAL: GENERAL ADMINISTRATION 6,566,637 7,337,500 7,208,500				
Professional Services 21,475 19,800 33,800 Purchased Services 1,348 6,400 10,400 Property, Furnishings and Equipment 842 1,000 1,000 02. Operating Accounts 40,062 59,200 77,200 10. Grants and Subsidies 1,800 21,000 21,000 1,176,704 1,224,100 1,147,100 02. Revenue - Provincial (750) (80,000) (80,000) Total: Program Development and Planning 1,175,954 1,144,100 1,067,100 TOTAL: GENERAL ADMINISTRATION 6,566,637 7,337,500 7,208,500	·	•		
Purchased Services 1,348 6,400 10,400 Property, Furnishings and Equipment 842 1,000 1,000 02. Operating Accounts 40,062 59,200 77,200 10. Grants and Subsidies 1,800 21,000 21,000 1,176,704 1,224,100 1,147,100 02. Revenue - Provincial (750) (80,000) (80,000) Total: Program Development and Planning 1,175,954 1,144,100 1,067,100 TOTAL: GENERAL ADMINISTRATION 6,566,637 7,337,500 7,208,500				
Property, Furnishings and Equipment 842 1,000 1,000 02. Operating Accounts 40,062 59,200 77,200 10. Grants and Subsidies 1,800 21,000 21,000 1,176,704 1,224,100 1,147,100 02. Revenue - Provincial (750) (80,000) (80,000) Total: Program Development and Planning 1,175,954 1,144,100 1,067,100 TOTAL: GENERAL ADMINISTRATION 6,566,637 7,337,500 7,208,500		•		
02. Operating Accounts 40,062 59,200 77,200 10. Grants and Subsidies 1,800 21,000 21,000 1,176,704 1,224,100 1,147,100 02. Revenue - Provincial (750) (80,000) (80,000) Total: Program Development and Planning 1,175,954 1,144,100 1,067,100 TOTAL: GENERAL ADMINISTRATION 6,566,637 7,337,500 7,208,500				
10. Grants and Subsidies 1,800 21,000 21,000 1,176,704 1,224,100 1,147,100 02. Revenue - Provincial (750) (80,000) (80,000) Total: Program Development and Planning 1,175,954 1,144,100 1,067,100 TOTAL: GENERAL ADMINISTRATION 6,566,637 7,337,500 7,208,500	· · · · · · · · · · · · · · · · · · ·			
1,176,704 1,224,100 1,147,100 02. Revenue - Provincial (750) (80,000) (80,000) Total: Program Development and Planning 1,175,954 1,144,100 1,067,100 TOTAL: GENERAL ADMINISTRATION 6,566,637 7,337,500 7,208,500	·	•		
02. Revenue - Provincial (750) (80,000) (80,000) Total: Program Development and Planning 1,175,954 1,144,100 1,067,100 TOTAL: GENERAL ADMINISTRATION 6,566,637 7,337,500 7,208,500	TO. Grants and Subsidies			
Total: Program Development and Planning 1,175,954 1,144,100 1,067,100 TOTAL: GENERAL ADMINISTRATION 6,566,637 7,337,500 7,208,500	02 Devenue Provincial			
TOTAL: GENERAL ADMINISTRATION 6,566,637 7,337,500 7,208,500				
	rotal: Program Development and Planning	1,175,954	1, 144, 100	1,007,100
TOTAL: EXECUTIVE AND SUPPORT SERVICES 6,802,522 7,597,000 7,468,000	TOTAL: GENERAL ADMINISTRATION	6,566,637	7,337,500	7,208,500
	TOTAL: EXECUTIVE AND SUPPORT SERVICES	6,802,522	7,597,000	7,468,000

		Estima	ates
	Actual	Amended	Original
	\$	\$	\$
REGIONAL SERVICE DELIVERY			
REGIONAL OPERATIONS			
CURRENT			
2.1.01. CLIENT SERVICES 01. Salaries Operating Accounts:	17,767,640	18,077,300	18,077,300
Employee Benefits	842	5,000	5,000
Transportation and Communications	664,732	780,000	832,000
Supplies	40,328	80,000	80,000
Purchased Services	236,710	367,800	367,800
Property, Furnishings and Equipment 02. Operating Accounts	<u>47,709</u> 990,321	30,000 1,262,800	30,000 1,314,800
Total: Client Services	18,757,961	19,340,100	19,392,100
TOTAL: REGIONAL OPERATIONS	18,757,961	19,340,100	19,392,100
TOTAL: REGIONAL SERVICE DELIVERY	18,757,961	19,340,100	19,392,100
INCOME AND SOCIAL DEVELOPMENT			
INCOME AND SOCIAL DEVELOPMENT			
CURRENT			
3.1.01. INCOME ASSISTANCE 01. Salaries Operating Accounts:	581,931	582,000	480,700
Transportation and Communications	334,848	332,200	332,200
Supplies	35	900	900
Purchased Services	1,828	3,000	3,000
Property, Furnishings and Equipment 02. Operating Accounts	336,711	1,500 337,600	1,500 337,600
09. Allowances and Assistance	220,791,635	223,059,500	223,059,500
oo. 7 monanooo ana 7 toolotanoo	221,710,277	223,979,100	223,877,800
01. Revenue - Federal		(45,000)	(45,000)
02. Revenue - Provincial	(4,450,568)	(5,500,000)	(5,500,000)
Total: Income Assistance	217,259,709	218,434,100	218,332,800
3.1.02. NATIONAL CHILD BENEFIT REINVESTMENT			
09. Allowances and Assistance	363,117	380,000	380,000
Total: National Child Benefit Reinvestment	363,117	380,000	380,000

		Estima	ates
	Actual	Amended	Original
	\$	\$	\$
INCOME AND SOCIAL DEVELOPMENT			
INCOME AND SOCIAL DEVELOPMENT			
CURRENT			
3.1.03. MOTHER/BABY NUTRITION SUPPLEMENT			
01. Salaries	55,600	55,600	55,600
Operating Accounts:			
Transportation and Communications	765	800	800
Supplies	-	200	200
Purchased Services	<u>-</u>	2,400	2,400
02. Operating Accounts	765	3,400	3,400
09. Allowances and Assistance	144,390	219,500	219,500
Total: Mother/Baby Nutrition Supplement	200,755	278,500	278,500
TOTAL: INCOME AND SOCIAL DEVELOPMENT	217,823,581	219,092,600	218,991,300
EMPLOYMENT DEVELOPMENT			
CURRENT			
3.2.01. EMPLOYMENT AND TRAINING PROGRAMS			
01. Salaries	1,619,198	1,623,100	1,437,400
Operating Accounts:	, ,	, ,	
Employee Benefits	400	1,000	1,000
Transportation and Communications	22,823	23,600	23,600
Supplies	402	4,100	4,100
Purchased Services	20,119	40,000	40,000
Property, Furnishings and Equipment	2,678	300	300
02. Operating Accounts	46,422	69,000	69,000
Total: Employment and Training Programs	1,665,620	1,692,100	1,506,400
3.2.02. EMPLOYMENT DEVELOPMENT PROGRAMS			
09. Allowances and Assistance	1,003,591	1,561,800	1,561,800
10. Grants and Subsidies	6,560,321	7,174,200	7,174,200
To. Grante and Gussialos	7,563,912	8,736,000	8,736,000
	-,,		
01. Revenue - Federal	(995,939)	(1,390,000)	(1,390,000)

		Estim	nates
	Actual	Amended	Original
	\$	\$	\$
INCOME AND SOCIAL DEVELOPMENT			
EMPLOYMENT DEVELOPMENT			
CURRENT			
3.2.03. LABOUR MARKET DEVELOPMENT AGREEMENT			
01. Salaries	7,549,908	7,550,000	7,550,000
Operating Accounts:			
Transportation and Communications	54,582	50,000	50,000
Professional Services	18,925	481,700	481,700
Purchased Services	1,307,600	854,900	854,900
Property, Furnishings and Equipment	<u>-</u>	1,000	1,000
02. Operating Accounts	1,381,107	1,387,600	1,387,600
09. Allowances and Assistance	73,007,314	73,177,300	65,998,900
10. Grants and Subsidies	26,288,155	26,562,300	25,451,700
	108,226,484	108,677,200	100,388,200
01. Revenue - Federal	(100,867,151)	(100,388,200)	(100,388,200)
02. Revenue - Provincial	(10,456)		
Total: Labor Market Development Agreement	7,348,877	8,289,000	
3.2.04. CANADA-NEWFOUNDLAND AND LABRADOR JOB FUND AGREEMENT			
01. Salaries	599,339	600,000	600,000
Operating Accounts:			
Transportation and Communications	-	2,000	2,000
Supplies	-	3,000	3,000
Professional Services	-	11,300	11,300
Purchased Services	24,475	63,500	63,500
Property, Furnishings and Equipment		1,000	1,000
02. Operating Accounts	24,475	80,800	80,800
09. Allowances and Assistance	445,765	470,900	470,900
10. Grants and Subsidies	5,596,770	6,699,900	5,105,300
	6,666,349	7,851,600	6,257,000
01. Revenue - Federal	(7,750,136)	(5,892,900)	(5,892,900)
02. Revenue - Provincial	(3,432)		
Total: Canada-Newfoundland and Labrador			
Job Fund Agreement	(1,087,219)	1,958,700	364,100
•		, ,	

	_	Estima	ates
	Actual	Amended	Original
	\$	\$	\$
INCOME AND SOCIAL DEVELOPMENT			
EMPLOYMENT DEVELOPMENT			
CURRENT			
3.2.05. LABOUR MARKET ADJUSTMENT PROGRAMS			
01. Salaries	-	46,100	46,100
Operating Accounts:			
Transportation and Communications	-	800	800
Purchased Services		8,600	8,600
02. Operating Accounts	-	9,400	9,400
10. Grants and Subsidies	4,584	1,020,600	1,020,600
	4,584	1,076,100	1,076,100
01. Revenue - Federal	(899,977)	(853,800)	(853,800)
Total: Labor Market Adjustment Programs	(895,393)	222,300	222,300
3.2.06. EMPLOYMENT ASSISTANCE PROGRAMS FOR PERSONS WITH DISABILITIES			
09. Allowances and Assistance	7,998,239	8,163,800	8,163,800
10. Grants and Subsidies	1,281,291	1,296,300	1,296,300
	9,279,530	9,460,100	9,460,100
01. Revenue - Federal	(3,257,168)	(2,703,100)	(2,703,100)
02. Revenue - Provincial	(10,056)	<u> </u>	
Total: Employment Assistance Programs for			
Persons with Disabilities	6,012,306	6,757,000	6,757,000
3.2.07. YOUTH AND STUDENT SERVICES			
09. Allowances and Assistance	325,874	380,000	380,000
10. Grants and Subsidies	5,865,114	6,298,300	6,298,300
Total: Youth and Student Services	6,190,988	6,678,300	6,678,300
TOTAL: EMPLOYMENT DEVELOPMENT	25,803,152	32,943,400	22,874,100
TOTAL: INCOME AND SOCIAL DEVELOPMENT	243,626,733	252,036,000	241,865,400

		Estima	ites
	Actual	Amended	Original
	\$	\$	\$
WORKFORCE DEVELOPMENT, LABOUR AND IMMIGRATION			
WORKFORCE DEVELOPMENT, LABOUR AND IMMIGRATION			
CURRENT			
4.1.01. WORKFORCE DEVELOPMENT AND			
PRODUCTIVITY SECRETARIAT			
01. Salaries	819,822	895,300	895,300
Operating Accounts:			
Employee Benefits	3,309	2,400	2,400
Transportation and Communications	14,196	22,500	26,500
Supplies	2,757	2,700	2,700
Professional Services	131,943	335,400	95,400
Purchased Services	4,588	9,000	19,000
Property, Furnishings and Equipment	<u>-</u>	1,400	1,400
02. Operating Accounts	156,793	373,400	147,400
10. Grants and Subsidies	602,553	635,000	875,000
	1,579,168	1,903,700	1,917,700
01. Revenue - Federal	(149,617)	(635,000)	(635,000)
Total: Workforce Development and			
Productivity Secretariat	1,429,551	1,268,700	1,282,700
4.1.02. OFFICE OF IMMIGRATION AND MULTICULTURALISM			
01. Salaries	1,001,987	1,050,300	1,117,800
Operating Accounts:			
Employee Benefits	199	3,000	3,000
Transportation and Communications	47,584	80,000	80,000
Supplies	5,276	16,000	16,000
Professional Services	11,947	38,000	38,000
Purchased Services	49,643	85,700	85,700
Property, Furnishings and Equipment	1,041	5,000	5,000
02. Operating Accounts	115,690	227,700	227,700
10. Grants and Subsidies	555,832	944,500	944,500
	1,673,509	2,222,500	2,290,000
02. Revenue - Provincial	(47,032)	(90,000)	(90,000)
Total: Office of Immigration and Multiculturalism	1,626,477	2,132,500	2,200,000
.		, , , , <u>, , , , , , , , , , , , , , , </u>	, ,

	_	Estima	ites
	Actual	Amended	Original
	\$	\$	\$
WORKFORCE DEVELOPMENT, LABOUR AND IMMIGRATION			
WORKFORCE DEVELOPMENT, LABOUR AND IMMIGRATION			
CURRENT			
4.1.03 LABOUR RELATIONS AND LABOUR STANDARDS			
01. Salaries	1,066,104	1,066,200	1,037,200
Operating Accounts:			
Employee Benefits	255	500	500
Transportation and Communications	54,545	76,000	76,000
Supplies	1,747	7,900	7,900
Purchased Services	101,014	85,000	85,000
Property, Furnishings and Equipment	309	1,000	1,000
02. Operating Accounts	157,870	170,400	170,400
	1,223,974	1,236,600	1,207,600
02. Revenue - Provincial	(169,400)	(175,000)	(175,000)
Total: Labour Relations and Labour Standards	1,054,574	1,061,600	1,032,600
4.1.04. STANDING FISH PRICE SETTING PANEL			
01. Salaries	99,925	100,000	99,900
Operating Accounts:			
Transportation and Communications	11,410	17,800	17,800
Professional Services	58,559	80,000	80,000
Purchased Services	7,280	11,600	11,600
Property, Furnishings and Equipment		100	100
02. Operating Accounts	77,249	109,500	109,500
Total: Standing Fish Price Setting Panel	177,174	209,500	209,400

	<u>-</u>	Estima	ites	
	Actual	Amended	Original	
	\$	\$	\$	
WORKFORCE DEVELOPMENT, LABOUR AND IMMIGRATION				
WORKFORCE DEVELOPMENT, LABOUR AND IMMIGRATION				
CURRENT				
4.1.05. LABOUR RELATIONS BOARD				
01. Salaries	613,020	615,000	615,100	
Operating Accounts:				
Employee Benefits	5,296	1,700	1,700	
Transportation and Communications	15,177	25,000	25,000	
Supplies	5,788	5,900	5,900	
Professional Services	91,903	101,000	69,000	
Purchased Services	31,382	33,700	33,700	
Property, Furnishings and Equipment		700	700	
02. Operating Accounts	149,546	168,000	136,000	
Total: Labour Relations Board	762,566	783,000	751,100	
TOTAL: WORKFORCE DEVELOPMENT, LABOUR AND				
IMMIGRATION	5,050,342	5,455,300	5,475,800	
FOTAL: WORKFORCE DEVELOPMENT, LABOUR AND				
IMMIGRATION	5,050,342	5,455,300	5,475,800	
POST-SECONDARY EDUCATION				
POST-SECONDARY EDUCATION				
CURRENT				
5.1.01. APPRENTICESHIP AND TRADES CERTIFICATION				
01. Salaries	2,644,217	2,653,600	2,491,300	
Operating Accounts:				
Employee Benefits	-	600	600	
Transportation and Communications	130,063	123,700	123,700	
Supplies	22,067	24,800	24,800	
Professional Services	105,471	102,400	102,400	
Purchased Services	40,044	85,000	85,000	
Property, Furnishings and Equipment	413	1,500	1,500	
02. Operating Accounts	298,058	338,000	338,000	
10. Grants and Subsidies	1,948,657	2,045,300	2,045,300	
OO Davidagia	4,890,932	5,036,900	4,874,600	
02. Revenue - Provincial	(288,425)	(199,300)	(199,300)	
Total: Apprenticeship and Trades Certification	4,602,507	4,837,600	4,675,300	

		Estim	ates
	Actual	Amended	Original
	\$	\$	\$
POST-SECONDARY EDUCATION			
POST-SECONDARY EDUCATION			
CURRENT			
5.1.02. LITERACY AND INSTITUTIONAL SERVICES 01. Salaries Operating Accounts:	982,394	982,500	950,600
Employee Benefits	-	200	200
Transportation and Communications	13,744	24,400	24,400
Supplies	856	5,000	5,000
Purchased Services	132	8,000	8,000
02. Operating Accounts	14,732	37,600	37,600
10. Grants and Subsidies	2,256,062	4,338,200	4,338,200
	3,253,188	5,358,300	5,326,400
02. Revenue - Provincial	(175,471)	(138,300)	(138,300)
Total: Literacy and Institutional Services	3,077,717	5,220,000	5,188,100
5.1.03. ATLANTIC VETERINARY COLLEGE			
10. Grants and Subsidies	1,200,415	1,238,800	1,238,800
Total: Atlantic Veterinary College	1,200,415	1,238,800	1,238,800
Total. Additio Votermary Conlege		1,200,000	1,200,000
TOTAL: POST-SECONDARY EDUCATION	8,880,639	11,296,400	11,102,200
MEMORIAL UNIVERSITY			
CURRENT			
5.2.01. OPERATIONS			
10. Grants and Subsidies	315,617,200	315,617,200	316,092,200
01. Revenue - Federal	(525,000)	(1,000,000)	(1,000,000)
Total: Operations	315,092,200	314,617,200	315,092,200
CAPITAL			
5.2.02. PHYSICAL PLANT AND EQUIPMENT			
08. Loans, Advances and Investments	21,700,000	21,700,000	-
10. Grants and Subsidies	5,700,375	5,906,900	15,601,500
01. Revenue - Federal	(3,300,375)	(13,201,500)	(13,201,500)
Total: Physical Plant and Equipment	24,100,000	14,405,400	2,400,000
TOTAL: MEMORIAL UNIVERSITY	339,192,200	329,022,600	317,492,200

		Estima	ates
	Actual	Amended	Original
	\$	\$	\$
POST-SECONDARY EDUCATION			
COLLEGE OF THE NORTH ATLANTIC			
CURRENT			
5.3.01. OPERATIONS			
10. Grants and Subsidies	89,091,300	89,091,300	89,091,300
01. Revenue - Federal	(23,412,400)	(23,412,400)	(23,412,400)
Total: Operations	65,678,900	65,678,900	65,678,900
·			,,
CAPITAL			
5.3.02. PHYSICAL PLANT AND EQUIPMENT			
Operating Accounts:			
Property, Furnishings and Equipment	750,000	750,000	750,000
02. Operating Accounts	750,000	750,000	750,000
10. Grants and Subsidies	11,556,780	15,840,000	28,340,000
	12,306,780	16,590,000	29,090,000
01. Revenue - Federal	(2,461,881)	(3,643,400)	(3,643,400)
Total: Physical Plant and Equipment	9,844,899	12,946,600	25,446,600
TOTAL: COLLEGE OF THE NORTH ATLANTIC	75,523,799	78,625,500	91,125,500
STUDENT FINANCIAL SERVICES			
CURRENT			
5.4.01. ADMINISTRATION			
01. Salaries	1,352,550	1,395,500	1,395,500
Operating Accounts:			
Transportation and Communications	44,472	48,700	48,700
Supplies	4,461	4,500	4,500
Purchased Services	97,488	105,100	105,100
Property, Furnishings and Equipment	4,964	3,600	3,600
02. Operating Accounts	151,385	161,900	161,900
	1,503,935	1,557,400	1,557,400
01. Revenue - Federal	(989,965)	(1,030,000)	(1,030,000)
Total: Administration	513,970	527,400	527,400

		Estim	ates
	Actual	Amended	Original
	\$	\$	\$
POST-SECONDARY EDUCATION			
STUDENT FINANCIAL SERVICES			
5.4.02. NEWFOUNDLAND AND LABRADOR STUDENT LOANS PROGRAM			
10. Grants and Subsidies	1,838,938	2,183,000	5,683,000
02. Revenue - Provincial	(720,609)	(1,140,000)	(1,140,000)
Total: Newfoundland and Labrador Student Loans	1,118,329	1,043,000	4,543,000
Program	1,110,329	1,043,000	4,545,000
TOTAL: STUDENT FINANCIAL SERVICES	1,632,299	1,570,400	5,070,400
INDUSTRIAL TRAINING			
CURRENT			
5.5.01. TRAINING PROGRAMS Operating Accounts:			
Purchased Services	6,738,891	6,786,000	10,000,000
02. Operating Accounts	6,738,891	6,786,000	10,000,000
01. Revenue - Federal	(6,738,890)	(10,000,000)	(10,000,000)
Total: Training Programs	1	(3,214,000)	
TOTAL: INDUSTRIAL TRAINING	1	(3,214,000)	<u>-</u>
TOTAL: POST-SECONDARY EDUCATION	425,228,938	417,300,900	424,790,300
TOTAL: DEPARTMENT	699,466,496	701,729,300	698,991,600

DEPARTMENT OF ADVANCED EDUCATION, SKILLS AND LABOUR (CONTINUED)

Summary of Gross Expenditure and Unexpended Balances

	\$
Original estimates (net)	698,991,600
Add (subtract) transfers of estimates	2,737,700
Addback revenue estimates net of transfers	171,717,900
Original estimates of expenditure	873,447,200
Supplementary supply	_
Total Appropriation	873,447,200
Total net expenditure	699,466,496
Add revenue less transfers and statutory payments	<u>157,863,218</u>
Total gross expenditure (budgetary, non-statutory)	857,329,714
Unexpended balance of appropriation	16,117,486

Summary of Cash Payments and Receipts

	Payments	Receipts	Net
	\$	\$	\$
Current Account	817,622,559	152,100,962	665,521,597
Capital Account	39,707,155	5,762,256	33,944,899
Totals	857,329,714	157,863,218	699,466,496

GENEVIEVE DOOLING
Deputy Minister
Advanced Education, Skills and Labour

DEPARTMENT OF FISHERIES AND LAND RESOURCES Statement of Expenditure and Related Revenue FOR THE YEAR ENDED 31 MARCH 2018

	-	Estimates	
	Actual	Amended	Original
	\$	\$	\$
EXECUTIVE AND SUPPORT SERVICES			
MINISTER'S OFFICE			
CURRENT			
1.1.01. MINISTER'S OFFICE			
01. Salaries	252,189	253,100	218,100
Operating Accounts:			
Employee Benefits	2,559	400	400
Transportation and Communications	57,233	63,500	60,000
Supplies	239	900	900
Purchased Services	739	400	400
02. Operating Accounts	60,770	65,200	61,700
Total: Minister's Office	312,959	318,300	279,800
TOTAL: MINISTER'S OFFICE	312,959	318,300	279,800
GENERAL ADMINISTRATION			
CURRENT			
1.2.01. EXECUTIVE SUPPORT			
01. Salaries	1,251,183	1,252,100	1,182,100
Operating Accounts:	, ,		
Employee Benefits	2,866	2,000	2,000
Transportation and Communications	120,391	122,100	120,100
Supplies	6,036	9,000	9,000
Purchased Services	10,450	14,000	12,000
Property, Furnishings and Equipment	563	1,000	1,000
02. Operating Accounts	140,306	148,100	144,100
Total: Executive Support	1,391,489	1,400,200	1,326,200

DEPARTMENT OF FISHERIES AND LAND RESOURCES (CONTINUED)

	-	Estimates	
	Actual	Amended	Original
	\$	\$	\$
EXECUTIVE AND SUPPORT SERVICES			
GENERAL ADMINISTRATION			
CAPITAL			
1.2.02. ADMINISTRATIVE SUPPORT Operating Accounts:			
Property, Furnishings and Equipment	28,181	491,100	491,100
02. Operating Accounts	28,181	491,100	491,100
02. Revenue - Provincial Total: Administrative Support	28,181	(28,000) 463,100	(28,000) 463,100
rotal. Administrative Support	20,101	403,100	403,100
TOTAL: GENERAL ADMINISTRATION	1,419,670	1,863,300	1,789,300
TOTAL: EXECUTIVE AND SUPPORT SERVICES	1,732,629	2,181,600	2,069,100
FISHERIES AND AQUACULTURE			
REGIONAL SERVICES			
CURRENT			
2.1.01. ADMINISTRATION AND SUPPORT SERVICES 01. Salaries Operating Accounts:	2,023,217	2,026,000	1,716,000
Employee Benefits	-	100	100
Transportation and Communications	112,269	170,000	170,000
Supplies	63,360	112,000	112,000
Professional Services	-	800	800
Purchased Services	223,588	266,200	266,200
Property, Furnishings and Equipment	54	4,500	4,500
02. Operating Accounts	<u>399,271</u> 2,422,488	553,600 2,579,600	553,600 2,269,600
02. Revenue - Provincial	(128,734)	(10,000)	(10,000)
Total: Administration and Support Services	2,293,754	2,569,600	2,259,600
TOTAL: REGIONAL SERVICES	2,293,754	2,569,600	2,259,600

	-	Estima	ites
	Actual	Amended	Original
	\$	\$	\$
FISHERIES AND AQUACULTURE			
FISHERIES PROGRAMS			
CURRENT			
2.2.01. SEAFOOD MARKETING AND SUPPORT SERVICES			
01. Salaries	363,614	365,800	360,80
Operating Accounts:	,	,	,
Employee Benefits	1,053	1,000	1,00
Transportation and Communications	57,767	57,700	57,70
Supplies	22,869	25,000	25,00
Professional Services	116,520	99,000	99,00
Purchased Services	224,404	289,000	289,00
Property, Furnishings and Equipment	479	1,000	1,00
02. Operating Accounts	423,092	472,700	472,70
Total: Seafood Marketing and Support Services	786,706	838,500	833,50
O O OO LIGENSING AND QUALITY ACCUPANCE			
2.2.02. LICENSING AND QUALITY ASSURANCE	242.050	244.000	200.00
01. Salaries	343,959	344,200	329,20
Operating Accounts:		400	40
Employee Benefits		100	10
Transportation and Communications	5,676	14,600	14,60
Supplies	508	1,700	1,70
Professional Services	6,994	17,900	17,90
Purchased Services	4,190	2,200	2,20
Property, Furnishings and Equipment		500	50
02. Operating Accounts	17,368	37,000	37,00
Total: Licensing and Quality Assurance	361,327	381,200	366,20
2.2.03. FISHERIES INNOVATION AND DEVELOPMENT			
01. Salaries	79,916	80,400	154,40
Operating Accounts:			
Employee Benefits	1,043	-	
Transportation and Communications	4,473	5,800	5,80
Supplies	58	1,700	1,70
Purchased Services	3,198	4,200	4,20
Property, Furnishings and Equipment	<u>-</u>	400	40
02. Operating Accounts	8,772	12,100	12,10
10. Grants and Subsidies	2,026,502	2,200,000	2,200,00
Total: Fisheries Innovation and Development	2,115,190	2,292,500	2,366,50

	<u>-</u>	Estima	ates
	Actual	Amended	Original
	\$	\$	\$
FISHERIES AND AQUACULTURE			
FISHERIES PROGRAMS			
CURRENT			
2.2.04. FISHERIES INNOVATION FUND			
Operating Accounts:			
10. Grants and Subsidies	1,500,000	7,500,000	10,000,000
	1,500,000	7,500,000	10,000,000
01. Revenue - Federal	<u>-</u>	(7,000,000)	(7,000,000)
Total: Fisheries Innovation Fund	1,500,000	500,000	3,000,000
CAPITAL			
2.2.05. SEAL PRODUCT INVENTORY FINANCING			
02. Revenue - Provincial	(55,434)	(150,000)	(150,000)
Total: Seal Product Inventory Financing	(55,434)	(150,000)	(150,000)
TOTAL: FISHERIES PROGRAMS	4,707,789	3,862,200	6,416,200
AQUACULTURE DEVELOPMENT			
CURRENT			
2.3.01. AQUACULTURE DEVELOPMENT AND MANAGEMENT			
01. Salaries	934,180	936,300	851,300
Operating Accounts:			
Employee Benefits	1,769	2,000	2,000
Transportation and Communications	56,476	54,500	75,000
Supplies	24,766	26,200	34,200
Professional Services	-	-	8,000
Purchased Services	211,829	216,800	222,800
Property, Furnishings and Equipment	33,407	40,000	50,000
02. Operating Accounts	328,247	339,500	392,000
	1,262,427	1,275,800	1,243,300
02. Revenue - Provincial	(650)	<u>-</u>	-
Total: Aquaculture Development and Management	1,261,777	1,275,800	1,243,300
CAPITAL			
2.3.02. AQUACULTURE CAPITAL EQUITY INVESTMENT			
08. Loans, Advances and Investments	1,364,060	2,838,200	2,838,200
02. Revenue - Provincial	(1,752,484)	<u> </u>	<u>-</u>
Total: Aquaculture Capital Equity Investment	(388,424)	2,838,200	2,838,200
TOTAL: AQUACULTURE DEVELOPMENT	873,353	4,114,000	4,081,500

	Actual	Estima	ites
		Amended	Original
	\$	\$	\$
FISHERIES AND AQUACULTURE			
AQUACULTURE LICENSING			
CURRENT			
2.4.01. AQUACULTURE LICENSING			
01. Salaries	186,527	186,600	156,300
Operating Accounts:			
Employee Benefits	-	200	200
Transportation and Communications	883	1,400	1,400
Supplies	232	1,000	1,000
Purchased Services	375	2,000	2,000
Property, Furnishings and Equipment	552	700	700
02. Operating Accounts	2,042	5,300	5,300
Total: Aquaculture Licensing	188,569	191,900	161,600
TOTAL: AQUACULTURE LICENSING	188,569	191,900	161,600
AQUATIC ANIMAL HEALTH			
CURRENT			
2.5.01. AQUATIC ANIMAL HEALTH 01. Salaries	836,555	840,200	910,200
Operating Accounts:			
Employee Benefits	10,591	6,500	6,500
Transportation and Communications	125,080	123,000	116,000
Supplies	127,236	130,500	125,500
Professional Services	97,141	102,500	98,500
Purchased Services	377,992	376,400	338,400
Property, Furnishings and Equipment	79,094	83,000	81,000
02. Operating Accounts	817,134	821,900	765,900
10. Grants and Subsidies	71,900	71,900	71,900
Total: Aquatic Animal Health	1,725,589	1,734,000	1,748,000
TOTAL: AQUATIC ANIMAL HEALTH	1,725,589	1,734,000	1,748,000
TOTAL: FISHERIES AND AQUACULTURE	9,789,054	12,471,700	14,666,900

	Actual	Estima	ntes
		Amended	Original
	\$	\$	\$
FORESTRY AND WILDLIFE			
FOREST MANAGEMENT			
CURRENT			
3.1.01. ADMINISTRATION AND PROGRAM PLANNING			
01. Salaries	4,613,167	4,619,300	4,034,600
Operating Accounts:	4,010,107	4,010,000	4,004,000
Employee Benefits	2,026	4,000	4,000
Transportation and Communications	213,281	217,000	217,000
Supplies	72,035		119,700
Professional Services	•	119,700	
	64,020	31,400	31,400
Purchased Services	100,835	215,000	215,000
Property, Furnishings and Equipment	16,780	42,000	42,000
02. Operating Accounts	468,977	629,100	629,100
10. Grants and Subsidies	708,899	795,000	795,000
OA December Fordered	5,791,043	6,043,400	5,458,700
01. Revenue - Federal	(4,300)		
Total: Administration and Program Planning	5,786,743	6,043,400	5,458,700
3.1.02. OPERATIONS AND IMPLEMENTATION			
01. Salaries	9,226,170	9,234,200	8,739,900
Operating Accounts:	, ,	, ,	, ,
Employee Benefits	21	1,500	1,500
Transportation and Communications	475,663	436,700	436,700
Supplies	581,755	660,000	660,000
Professional Services	-	2,600	2,600
Purchased Services	415,553	534,700	534,700
Property, Furnishings and Equipment	4,773	22,400	22,400
02. Operating Accounts	1,477,765	1,657,900	1,657,900
Total: Operations and Implementation	10,703,935	10,892,100	10,397,800
rotal. Operations and implementation	10,703,933	10,092,100	10,397,600
3.1.03. SILVICULTURE DEVELOPMENT			
01. Salaries	2,632,199	2,643,600	3,053,600
Operating Accounts:			
Transportation and Communications	100,506	156,000	156,000
Supplies	315,882	313,000	313,000
Professional Services	150	-	-
Purchased Services	2,520,123	2,650,000	2,050,000
Property, Furnishings and Equipment	177,174	70,000	70,000
02. Operating Accounts	3,113,835	3,189,000	2,589,000
	5,746,034	5,832,600	5,642,600
02. Revenue - Provincial	(3,262)	(1,000)	(1,000)
	5,742,772	5,831,600	5,641,600
Total: Silviculture Development	3,142,112	0,001,000	0,0,000

	Actual	Estima	ites
		Amended	Original
	\$	\$	\$
FORESTRY AND WILDLIFE			
FOREST PROTECTION			
CURRENT			
3.2.01. INSECT CONTROL			
01. Salaries	351,205	357,800	402,800
Operating Accounts:	001,200	007,000	402,000
Employee Benefits	_	1,000	1,000
Transportation and Communications	353,945	327,200	327,200
Supplies	118,517	136,100	136,100
Professional Services	110,017	45,000	45,000
Purchased Services	95,424	115,000	115,000
Property, Furnishings and Equipment	3,349	40,000	40,000
02. Operating Accounts	571,235	664,300	664,300
10. Grants and Subsidies	6,000	6,000	6,000
Total: Insect Control	928,440	1,028,100	1,073,100
Total. Insect Control	020,440	1,020,100	1,070,100
3.2.02 FIRE SUPPRESSION AND COMMUNICATIONS			
01. Salaries	2,106,542	2,118,000	2,438,000
Operating Accounts:			
Employee Benefits	750	-	-
Transportation and Communications	633,033	751,200	751,200
Supplies	178,063	244,000	244,000
Purchased Services	135,639	160,800	160,800
Property, Furnishings and Equipment	88,883	42,000	42,000
02. Operating Accounts	1,036,368	1,198,000	1,198,000
10. Grants and Subsidies	24,504	30,400	30,400
	3,167,414	3,346,400	3,666,400
02. Revenue - Provincial	(359,309)	<u>-</u> _	
Total: Fire Suppression and Communications	2,808,105	3,346,400	3,666,400
TOTAL: FOREST PROTECTION	3,736,545	4,374,500	4,739,500
WILDLIFE			
CURRENT			
3.3.01. ADMINISTRATION, LICENSING AND OPERATIONS			
01. Salaries	595,550	599,300	489,300
Operating Accounts:		,	,
Transportation and Communications	115,455	154,100	154,100
Supplies	23,128	34,500	34,500
Professional Services	40		
Purchased Services	743,893	724,500	709,000
02. Operating Accounts	882,516	913,100	897,600
Total: Administration, Licensing and Operations	1,478,066	1,512,400	1,386,900
rotal. Administration, Licensing and Operations	1,470,000	1,012,400	1,500,800

	Actual	Estimates	
		Amended	Original
	\$	\$	\$
FORESTRY AND WILDLIFE			
WILDLIFE			
CURRENT			
3.3.02. ENDANGERED SPECIES AND BIODIVERSITY			
01. Salaries	264,536	265,000	249,000
Operating Accounts:			
Transportation and Communications	29,967	56,600	56,600
Supplies	12,655	7,000	7,000
Purchased Services	5,944	17,500	17,500
02. Operating Accounts	48,566	81,100	81,100
Total: Endangered Species and Biodiversity	313,102	346,100	330,100
3.3.03. STEWARDSHIP AND EDUCATION			
01. Salaries	796,670	799,200	764,200
Operating Accounts:			
Transportation and Communications	16,441	37,000	37,000
Supplies	97,648	135,700	155,700
Purchased Services	43,541	43,000	43,000
Property, Furnishings and Equipment	1,239	-	-
02. Operating Accounts	158,869	215,700	235,700
Total: Stewardship and Education	955,539	1,014,900	999,900
3.3.04. HABITAT, GAME AND FUR MANAGEMENT			
01. Salaries	859,546	859,600	800,600
Operating Accounts:		,	,
Transportation and Communications	582,456	574,500	259,500
Supplies	12,800	54,300	54,300
Purchased Services	79,057	75,200	75,200
Property, Furnishings and Equipment	48		
02. Operating Accounts	674,361	704,000	389,000
Total: Habitat, Game and Fur Management	1,533,907	1,563,600	1,189,600
Town I works, Camb and I at management		.,555,555	.,.55,550

	Actual	Estima	ites
		Amended	Original
	\$	\$	\$
FORESTRY AND WILDLIFE			
WILDLIFE			
CURRENT			
3.3.05. RESEARCH			
01. Salaries	866,479	868,400	663,400
Operating Accounts:			
Transportation and Communications	205,538	187,400	432,400
Supplies	87,409	75,500	75,500
Purchased Services	46,558	102,000	102,000
02. Operating Accounts	339,505	364,900	609,900
10. Grants and Subsidies	<u> </u>	41,100	41,100
Total: Research	1,205,984	1,274,400	1,314,400
3.3.06. COOPERATIVE WILDLIFE PROJECTS			
01. Salaries	38,955	45,200	70,200
Operating Accounts:			
Transportation and Communications	125,347	140,000	140,000
Supplies	10,832	65,500	65,500
Purchased Services	144,137	161,000	161,000
02. Operating Accounts	280,316	366,500	366,500
	319,271	411,700	436,700
01. Revenue - Federal	(149,698)	(272,000)	(272,000)
Total: Cooperative Wildlife Projects	169,573	139,700	164,700
TOTAL: WILDLIFE	5,656,171	5,851,100	5,385,600
TOTAL: FORESTRY AND WILDLIFE	31,626,166	32,992,700	31,623,200

	-	Estima	ites
	Actual	Amended	Original
	\$	\$	\$
AGRIFOODS AND LANDS			
LAND RESOURCE STEWARDSHIP			
CURRENT			
4.1.01. LAND RESOURCE STEWARDSHIP - ADMINISTRATION			
01. Salaries	2,359,789	2,363,500	2,493,500
Operating Accounts:			
Employee Benefits	940	500	500
Transportation and Communications	123,127	144,000	204,000
Supplies	58,751	94,200	144,200
Professional Services	2,229	6,000	6,000
Purchased Services	104,914	140,100	140,100
Property, Furnishings and Equipment	21,984	51,300	51,300
02. Operating Accounts	311,945	436,100	546,100
	2,671,734	2,799,600	3,039,600
02. Revenue - Provincial	(19,045)	(124,900)	(124,900)
Total: Land Resource Stewardship - Administration	2,652,689	2,674,700	2,914,700
4.1.02. LIMESTONE SALES			
Operating Accounts:			
Supplies	351,106	411,800	411,800
02. Operating Accounts	351,106	411,800	411,800
02. Revenue - Provincial	(52,000)	(140,000)	(140,000)
Total: Limestone Sales	299,106	271,800	271,800
CAPITAL			
4.1.03. LAND DEVELOPMENT			
Operating Accounts:			
Professional Services	28,779	104,000	104,000
Purchased Services	7,031	99,000	99,000
Property, Furnishings and Equipment	523,723	1,100,000	1,100,000
02. Operating Accounts	559,533	1,303,000	1,303,000
Total: Land Development	559,533	1,303,000	1,303,000
TOTAL: LAND RESOURCE STEWARDSHIP	3,511,328	4,249,500	4,489,500

	-	Estima	tes
	Actual	Amended	Original
	\$	\$	\$
AGRIFOODS AND LANDS			
PRODUCTION AND MARKET DEVELOPMENT			
CURRENT			
4.2.01. PRODUCTION AND MARKET DEVELOPMENT - ADMINISTRATION			
01. Salaries	1,375,734	1,380,500	1,280,500
Operating Accounts:			
Employee Benefits	237	2,600	2,600
Transportation and Communications	124,024	141,200	111,200
Supplies	109,280	109,000	109,000
Professional Services	1,100	26,000	26,000
Purchased Services	348,167	295,000	295,000
Property, Furnishings and Equipment	7,817	31,900	31,900
02. Operating Accounts	590,625	605,700	575,700
10. Grants and Subsidies	535,375	563,500	563,500
	2,501,734	2,549,700	2,419,700
02. Revenue - Provincial	(38,365)	(10,000)	(10,000)
Total: Production and Market Development -			
Administration	2,463,369	2,539,700	2,409,700
4.2.02. MARKETING BOARD			
01. Salaries	150,142	150,300	78,000
Operating Accounts:			
Employee Benefits	-	100	100
Transportation and Communications	10,650	16,800	16,800
Supplies	937	2,300	2,300
Professional Services	8,595	20,000	40,000
Purchased Services	920	-	-
Property, Furnishings and Equipment	55	-	-
02. Operating Accounts	21,157	39,200	59,200
Total: Marketing Board	171,299	189,500	137,200
TOTAL: PRODUCTION AND MARKET DEVELOPMENT	2,634,668	2,729,200	2,546,900

	<u>-</u>	Estima	tes
	Actual	Amended	Original
	\$	\$	\$
GRIFOODS AND LANDS			
AGRICULTURAL BUSINESS DEVELOPMENT			
CURRENT			
4.3.01. AGRICULTURAL BUSINESS DEVELOPMENT -			
ADMINISTRATION			
01. Salaries	1,612,695	1,614,500	1,624,500
Operating Accounts:			
Employee Benefits	1,400	1,000	1,000
Transportation and Communications	66,345	84,100	94,100
Supplies	37,182	64,900	64,900
Professional Services	44	4,000	4,000
Purchased Services	40,987	70,000	70,000
Property, Furnishings and Equipment	7,883	7,900	7,900
02. Operating Accounts	153,841	231,900	241,900
09. Allowances and Assistance	17,363	20,000	20,000
10. Grants and Subsidies	190,000	200,000	200,000
Total: Agricultural Business Development -			
Administration	1,973,899	2,066,400	2,086,400
4.3.02. AGRIINSURANCE AND LIVESTOCK INSURANCE			
01. Salaries	207,559	273,000	273,000
Operating Accounts:			
Employee Benefits	122	900	900
Transportation and Communications	7,278	23,000	23,000
Supplies	11,904	12,000	12,000
Professional Services	-	2,500	2,500
Purchased Services	5,047	7,400	7,400
Property, Furnishings and Equipment	<u>-</u>	1,000	1,000
02. Operating Accounts	24,351	46,800	46,800
10. Grants and Subsidies	28,407	129,300	129,300
	260,317	449,100	449,100
01. Revenue - Federal	(206,586)	(210,000)	(210,000)
Total: Agriinsurance and Livestock Insurance	53,731	239,100	239,100
4.3.03. AGRICULTURE INITIATIVES			
10. Grants and Subsidies	3,140,206	3,250,000	3,250,000
Total: Agricultural Initiatives	3,140,206	3,250,000	3,250,000

	<u>-</u>	Estima	ites
	Actual	Amended	Original
	\$	\$	\$
AGRIFOODS AND LANDS			
AGRICULTURAL BUSINESS DEVELOPMENT			
CURRENT			
4.3.04 GROWING FORWARD 2 FRAMEWORK			
01. Salaries	772,752	772,800	821,000
Operating Accounts:			
Employee Benefits	802	1,000	5,500
Transportation and Communications	27,906	29,800	51,000
Supplies	10,327	13,600	26,500
Professional Services	181	200	10,000
Purchased Services	40,029	42,000	42,000
Property, Furnishings and Equipment	25	4,000	4,000
02. Operating Accounts	79,270	90,600	139,000
10. Grants and Subsidies	9,799,291	9,800,700	7,704,100
04 B	10,651,313	10,664,100	8,664,100
01. Revenue - Federal	(1,899,979)	(4,719,500)	(4,719,500)
02. Revenue - Provincial		(10,000)	(10,000)
Total: Growing Forward 2 Framework	8,751,334	5,934,600	3,934,600
TOTAL: AGRICULTURAL BUSINESS DEVELOPMENT	13,919,170	11,490,100	9,510,100
ANIMAL HEALTH			
CURRENT			
4.4.01 ADMINISTRATION AND SUPPORT SERVICES			
01. Salaries	1,868,509	1,868,600	2,038,200
Operating Accounts:	-,,	,,,,,,,,,,,,,,,,,,,,,,,,,,,,,,,,,,,,,,,	_,,,,,,,,,,,,,,,,,,,,,,,,,,,,,,,,,,,,,,
Employee Benefits	3,249	4,500	4,500
Transportation and Communications	79,913	85,000	85,000
Supplies	960,464	935,400	785,400
Professional Services	-	25,000	25,000
Purchased Services	270,081	312,500	312,500
Property, Furnishings and Equipment	7,650	5,000	5,000
02. Operating Accounts	1,321,357	1,367,400	1,217,400
10. Grants and Subsidies	125,000	133,500	133,500
To. Oranis and oubsidies	3,314,866	3,369,500	3,389,100
02. Revenue - Provincial	(1,182,247)	(830,000)	(830,000)
Total: Administration and Support Services	2,132,619	2,539,500	2,559,100
Totali Administration and Support Services	2,102,019	2,000,000	2,000,100

	Actual	Estima		ites
		Amended	Original	
	\$	\$	\$	
AGRIFOODS AND LANDS				
AGRIFOODS RESEARCH AND DEVELOPMENT				
CURRENT				
4.5.01. RESEARCH AND DEVELOPMENT				
01. Salaries	537,028	543,800	578,800	
Operating Accounts:				
Employee Benefits	630	-	-	
Transportation and Communications	44,390	63,000	63,000	
Supplies	274,050	210,000	210,000	
Professional Services	7,104	37,000	37,000	
Purchased Services	31,115	32,000	32,000	
Property, Furnishings and Equipment	3,902	44,000	44,000	
02. Operating Accounts	361,191	386,000	386,000	
Total: Research and Development	898,219	929,800	964,800	
TOTAL: AGRIFOODS RESEARCH AND DEVELOPMENT	898,219	929,800	964,800	
LANDS				
CURRENT				
4.6.01. CROWN LAND				
01. Salaries	3,178,715	3,181,700	3,521,700	
Operating Accounts:				
Employee Benefits	-	2,000	2,000	
Transportation and Communications	78,341	83,400	78,400	
Supplies	18,659	37,700	37,700	
Professional Services	450	25,000	25,000	
Purchased Services	293,909	286,100	286,100	
Property, Furnishings and Equipment	1,744	6,000	6,000	
02. Operating Accounts	393,103	440,200	435,200	
00 B	3,571,818	3,621,900	3,956,900	
02. Revenue - Provincial	(108,932)	(55,000)	(55,000)	
Total: Crown Land	3,462,886	3,566,900	3,901,900	

	<u>-</u>	Estima	ites
	Actual	Amended	Original
	\$	\$	\$
AGRIFOODS AND LANDS			
LANDS			
CURRENT			
4.6.02. LAND MANAGEMENT AND DEVELOPMENT			
01. Salaries	806,892	807,000	951,000
Operating Accounts:			
Employee Benefits	614	3,000	3,000
Transportation and Communications	45,695	36,400	36,400
Supplies	7,157	23,500	23,500
Professional Services	1,055	74,000	124,000
Purchased Services	108,665	177,500	352,000
Property, Furnishings and Equipment	3,583	200	200
02. Operating Accounts	166,769	314,600	539,100
	973,661	1,121,600	1,490,100
02. Revenue - Provincial	(3,792,482)	(8,593,000)	(8,593,000)
Total: Land Management and Development	(2,818,821)	(7,471,400)	(7,102,900)
TOTAL: LANDS	644,065	(3,904,500)	(3,201,000)
TOTAL: AGRIFOODS AND LANDS	23,740,069	18,033,600	16,869,400
ENFORCEMENT AND RESOURCES SERVICES			
POLICY AND PLANNING SERVICES			
CURRENT			
5.1.01. POLICY, PLANNING AND ADMINISTRATION			
01. Salaries	1,082,478	1,087,800	1,024,800
Operating Accounts:			
Employee Benefits	209,826	233,500	188,500
Transportation and Communications	45,381	63,900	63,900
Supplies	14,547	18,400	18,400
Professional Services	8,883	40,000	40,000
Purchased Services	682,660	615,100	555,100
Property, Furnishings and Equipment	<u>-</u>	4,400	4,400
02. Operating Accounts	961,297	975,300	870,300
10. Grants and Subsidies		3,400	3,400
a	2,043,775	2,066,500	1,898,500
01. Revenue - Federal	(317,474)	-	-
02. Revenue - Provincial	(40,671)	(2,000)	(2,000)
Total: Policy, Planning and Administration	1,685,630	2,064,500	1,896,500

	-	Estima	tes
	Actual	Amended	Original
	\$	\$	\$
ENFORCEMENT AND RESOURCES SERVICES			
POLICY AND PLANNING SERVICES			
CURRENT			
5.1.02. SUSTAINABLE FISHERIES RESOURCES AND OCEANS POLICY			
01. Salaries	391,601	391,900	379,900
Operating Accounts:			
Employee Benefits	-	500	500
Transportation and Communications	27,649	25,000	25,000
Supplies	581	5,000	5,000
Purchased Services	2,087	2,500	4,500
Property, Furnishings and Equipment	979	2,500	2,500
02. Operating Accounts	31,296	35,500	37,500
10. Grants and Subsidies	99,726	100,000	100,000
Total: Sustainable Fisheries Resources			
and Oceans Policy	522,623	527,400	517,400
5.1.03. COORDINATION AND SUPPORT SERVICES			
01. Salaries	234,886	262,000	262,000
10. Grants and Subsidies	681,691	1,000,000	500,000
Total: Coordination and Support Services	916,577	1,262,000	762,000
TOTAL: POLICY AND PLANNING SERVICES	3,124,830	3,853,900	3,175,900

	-	Estima	tes
	Actual	Amended	Original
	\$	\$	\$
ENFORCEMENT AND RESOURCES SERVICES			
ENFORCEMENT			
CURRENT			
5.2.01. COMPLIANCE AND ENFORCEMENT			
01. Salaries	760,699	763,400	922,400
Operating Accounts:		4 500	4.500
Employee Benefits Transportation and Communications	- 65 400	1,500 98,000	1,500
Transportation and Communications Supplies	65,123 63,334	98,000 68,300	98,000 68,300
Professional Services	63,334	19,900	19,900
Purchased Services	38,121	63,000	63,000
Property, Furnishings and Equipment	1,818	30,400	30,400
02. Operating Accounts	168,396	281,100	281,100
Total: Compliance and Enforcement	929,095	1,044,500	1,203,500
5.2.02. FISH AND WILDLIFE ENFORCEMENT			
01. Salaries	3,811,012	3,818,600	4,198,600
Operating Accounts:	, ,	, ,	, ,
Employee Benefits	307	10,500	10,500
Transportation and Communications	447,313	442,700	442,700
Supplies	440,678	473,600	585,600
Professional Services	5,365	-	-
Purchased Services	1,349,445	1,431,400	1,431,400
Property, Furnishings and Equipment	2,946	5,000	193,000
02. Operating Accounts	2,246,054	2,363,200	2,663,200
Total: Fish and Wildlife Enforcement	6,057,066	6,181,800	6,861,800
TOTAL: ENFORCEMENT	6,986,161	7,226,300	8,065,300
TOTAL: ENFORCEMENT AND RESOURCE SERVICES	10,110,991	11,080,200	11,241,200
TOTAL: DEPARTMENT	76,998,909	76,759,800	76,469,800

Summary of Gross Expenditure and Unexpended Balances

	\$
Original estimates (net)	76,469,800
Add (subtract) transfers of estimates	290,000
Addback revenue estimates net of transfers	22,155,400
Original estimates of expenditure	98,915,200
Supplementary supply	_
Total Appropriation	98,915,200
Total net expenditure	76,998,909
Add revenue less transfers and statutory payments	10,111,652
Total gross expenditure (budgetary, non-statutory)	87,110,561
Unexpended balance of appropriation	11,804,639

Summary of Cash Payments and Receipts

	Payments	Receipts	Net
	\$	\$	\$
Current Account	85,158,787	8,303,734	76,855,053
Capital Account	1,951,774	1,807,918	143,856
Totals	87,110,561	10,111,652	76,998,909

LORI ANN COMPANION

Deputy Minister
Fisheries and Land Resources

DEPARTMENT OF NATURAL RESOURCES Statement of Expenditure and Related Revenue FOR THE YEAR ENDED 31 MARCH 2018

	<u>-</u>	Estima	tes
	Actual	Amended	Original
	\$	\$	\$
EXECUTIVE AND SUPPORT SERVICES			
MINISTER'S OFFICE			
CURRENT			
1.1.01. MINISTER'S OFFICE 01. Salaries Operating Accounts:	185,500	194,400	194,400
Employee Benefits	823	1,800	1,800
Transportation and Communications	36,960	45,900	45,900
Supplies	3,485	5,500	5,500
Purchased Services	10,110	9,400	9,400
Property, Furnishings and Equipment	251	1,500	1,500
02. Operating Accounts	51,629	64,100	64,100
Total: Minister's Office	237,129	258,500	258,500
TOTAL: MINISTER'S OFFICE	237,129	258,500	258,500
GENERAL ADMINISTRATION			
CURRENT			
1.2.01. EXECUTIVE SUPPORT 01. Salaries	1,582,167	1,587,900	1,427,900
Operating Accounts:			
Employee Benefits	19,015	11,000	11,000
Transportation and Communications	110,364	123,000	83,000
Supplies	5,815	7,000	7,000
Purchased Services	6,575	18,000	18,000
Property, Furnishings and Equipment	1,163	700	700
02. Operating Accounts	142,932	159,700	119,700
Total: Executive Support	1,725,099	1,747,600	1,547,600

	_	Estima	tes
	Actual	Amended	Original
	\$	\$	\$
EXECUTIVE AND SUPPORT SERVICES			
GENERAL ADMINISTRATION			
CURRENT			
1.2.02. ADMINISTRATIVE SUPPORT 01. Salaries Operating Accounts:	842,196	875,600	985,600
Employee Benefits	-	1,000	1,000
Transportation and Communications	7,690	13,000	13,000
Supplies	7,255	12,900	12,900
Purchased Services	18,396	28,200	38,200
Property, Furnishings and Equipment	1,054	1,700	1,700
02. Operating Accounts	34,395	56,800	66,800
	876,591	932,400	1,052,400
02. Revenue - Provincial	(118)	(5,000)	(5,000)
Total: Administrative Support	876,473	927,400	1,047,400
CAPITAL			
1.2.03. ADMINISTRATIVE SUPPORT Operating Accounts:			
Purchased Services	18,400	-	-
Property, Furnishings and Equipment	11,200	52,500	100
02. Operating Accounts	29,600	52,500	100
Total: Administrative Support	29,600	52,500	100
TOTAL: GENERAL ADMINISTRATION	2,631,172	2,727,500	2,595,100
TOTAL: EXECUTIVE AND SUPPORT SERVICES	2,868,301	2,986,000	2,853,600

	_	Estima	ites
	Actual	Amended	Original
	\$	\$	\$
MINERAL RESOURCE MANAGEMENT			
MINERAL RESOURCE MANAGEMENT			
CURRENT			
2.1.01. GEOLOGICAL SURVEY			
01. Salaries	3,727,507	3,741,000	3,741,000
Operating Accounts:			
Employee Benefits	16,367	15,000	15,000
Transportation and Communications	521,535	555,700	557,700
Supplies	186,623	116,100	116,100
Professional Services	65,392	33,500	33,500
Purchased Services	299,184	403,200	403,200
Property, Furnishings and Equipment	3,859	33,700	33,700
02. Operating Accounts	1,092,960	1,157,200	1,159,200
10. Grants and Subsidies	7,500	7,500	7,500
Total: Geological Survey	4,827,967	4,905,700	4,907,700
2.1.02. MINERAL LANDS			
01. Salaries	1,229,067	1,290,700	1,290,700
Operating Accounts:			
Employee Benefits	2,223	3,900	3,900
Transportation and Communications	80,969	142,000	120,000
Supplies	11,907	42,000	42,000
Professional Services	11,400	2,300	1,300
Purchased Services	89,932	65,000	65,000
Property, Furnishings and Equipment	-	1,000	1,000
02. Operating Accounts	196,431	256,200	233,200
Total: Mineral Lands	1,425,498	1,546,900	1,523,900
			·

	<u>-</u>	Estima	tes
	Actual	Amended	Original
	\$	\$	\$
MINERAL RESOURCE MANAGEMENT			
MINERAL RESOURCE MANAGEMENT			
CURRENT			
2.1.03. MINERAL DEVELOPMENT			
01. Salaries	1,221,880	1,256,100	1,256,100
Operating Accounts:			
Employee Benefits	3,958	4,400	4,400
Transportation and Communications	47,568	49,800	69,800
Supplies	15,675	16,000	16,000
Professional Services	184,917	251,000	251,000
Purchased Services	649,627	665,800	665,800
Property, Furnishings and Equipment	1,674	1,000	1,000
02. Operating Accounts	903,419	988,000	1,008,000
10. Grants and Subsidies	1,684,900	1,700,000	1,700,000
Total: Mineral Development	3,810,199	3,944,100	3,964,100
TOTAL: MINERAL RESOURCE MANAGEMENT	10,063,664	10,396,700	10,395,700
TOTAL: MINERAL RESOURCE MANAGEMENT	10,063,664	10,396,700	10,395,700
ENERGY RESOURCES AND INDUSTRIAL BENEFITS MANAGEMENT			
ENERGY RESOURCES AND INDUSTRIAL BENEFITS MANAGEMENT			
CURRENT			
3.1.01. ENERGY POLICY			
01. Salaries	1,122,615	1,189,300	1,189,300
Operating Accounts:			
Employee Benefits	240	4,200	4,200
Transportation and Communications	16,746	36,600	56,600
Supplies	2,339	9,000	9,000
Professional Services	-	100,200	181,200
Purchased Services	31,306	36,900	36,900
Property, Furnishings and Equipment	449	5,500	5,500
02. Operating Accounts	51,080	192,400	293,400
10. Grants and Subsidies	2,462,038	2,900,000	2,900,000
Total: Energy Policy	3,635,733	4,281,700	4,382,700

	_	Estima	tes
	Actual	Amended	Original
	\$	\$	\$
ENERGY RESOURCES AND INDUSTRIAL BENEFITS MANAGEMENT			
ENERGY RESOURCES AND INDUSTRIAL BENEFITS MANAGEMENT			
CURRENT			
3.1.02. PETROLEUM DEVELOPMENT			
01. Salaries	1,135,987	1,216,800	1,216,800
Operating Accounts:			
Employee Benefits	5,812	8,600	8,600
Transportation and Communications	75,119	98,700	98,700
Supplies	5,792	9,500	9,500
Professional Services	68,476	76,300	76,300
Purchased Services	337,780	344,500	264,50
Property, Furnishings and Equipment	5,493	5,000	5,00
02. Operating Accounts	498,472	542,600	462,60
	1,634,459	1,759,400	1,679,40
02. Revenue - Provincial	(76,927)	(81,000)	(81,000
Total: Petroleum Development	1,557,532	1,678,400	1,598,400
3.1.03. CANADA/NEWFOUNDLAND AND LABRADOR			
OFFSHORE PETROLEUM BOARD			
10. Grants and Subsidies	8,835,000	8,835,000	8,835,000
02. Revenue - Provincial	(8,402,697)	(8,835,000)	(8,835,000
Total: Canada/Newfoundland and Labrador			
Offshore Petroleum Board	432,303	<u>-</u> _	
3.1.04. ROYALTIES AND BENEFITS			
01. Salaries	2,020,997	2,090,700	2,140,700
Operating Accounts:			
Employee Benefits	2,480	4,000	4,000
Transportation and Communications	27,802	44,500	54,500
Supplies	12,687	9,700	9,70
Professional Services	97,600	170,000	170,000
Purchased Services	189,966	191,600	191,60
Property, Furnishings and Equipment	948	3,100	3,10
02. Operating Accounts	331,483	422,900	432,900
	2,352,480	2,513,600	2,573,600
02. Revenue - Provincial	(53,643)	<u>-</u> _	
Total: Royalties and Benefits	2,298,837	2,513,600	2,573,600

		Estimates	
	Actual	Amended	Original
	\$	\$	\$
ENERGY RESOURCES AND INDUSTRIAL BENEFITS MANAGEMENT			
ENERGY RESOURCES AND INDUSTRIAL BENEFITS MANAGEMENT			
CAPITAL			
3.1.05. ENERGY INITIATIVES			
08. Loans, Advances and Investments	589,885,360	710,347,600	710,400,000
02. Revenue - Provincial	(228,131,020)	(225,000,000)	(225,000,000)
Total: Energy Initiatives	361,754,340	485,347,600	485,400,000
TOTAL - ENERGY RECOURCES AND INDUSTRIAL			
TOTAL: ENERGY RESOURCES AND INDUSTRIAL BENEFITS MANAGEMENT	369,678,745	493,821,300	493,954,700
TOTAL: ENERGY RESOURCES AND INDUSTRIAL			
TOTAL: ENERGY RESOURCES AND INDUSTRIAL BENEFITS MANAGEMENT	369,678,745	493,821,300	493,954,700
TOTAL: DEPARTMENT	382,610,710	507,204,000	507,204,000

DEPARTMENT OF NATURAL RESOURCES (CONTINUED)

Summary of Gross Expenditure and Unexpended Balances

	\$
Original estimates (net)	507,204,000
Add (subtract) transfers of estimates	-
Addback revenue estimates net of transfers	233,921,000
Original estimates of expenditure	741,125,000
Supplementary supply	<u>-</u> _
Total Appropriation	741,125,000
Total net expenditure	382,610,710
Add revenue less transfers and statutory payments	236,664,405
Total gross expenditure (budgetary, non-statutory)	619,275,115
Unexpended balance of appropriation	121,849,885

Summary of Cash Payments and Receipts

	Payments	Receipts	Net
	\$	\$	\$
Current Account	29,360,155	8,533,385	20,826,770
Capital Account	589,914,960	228,131,020	361,783,940
Totals	619,275,115	236,664,405	382,610,710

GORDON MCINTOSH

Deputy Minister

Natural Resources

DEPARTMENT OF TOURISM, CULTURE, INDUSTRY AND INNOVATION Statement of Expenditure and Related Revenue FOR THE YEAR ENDED 31 MARCH 2018

	-	Estima	tes
	Actual	Amended	Original
	\$	\$	\$
EXECUTIVE AND SUPPORT SERVICES			
MINISTER'S OFFICE			
CURRENT			
1.1.01. MINISTER'S OFFICE 01. Salaries Operating Accounts:	182,044	201,300	201,300
Employee Benefits	150	500	500
Transportation and Communications	67,243	66,900	64,900
Supplies	430	500	500
Purchased Services	274	600	600
Property, Furnishings and Equipment	596	1,000	1,000
02. Operating Accounts	68,693	69,500	67,500
Total: Minister's Office	250,737	270,800	268,800
TOTAL: MINISTER'S OFFICE	250,737	270,800	268,800
GENERAL ADMINISTRATION			
CURRENT			
1.2.01. EXECUTIVE SUPPORT 01. Salaries Operating Accounts:	1,038,531	1,038,700	857,100
Employee Benefits	933	4,000	4,000
Transportation and Communications	42,583	56,000	65,000
Supplies	1,629	3,300	3,300
Purchased Services	3,934	1,000	1,000
Property, Furnishings and Equipment		500	500
02. Operating Accounts	49,079	64,800	73,800
Total: Executive Support	1,087,610	1,103,500	930,900

	Actual	Estima	tes
		Amended	Original
	\$	\$	\$
EXECUTIVE AND SUPPORT SERVICES			
GENERAL ADMINISTRATION			
CURRENT			
1.2.02. CORPORATE SERVICES			
01. Salaries	1,166,066	1,169,200	1,070,200
Operating Accounts:			
Employee Benefits	21,699	31,800	31,800
Transportation and Communications	36,290	50,300	50,300
Supplies	21,278	14,500	14,500
Professional Services	-	5,000	5,000
Purchased Services	184,443	347,050	381,800
Property, Furnishings and Equipment		800	800
02. Operating Accounts	263,710	449,450	484,200
	1,429,776	1,618,650	1,554,400
02. Revenue - Provincial	(5,453)		
Total: Corporate Services	1,424,323	1,618,650	1,554,400
CAPITAL			
1.2.03. ADMINISTRATIVE SUPPORT Operating Accounts:			
Property, Furnishings and Equipment	34,750	34,750	_
02. Operating Accounts	34,750	34,750	_
Total: Administrative Support	34,750	34,750	-
TOTAL: GENERAL ADMINISTRATION	2,546,683	2,756,900	2,485,300
TOTAL: EXECUTIVE AND SUPPORT SERVICES	2,797,420	3,027,700	2,754,100

		Estima	ites
	Actual	Amended	Original
	\$	\$	\$
BUSINESS			
GROWTH AND INVESTMENT			
CURRENT			
2.1.01. ACCELERATED GROWTH			
01. Salaries	1,547,190	1,570,900	1,814,300
Operating Accounts:			
Employee Benefits	1,763	6,800	6,800
Transportation and Communications	46,164	170,100	170,100
Supplies	1,912	5,500	5,500
Professional Services	52,384	78,500	188,500
Purchased Services	103,801	111,200	111,200
Property, Furnishings and Equipment	-	4,600	4,600
02. Operating Accounts	206,024	376,700	486,700
10. Grants and Subsidies	202,000	229,000	229,000
	1,955,214	2,176,600	2,530,000
01. Revenue - Federal	(114,339)	(300,000)	(300,000)
Total: Accelerated Growth	1,840,875	1,876,600	2,230,000
CAPITAL			
2.1.02. INVESTMENT ATTRACTION FUND			
08. Loans, Advances and Investments	5,796,262	6,200,000	8,000,000
Total: Investment Attraction Fund	5,796,262	6,200,000	8,000,000
TOTAL: GROWTH AND INVESTMENT	7,637,137	8,076,600	10,230,000

	- Actual	Estima	ites
		Amended	Original
	\$	\$	\$
BUSINESS			
BUSINESS DEVELOPMENT			
CURRENT			
2.2.01. BUSINESS ANALYSIS			
01. Salaries	1,458,728	1,461,800	1,482,000
Operating Accounts:			
Employee Benefits	1,685	4,500	4,500
Transportation and Communications	31,068	30,900	30,900
Supplies	2,500	8,500	8,500
Professional Services	7,700	15,000	15,000
Purchased Services	86,521	95,900	102,900
Property, Furnishings and Equipment	<u>-</u>	4,500	4,500
02. Operating Accounts	129,474	159,300	166,300
10. Grants and Subsidies	3,636,000	4,066,000	4,066,000
Total: Business Analysis	5,224,202	5,687,100	5,714,300
TOTAL: BUSINESS DEVELOPMENT	5,224,202	5,687,100	5,714,300
RESEARCH AND DEVELOPMENT			
CURRENT			
2.3.01. RESEARCH AND DEVELOPMENT			
10. Grants and Subsidies	18,897,500	18,897,500	18,897,500
Total: Research and Development	18,897,500	18,897,500	18,897,500
TOTAL: RESEARCH AND DEVELOPMENT	18,897,500	18,897,500	18,897,500
TOTAL: BUSINESS	31,758,839	32,661,200	34,841,800

		Estima	ites
	Actual	Amended	Original
	\$	\$	\$
REGIONAL DEVELOPMENT AND DIVERSIFICATION			
SECTOR DIVERSIFICATION			
CURRENT			
3.1.01. SECTOR DIVERSIFICATION			
01. Salaries Operating Accounts:	1,977,208	1,977,700	1,615,200
Employee Benefits	1,081	10,000	10,000
Transportation and Communications	76,777	129,600	129,600
Supplies	1,653	6,700	6,700
Professional Services	2,750	2,800	2,800
Purchased Services	493,549	428,200	318,200
Property, Furnishings and Equipment	<u> </u>	1,600	1,600
02. Operating Accounts	575,810	578,900	468,900
10. Grants and Subsidies	145,070	155,000	155,000
	2,698,088	2,711,600	2,239,100
02. Revenue - Provincial	(600)		-
Total: Sector Diversification	2,697,488	2,711,600	2,239,100
TOTAL: SECTOR DIVERSIFICATION	2,697,488	2,711,600	2,239,100
REGIONAL ECONOMIC DEVELOPMENT			
CURRENT			
3.2.01. REGIONAL ECONOMIC AND BUSINESS DEVELOPMENT			
01. Salaries	4,582,903	4,583,800	4,375,500
Operating Accounts:			
Employee Benefits	1,842	3,500	10,300
Transportation and Communications	157,803	194,300	213,500
Supplies	9,824	16,200	24,200
Professional Services	359	4,200	4,200
Purchased Services	376,412	431,900	390,900
Property, Furnishings and Equipment	1,417	5,200	5,200
02. Operating Accounts	547,657	655,300	648,300
Total: Regional Economic and Business Development	5,130,560	5,239,100	5,023,800
TOTAL: REGIONAL ECONOMIC DEVELOPMENT	5,130,560	5,239,100	5,023,800

		Estima	ites
	Actual	Amended	Original
	\$	\$	\$
REGIONAL DEVELOPMENT AND DIVERSIFICATION			
ECONOMIC DEVELOPMENT			
CURRENT			
3.3.01. COMPREHENSIVE ECONOMIC DEVELOPMENT 10. Grants and Subsidies Total: Comprehensive Economic Development	10,341,939 10,341,939	10,360,600 10,360,600	10,360,600 10,360,600
TOTAL: ECONOMIC DEVELOPMENT	10,341,939	10,360,600	10,360,600
SECTOR RESEARCH			
CURRENT			
3.4.01. SECTOR RESEARCH 01. Salaries Operating Accounts:	466,887	467,500	229,600
Employee Benefits	320	3,100	3,100
Transportation and Communications	2,813	4,000	4,000
Supplies	9	200	200
Professional Services	79,455	173,500	173,500
Purchased Services	82,506	200	200
Property, Furnishings and Equipment	995		-
02. Operating Accounts	166,098	181,000	181,000
10. Grants and Subsidies Total: Sector Research	632,985	20,000	20,000
TULAI. SECLUI RESEATCH	032,305	668,500	430,600
TOTAL: SECTOR RESEARCH	632,985	668,500	430,600
TOTAL: REGIONAL DEVELOPMENT AND DIVERSIFICATION	18,802,972	18,979,800	18,054,100

		Estima	ites
	Actual	Amended	Original
	\$	\$	\$
TOURISM AND CULTURE			
TOURISM			
CURRENT			
4.1.01. TOURISM			
01. Salaries	2,176,238	2,200,300	2,042,400
Operating Accounts:			
Employee Benefits	21,697	28,200	28,200
Transportation and Communications	693,814	629,700	629,700
Supplies	16,099	24,800	24,800
Purchased Services	11,831,061	12,031,900	12,031,900
Property, Furnishings and Equipment	6,355	4,900	4,900
02. Operating Accounts	12,569,026	12,719,500	12,719,500
10. Grants and Subsidies	221,000	221,000	221,000
	14,966,264	15,140,800	14,982,900
02. Revenue - Provincial	(139,891)	(130,000)	(130,000)
Total: Tourism	14,826,373	15,010,800	14,852,900
4.1.02. MARBLE MOUNTAIN DEVELOPMENT CORPORATION			
10. Grants and Subsidies	706,400	706,400	306,400
Total: Marble Mountain Development Corporation	706,400	706,400	306,400
CAPITAL			
4.1.03. MARBLE MOUNTAIN DEVELOPMENT CORPORATION			
10. Grants and Subsidies	400,000	400,000	400,000
Total: Marble Mountain Development Corporation	400,000	400,000	400,000
TOTAL: TOURISM	15,932,773	16,117,200	15,559,300

	_	Estima	ites
	Actual	Amended	Original
	\$	\$	\$
TOURISM AND CULTURE			
CULTURE AND HERITAGE			
CURRENT			
4.2.01. ARTS			
01. Salaries	1,841,126	1,855,800	1,952,800
Operating Accounts:			
Employee Benefits	40	-	-
Transportation and Communications	60,786	76,800	76,800
Supplies	41,330	51,100	51,100
Professional Services	63,357	78,000	78,000
Purchased Services	136,923	151,000	151,000
Property, Furnishings and Equipment	11,550	14,300	14,300
02. Operating Accounts	313,986	371,200	371,200
10. Grants and Subsidies	3,439,296	3,450,000	3,450,000
	5,594,408	5,677,000	5,774,000
02. Revenue - Provincial	(150,835)	(100,000)	(100,000)
Total: Arts	5,443,573	5,577,000	5,674,000
4.2.02. ARTS AND CULTURE CENTRES			
01. Salaries	2,928,753	2,929,800	2,927,200
Operating Accounts:	,	, ,	, ,
Employee Benefits	1,357	4,000	4,000
Transportation and Communications	92,856	125,500	125,500
Supplies	31,509	31,900	31,900
Purchased Services	3,501,772	3,631,100	3,631,100
Property, Furnishings and Equipment	58,995	73,800	73,800
02. Operating Accounts	3,686,489	3,866,300	3,866,300
. •	6,615,242	6,796,100	6,793,500
01. Revenue - Federal		(50,000)	(50,000)
02. Revenue - Provincial	(4,703,521)	(5,128,000)	(5,128,000)
Total: Arts and Culture Centres	1,911,721	1,618,100	1,615,500

	<u>-</u>	Estima	ites
	Actual	Amended	Original
	\$	\$	\$
TOURISM AND CULTURE			
CULTURE AND HERITAGE			
CURRENT			
4.2.03. NEWFOUNDLAND AND LABRADOR ARTS COUNCIL 10. Grants and Subsidies	1,936,600	1,936,600	1,936,600
Total: Newfoundland and Labrador Arts Council	1,936,600	1,936,600	1,936,600
4.2.04. THE ROOMS CORPORATION OF NEWFOUNDLAND AND LABRADOR			
10. Grants and Subsidies	6,540,800	6,540,800	6,540,800
Total: The Rooms Corporation of Newfoundland And Labrador	6,540,800	6,540,800	6,540,800
4.2.05. NEWFOUNDLAND AND LABRADOR FILM DEVELOPMENT CORPORATION			
10. Grants and Subsidies	681,000	681,000	681,000
Total: Newfoundland and Labrador Film Development Corporation	681,000	681,000	681,000
4.2.06. HISTORIC SITES DEVELOPMENT Operating Accounts:			
Transportation and Communications	10,845	10,000	10,000
Supplies	64,513	65,000	65,000
Purchased Services	212,202	214,800	214,800
Property, Furnishings and Equipment	1,740		-
02. Operating Accounts	289,300	289,800	289,800
Total: Historic Sites Development	289,300	289,800	289,800

	Actual	Estima	ites
		Amended	Original
	\$	\$	\$
TOURISM AND CULTURE			
CULTURE AND HERITAGE			
CURRENT			
4.2.07. SPECIAL CELEBRATIONS AND EVENTS			
01. Salaries	56,384	56,400	56,400
Operating Accounts:			
Transportation and Communications	9,218	11,500	30,000
Supplies	276	500	1,500
Professional Services	5,000	5,000	7,500
Purchased Services	251	3,000	63,000
02. Operating Accounts	14,745	20,000	102,000
10. Grants and Subsidies	387,403	476,500	387,500
Total: Special Celebrations and Events	458,532	552,900	545,900
4.2.08. HERITAGE FOUNDATION OF NEWFOUNDLAND AND LABRADOR			
10. Grants and Subsidies	442,900	442,900	442,900
Total: Heritage Foundation of Newfoundland			
And Labrador	442,900	442,900	442,900
CAPITAL			
4.2.09. NEWFOUNDLAND AND LABRADOR FILM DEVELOPMENT CORPORATION			
08. Loans, Advances and Investments	5,400,000	5,400,000	4,000,000
Total: Newfoundland and Labrador Film			
Development Corporation	5,400,000	5,400,000	4,000,000
4.2.10. ARTS AND CULTURE CENTRES INFRASTRUCTURE			
Operating Accounts:			
Property, Furnishings and Equipment	1,559,599	1,600,000	1,600,000
02. Operating Accounts	1,559,599	1,600,000	1,600,000
	1,559,599	1,600,000	1,600,000
01. Revenue - Federal	(1,120,000)	(1,120,000)	(1,120,000)
Total: Arts and Culture Centres Infrastructure	439,599	480,000	480,000
TOTAL: CULTURE AND HERITAGE	23,544,025	23,519,100	22,206,500

		Estima	ates
	Actual	Amended	Original
	\$	\$	\$
TOURISM AND CULTURE			
PARKS			
CURRENT			
4.3.01. C.A. PIPPY PARK COMMISSION			
10. Grants and Subsidies	382,800	382,800	382,800
Total: C.A. Pippy Park Commission	382,800	382,800	382,800
4.3.02. PARK OPERATIONS 01. Salaries	3,293,455	3,294,000	3,166,000
Operating Accounts:	4		
Employee Benefits	4	105 000	105.000
Transportation and Communications	105,272 481,490	125,800 402,400	125,800 402,400
Supplies Professional Services	109,462	107,600	100,000
Purchased Services	1,129,818	1,489,500	1,497,100
Property, Furnishings and Equipment	12,581	6,300	6,300
02. Operating Accounts	1,838,627	2,131,600	2,131,600
10. Grants and Subsidies	156,000	156,000	156,000
	5,288,082	5,581,600	5,453,600
02. Revenue - Provincial	-	(500)	(500)
Total: Park Operations	5,288,082	5,581,100	5,453,100
TOTAL: PARKS	5,670,882	5,963,900	5,835,900
TOTAL: TOURISM AND CULTURE	45,147,680	45,600,200	43,601,700
TOTAL: DEPARTMENT	98,506,911	100,268,900	99,251,700

DEPARTMENT OF TOURISM, CULTURE, INDUSTRY AND INNOVATION (CONTINUED)

Summary of Gross Expenditure and Unexpended Balances

	\$
Original estimates (net)	99,251,700
Add (subtract) transfers of estimates	1,017,200
Addback revenue estimates net of transfers	6,828,500
Original estimates of expenditure	107,097,400
Supplementary supply	_
Total Appropriation	107,097,400
Total net expenditure	98,506,911
Add revenue less transfers and statutory payments	6,234,639
Total gross expenditure (budgetary, non-statutory)	104,741,550
Unexpended balance of appropriation	2,355,850

Summary of Cash Payments and Receipts

	Payments	Receipts	Net
	\$	\$	\$
Current Account	91,550,939	5,114,639	86,436,300
Capital Account	13,190,611	1,120,000	12,070,611
Totals	104,741,550	6,234,639	98,506,911

DEAN BRINTON TED LOMOND
Chief Executive Officer Deputy Minister
The Rooms Corporation Tourism, Culture, Industry and and Innovation

DEPARTMENT OF CHILDREN, SENIORS AND SOCIAL DEVELOPMENT Statement of Expenditure and Related Revenue FOR THE YEAR ENDED 31 MARCH 2018

	-	Estimates	
	Actual	Amended	Original
	\$	\$	\$
EXECUTIVE AND SUPPORT SERVICES			
MINISTER'S OFFICE			
CURRENT			
1.1.01. MINISTER'S OFFICE			
01. Salaries	190,149	192,200	192,200
Operating Accounts:			
Transportation and Communications	56,220	56,900	45,800
Supplies	72	500	500
Purchased Services	1,276	500	500
02. Operating Accounts	57,568	57,900	46,800
Total: Minister's Office	247,717	250,100	239,000
TOTAL: MINISTER'S OFFICE	247,717	250,100	239,000
GENERAL ADMINISTRATION			
CURRENT			
1.2.01. EXECUTIVE SUPPORT			
01. Salaries	2,086,179	2,086,200	1,670,400
Operating Accounts:	, ,	, ,	
Transportation and Communications	19,766	17,000	23,000
Supplies	847	500	500
Professional Services	572	-	-
Purchased Services	73	4,000	4,000
02. Operating Accounts	21,258	21,500	27,500
Total: Executive Support	2,107,437	2,107,700	1,697,900

DEPARTMENT OF CHILDREN, SENIORS AND SOCIAL DEVELOPMENT (CONTINUED)

	-	Estimate	
-	Actual	Amended	Original
	\$	\$	\$
EXECUTIVE AND SUPPORT SERVICES			
GENERAL ADMINISTRATION			
CURRENT			
1.2.02. CORPORATE SERVICES AND PERFORMANCE IMPROVEMENT			
01. Salaries	4,318,615	4,322,100	4,162,80
Operating Accounts:			
Employee Benefits	11,611	14,900	14,90
Transportation and Communications	245,765	251,500	264,50
Supplies	47,768	66,200	66,20
Professional Services	29,529	30,000	50,00
Purchased Services	134,198	117,400	117,40
Property, Furnishings and Equipment	10,200	11,500	11,50
02. Operating Accounts	479,071	491,500	524,50
-	4,797,686	4,813,600	4,687,30
02. Revenue - Provincial	(388,559)	(337,500)	(337,500
Total: Corporate Services and Performance Improvement	4,409,127	4,476,100	4,349,80
1.2.03. PROGRAMS AND POLICY			
01. Salaries	2,011,762	2,035,200	2,175,20
Operating Accounts:			
Employee Benefits	165	-	
Transportation and Communications	72,818	75,700	92,00
Supplies	14,719	8,700	10,70
Professional Services	345,486	345,600	389,60
Purchased Services	67,441	84,200	145,00
02. Operating Accounts	500,629	514,200	637,30
Total: Programs and Policy	2,512,391	2,549,400	2,812,50
CAPITAL			
1.2.04. ADMINISTRATIVE SUPPORT Operating Accounts:			
Property, Furnishings and Equipment	_	50,000	50,00
02. Operating Accounts		50,000	50,00
Total: Administrative Support	-	50,000	50,00
TOTAL: GENERAL ADMINISTRATION	9,028,955	9,183,200	8,910,20
	9,276,672	9,433,300	9,149,20

DEPARTMENT OF CHILDREN, SENIORS AND SOCIAL DEVELOPMENT (CONTINUED)

		Estima	ates
	Actual	Amended	Original
	\$	\$	\$
CHILD AND YOUTH SERVICES			
CHILD AND YOUTH SERVICES			
CURRENT			
2.1.01. CHILD AND YOUTH SERVICES			
01. Salaries	43,141,902	43,243,600	43,670,000
Operating Accounts:			
Employee Benefits	25,167	30,000	30,000
Transportation and Communications	2,338,827	2,487,300	2,040,800
Supplies	227,024	273,600	273,600
Professional Services	4,500	7,000	-
Purchased Services	4,210,637	4,059,200	4,059,200
Property, Furnishings and Equipment	86,495	104,900	111,900
02. Operating Accounts	6,892,650	6,962,000	6,515,500
09. Allowances and Assistance	64,265,241	69,383,600	58,336,000
10. Grants and Subsidies	37,292,181	37,593,100	36,371,200
04 B	151,591,974	157,182,300	144,892,700
01. Revenue - Federal	(20,000,938)	(15,544,800)	(15,544,800)
02. Revenue - Provincial	(55,347)		-
Total: Child and Youth Services	131,535,689	141,637,500	129,347,900
TOTAL: CHILD AND YOUTH SERVICES	131,535,689	141,637,500	129,347,900
TOTAL: CHILD AND YOUTH SERVICES	131,535,689	141,637,500	129,347,900
SENIORS AND SOCIAL DEVELOPMENT			
SENIORS AND SOCIAL DEVELOPMENT			
CURRENT			
3.1.01.HEALTHY LIVING, SPORT AND RECREATION			
10. Grants and Subsidies	7,670,811	7,708,300	7,803,800
01. Revenue - Federal	(280,692)	(380,000)	(380,000)
Total: Healthy Living, Sport and Recreation	7,390,119	7,328,300	7,423,800
3.1.02. COMMUNITY SPORTS FACILITIES			
10. Grants and Subsidies	959,290	963,000	963,000
Total: Community Sports Facilities	959,290	963,000	963,000

DEPARTMENT OF CHILDREN, SENIORS AND SOCIAL DEVELOPMENT (CONTINUED)

		Estima	ates
	Actual	Amended	Original
	\$	\$	\$
SENIORS AND SOCIAL DEVELOPMENT			
SENIORS AND SOCIAL DEVELOPMENT			
CURRENT			
3.1.03. SUPPORT TO COMMUNITY AGENCIES			
10. Grants and Subsidies	5,799,580	5,908,100	5,908,100
Total: Support to Community Agencies	5,799,580	5,908,100	5,908,100
3.1.04. NEWFOUNDLAND AND LABRADOR SPORTS CENTRE INC.			
10. Grants and Subsidies	411,600	411,600	411,600
Total: Newfoundland and Labrador Sports Centre Inc.	411,600	411,600	411,600
3.1.05. SENIORS AND AGING			
10. Grants and Subsidies	490,667	495,000	495,000
Total: Seniors and Aging	490,667	495,000	495,000
3.1.06. DISABILITY POLICY OFFICE			
10. Grants and Subsidies	890,807	894,500	894,500
02. Revenue - Provincial	(1,140)	 _	
Total: Disability Policy Office	889,667	894,500	894,500
TOTAL: SENIORS AND SOCIAL DEVELOPMENT	15,940,923	16,000,500	16,096,000
TOTAL: SENIORS AND SOCIAL DEVELOPMENT	15,940,923	16,000,500	16,096,000
TOTAL: DEPARTMENT	156,753,284	167,071,300	154,593,100

DEPARTMENT OF CHILDREN, SENIORS AND SOCIAL DEVELOPMENT (CONTINUED)

Summary of Gross Expenditure and Unexpended Balances

	\$
Original estimates (net)	154,593,100
Add (subtract) transfers of estimates	12,478,200
Addback revenue estimates net of transfers	16,262,300
Original estimates of expenditure	183,333,600
Supplementary supply	_
Total Appropriation	183,333,600
Total net expenditure	156,753,284
Add revenue less transfers and statutory payments	20,726,676
Total gross expenditure (budgetary, non-statutory)	177,479,960
Unexpended balance of appropriation	5,853,640

Summary of Cash Payments and Receipts

	Payments	Receipts	Net
	\$	\$	\$
Current Account	177,479,960	20,726,676	156,753,284
Totals	177,479,960	20,726,676	156,753,284

DONNA BALLARD, QC Deputy Minister Children, Seniors and Social Development

DEPARTMENT OF EDUCATION AND EARLY CHILDHOOD DEVELOPMENT Statement of Expenditure and Related Revenue FOR THE YEAR ENDED 31 MARCH 2018

	_ Actual	Estimates	
		Amended	Original
	\$	\$	\$
EXECUTIVE SERVICES			
MINISTER'S OFFICE			
CURRENT			
1.1.01. MINISTER'S OFFICE 01. Salaries	185,693	185,800	183,800
Operating Accounts:	100,000	100,000	100,000
Employee Benefits	200	-	-
Transportation and Communications	32,251	33,000	33,000
Supplies	612	900	900
Purchased Services	852	500	500
02. Operating Accounts	33,915	34,400	34,400
Total: Minister's Office	219,608	220,200	218,200
TOTAL: MINISTER'S OFFICE	219,608	220,200	218,200
EXECUTIVE SUPPORT			
CURRENT			
1.2.01. EXECUTIVE SUPPORT			
01. Salaries	1,846,163	1,846,300	818,000
Operating Accounts:			
Transportation and Communications	19,496	20,600	17,700
Supplies	1,113	1,600	1,600
Professional Services	654	-	-
Purchased Services	1,053	500	500
Property, Furnishings and Equipment	245		<u>-</u>
02. Operating Accounts	22,561	22,700	19,800
Total: Executive Support	1,868,724	1,869,000	837,800
TOTAL: EXECUTIVE SUPPORT	1,868,724	1,869,000	837,800
TOTAL: EXECUTIVE SERVICES	2,088,332	2,089,200	1,056,000

	Actual	Estima	ites
		Amended	Original
	\$	\$	\$
CORPORATE SERVICES			
GENERAL ADMINISTRATION			
CURRENT			
2.1.01. ADMINISTRATIVE SUPPORT			
01. Salaries	1,362,779	1,391,100	1,512,600
Operating Accounts:	, ,	, ,	, ,
Employee Benefits	12,849	37,500	40,000
Transportation and Communications	121,567	143,700	145,200
Supplies	16,732	24,200	24,200
Purchased Services	42,666	62,700	62,700
Property, Furnishings and Equipment	1,213	5,400	5,400
02. Operating Accounts	195,027	273,500	277,500
10. Grants and Subsidies	35,000	35,000	35,000
	1,592,806	1,699,600	1,825,100
02. Revenue - Provincial	(470,962)	(80,000)	(80,000
Total: Administrative Support	1,121,844	1,619,600	1,745,100
2.1.02. ASSISTANCE TO EDUCATIONAL AGENCIES AND ADVISORY COMMITTEES			
10. Grants and Subsidies	1,659,575	1,659,800	2,026,500
Total: Assistance to Educational Agencies			
and Advisory Committees	1,659,575	1,659,800	2,026,500
2.1.03. POLICY AND PLANNING			
01. Salaries	202,250	256,500	256,500
Operating Accounts:			
Transportation and Communications	3,919	2,000	2,000
Supplies	504	1,000	1,000
Professional Services	213,875	250,000	250,000
Purchased Services	3,401	600	600
Property, Furnishings and Equipment	329	500	500
02. Operating Accounts	222,028	254,100	254,100
Total: Policy and Planning	424,278	510,600	510,600
TOTAL: GENERAL ADMINISTRATION	3,205,697	3,790,000	4,282,200

	<u>-</u>	Estima	ates
	Actual	Amended	Original
	\$	\$	\$
CORPORATE SERVICES			
INFORMATION MANAGEMENT AND SPECIAL PROJECTS			
CURRENT			
2.2.01. INFORMATION MANAGEMENT AND SPECIAL PROJECTS			
01. Salaries	539,479	972,600	972,600
Operating Accounts:			
Employee Benefits	1,018	500	500
Transportation and Communications	5,666	9,000	9,000
Supplies	864	1,400	1,400
Purchased Services	2,772	1,600	1,600
Property, Furnishings and Equipment	504		
02. Operating Accounts	10,824	12,500	12,500
	550,303	985,100	985,100
01. Revenue - Federal	<u>-</u> .	(414,000)	(414,000)
Total: Information Management and Special Projects	550,303	571,100	571,100
TOTAL: INFORMATION MANAGEMENT AND SPECIAL PROJECTS	550,303	571,100	571,100
TOTAL: CORPORATE SERVICES	3,756,000	4,361,100	4,853,300
KINDERGARTEN TO GRADE 12 EDUCATION AND EARLY CHILDHOOD DEVELOPMENT			
FINANCIAL ASSISTANCE			
CURRENT			
3.1.01. TEACHING SERVICES			
10. Grants and Subsidies	504,487,973	504,906,600	504,906,600
02. Revenue - Provincial	(636,156)	(100,000)	(100,000)
Total: Teaching Services	503,851,817	504,806,600	504,806,600
3.1.02. SCHOOL BOARD OPERATIONS			
Operating Accounts:			
Purchased Services	1,433,371	1,436,000	1,526,000
02. Operating Accounts	1,433,371	1,436,000	1,526,000
09. Allowances and Assistance	10,000	49,000	49,000
	206,314,906	211,974,800	211,974,800
10. Grants and Subsidies	200,017,000	_ 1 1,01 1,000	, ,

	Actual	Estima	ates
		Amended	Original
	\$	\$	\$
KINDERGARTEN TO GRADE 12 EDUCATION AND EARLY CHILDHOOD DEVELOPMENT			
FINANCIAL ASSISTANCE			
CURRENT			
3.1.03. LEARNING RESOURCES DISTRIBUTION CENTRE			
01. Salaries	276,990	277,100	275,400
Operating Accounts:			
Transportation and Communications	3,619	3,800	3,000
Supplies	500	500	500
Property, Furnishings and Equipment	198	200	200
02. Operating Accounts	4,317	4,500	3,700
Total: Learning Resources Distribution Centre	281,307	281,600	279,100
3.1.04. SCHOOL SUPPLIES			
Operating Accounts:			
Transportation and Communications	127,991	191,000	191,000
Supplies	6,393,574	6,333,400	5,883,400
Purchased Services	487	500	500
02. Operating Accounts	6,522,052	6,524,900	6,074,900
02. Revenue - Provincial	(72,981)	(35,000)	(35,000)
Total: School Supplies	6,449,071	6,489,900	6,039,900
3.1.05. SCHOOL SERVICES			
01. Salaries	453,360	453,500	430,100
Operating Accounts:	,	,	
Employee Benefits	_	200	200
Transportation and Communications	25,003	27,000	27,000
Supplies	1,820	3,000	3,000
Property, Furnishings and Equipment	392	1,000	1,000
02. Operating Accounts	27,215	31,200	31,200
·	480,575	484,700	461,300
02. Revenue - Provincial	(116,905)	(149,900)	(149,900)
Total: School Services	363,670	334,800	311,400
TOTAL: FINANCIAL ASSISTANCE	718,704,142	725,372,700	724,986,800

	Actual	Estima	tes
		Amended	Original
	\$	\$	\$
KINDERGARTEN TO GRADE 12 EDUCATION AND EARLY CHILDHOOD DEVELOPMENT			
PROGRAM DEVELOPMENT			
CURRENT			
3.2.01. CURRICULUM DEVELOPMENT			
01. Salaries	1,025,006	1,056,200	1,056,200
Operating Accounts:			
Employee Benefits	2,899	3,000	3,000
Transportation and Communications	191,426	171,500	164,700
Supplies	4,055	4,100	4,100
Professional Services	27,675	25,500	20,000
Purchased Services	46,726	81,200	81,200
Property, Furnishings and Equipment	12,241	4,800	3,600
02. Operating Accounts	285,022	290,100	276,600
09. Allowances and Assistance	71,300	71,300	71,300
10. Grants and Subsidies	255,976	256,000	256,000
Total: Curriculum Development	1,637,304	1,673,600	1,660,100
3.2.02. LANGUAGE PROGRAMS			
01. Salaries	566,718	568,000	538,000
Operating Accounts:			
Employee Benefits	931	1,000	1,000
Transportation and Communications	52,024	55,400	73,000
Supplies	3,956	4,000	4,000
Professional Services	157,261	149,000	149,000
Purchased Services	630	8,800	8,800
Property, Furnishings and Equipment	3,836	4,000	4,000
02. Operating Accounts	218,638	222,200	239,800
09. Allowances and Assistance	1,142,717	1,142,800	1,070,000
10. Grants and Subsidies	2,552,138	2,552,300	2,607,500
	4,480,211	4,485,300	4,455,300
01. Revenue - Federal	(3,940,846)	(3,480,500)	(3,480,500)
Total: Language Programs	539,365	1,004,800	974,800
TOTAL: PROGRAM DEVELOPMENT	2,176,669	2,678,400	2,634,900

	<u>-</u>	Estima	tes
	Actual	Amended	Original
	\$	\$	\$
KINDERGARTEN TO GRADE 12 EDUCATION AND EARLY CHILDHOOD DEVELOPMENT			
STUDENT SUPPORT SERVICES			
CURRENT			
3.3.01. STUDENT SUPPORT SERVICES			
01. Salaries	445,461	446,500	446,500
Operating Accounts:			
Employee Benefits	2,538	900	900
Transportation and Communications	54,456	72,800	72,800
Supplies	778,636	794,000	794,000
Professional Services	-	9,000	9,000
Purchased Services	146,803	115,900	115,600
Property, Furnishings and Equipment	2,979	800	800
02. Operating Accounts	985,412	993,400	993,100
10. Grants and Subsidies	19,900	20,000	20,000
Total: Student Support Services	1,450,773	1,459,900	1,459,600
3.3.02. ATLANTIC PROVINCES SPECIAL EDUCATION AUTHORITY			
10. Grants and Subsidies	698,600	698,600	698,600
Total: Atlantic Provinces Special Education Authority	698,600	698,600	698,600
TOTAL: STUDENT SUPPORT SERVICES	2,149,373	2,158,500	2,158,200

	Actual	Estimates	
		Amended	Original
	\$	\$	\$
KINDERGARTEN TO GRADE 12 EDUCATION AND EARLY CHILDHOOD DEVELOPMENT			
EDUCATIONAL PROGRAMS			
CURRENT			
3.4.01. STUDENT TESTING AND EVALUATION			
01. Salaries	1,395,581	1,395,900	1,359,500
Operating Accounts:			
Employee Benefits	531	3,000	3,000
Transportation and Communications	120,532	118,000	104,100
Supplies	15,562	24,500	24,500
Professional Services	773,694	762,300	742,500
Purchased Services	100,260	105,000	105,000
Property, Furnishings and Equipment	1,700	-	-
02. Operating Accounts	1,012,279	1,012,800	979,100
09. Allowances and Assistance	231,665	234,000	234,000
	2,639,525	2,642,700	2,572,600
01. Revenue - Federal	(15,030)		
02. Revenue - Provincial	(6,110)	(6,700)	(6,700)
Total: Student Testing and Evaluation	2,618,385	2,636,000	2,565,900
TOTAL: EDUCATIONAL PROGRAMS	2,618,385	2,636,000	2,565,900
CHILD AND FAMILY DEVELOPMENT			
CURRENT			
3.5.01. EARLY CHILDHOOD LEARNING			
01. Salaries	471,050	471,300	380,100
Operating Accounts:	,	,	,
Employee Benefits	_	100	100
Transportation and Communications	1,808	18,900	18,900
Supplies	639,311	694,800	694,800
Professional Services	-	191,600	232,100
Purchased Services	26,833	52,100	52,100
02. Operating Accounts	667,952	957,500	998,000
10. Grants and Subsidies	233,647	598,200	598,200
Total: Early Childhood Learning	1,372,649	2,027,000	1,976,300
		,,	, ,

CHILDHOOD DEVELOPMENT		_	Estima	ites
CHILD AND FAMILY DEVELOPMENT CURRENT		Actual	Amended	Original
CHILD AND FAMILY DEVELOPMENT CURRENT 3.5.02. CHILD CARE SERVICES - POLICY AND PROGRAMS 01. Salaries 301,974 372,100 372,100 Operating Accounts: Fingloyee Benefits 790 1,500 1,500 Transportation and Communications 8,094 20,700 20,700 Supplies 906 2,000 2,000 Purchased Services 2,181 3,200 3,200 Property, Furnishings and Equipment 4,208 4,400 4,400 02. Operating Accounts 16,179 31,800 31,800 Total: Child Care Services - Policy and Programs 318,153 403,900 403,900 3.5.03. CHILD CARE SERVICES - REGIONAL OPERATIONS 3,550,193 3,651,000 3,651,000 Operating Accounts: Employee Benefits 400 500 77 Employee Benefits 400 500 74,600 174,600 Supplies 13,374 14,700 14,700 Purchased Services 73,994 102,300 102,300		\$	\$	\$
3.5.02. CHILD CARE SERVICES - POLICY AND PROGRAMS	KINDERGARTEN TO GRADE 12 EDUCATION AND EARLY CHILDHOOD DEVELOPMENT			
3.5.02. CHILD CARE SERVICES - POLICY AND PROGRAMS	CHILD AND FAMILY DEVELOPMENT			
01. Salaries 301,974 372,100 372,100 Operating Accounts: Employee Benefits 790 1,500 1,500 Transportation and Communications 8,094 20,700 20,700 Supplies 906 2,000 2,000 Purchased Services 2,181 3,200 3,200 Property, Fumishings and Equipment 4,208 4,400 4,400 02. Operating Accounts 16,179 31,800 31,800 Total: Child Care Services - Policy and Programs 318,153 403,900 403,900 3.5.03. CHILD CARE SERVICES - REGIONAL OPERATIONS 3,550,193 3,651,000 3,651,000 Operating Accounts: Employee Benefits 400 500 500 Transportation and Communications 153,763 174,600 174,600 Supplies 13,374 14,700 14,700 Purchased Services 73,994 102,300 102,300 Property, Fumishings and Equipment 1,672 6,700 6,700 02. Operating Accounts 243,203 298,800	CURRENT			
Property Property	3.5.02. CHILD CARE SERVICES - POLICY AND PROGRAMS			
Employee Benefits 790 1,500 1,500 Transportation and Communications 8,094 20,700 20,700 Supplies 906 2,000 3,200 Purchased Services 2,181 3,200 3,200 Property, Furnishings and Equipment 4,208 4,400 4,400 02. Operating Accounts 16,179 31,800 31,800 Total: Child Care Services - Policy and Programs 318,153 403,900 403,900 3.5.03. CHILD CARE SERVICES - REGIONAL OPERATIONS 3,550,193 3,651,000 3,651,000 Operating Accounts: Employee Benefits 400 500 500 Transportation and Communications 153,763 174,600 174,600 Supplies 13,374 14,700 14,700 Purchased Services 73,994 102,300 102,300 Property, Furnishings and Equipment 1,672 6,700 6,700 02. Operating Accounts 243,203 298,800 298,800 09. Allowances and Assistance 16,022,960 23,672,700 23,	01. Salaries	301,974	372,100	372,100
Transportation and Communications 8,094 20,700 20,700 Supplies 906 2,000 2,000 Purchased Services 2,181 3,200 3,200 Property, Furnishings and Equipment 4,208 4,400 4,400 02. Operating Accounts 16,179 31,800 31,800 Total: Child Care Services - Policy and Programs 318,153 403,900 403,900 3.5.03. CHILD CARE SERVICES - REGIONAL OPERATIONS 3,550,193 3,651,000 3,651,000 Operating Accounts: Employee Benefits 400 500 500 Transportation and Communications 153,763 174,600 174,600 Supplies 13,374 14,700 14,700 Purchased Services 73,994 102,300 102,300 Property, Furnishings and Equipment 1,672 6,700 6,700 02. Operating Accounts 243,203 298,800 298,800 09. Allowances and Assistance 16,022,960 23,672,700 23,695,800 10. Grants and Subsidies 12,081,644 14,305,	Operating Accounts:			
Supplies 906 2,000 2,000 Purchased Services 2,181 3,200 3,200 Property, Furnishings and Equipment 4,208 4,400 4,400 02. Operating Accounts 16,179 31,800 31,800 Total: Child Care Services - Policy and Programs 318,153 403,900 403,900 3.5.03. CHILD CARE SERVICES - REGIONAL OPERATIONS 3,550,193 3,651,000 3,651,000 Operating Accounts: 2 400 500 500 Transportation and Communications 153,763 174,600 174,600 Supplies 13,374 14,700 14,700 Purchased Services 73,994 102,300 102,300 Property, Furnishings and Equipment 1,672 6,700 6,700 02. Operating Accounts 243,203 298,800 298,800 09. Allowances and Assistance 16,022,960 23,672,700 23,695,800 10. Grants and Subsidies 12,081,644 14,305,700 14,305,700 11. Revenue - Federal (7,383,089) - -<	Employee Benefits	790	1,500	1,500
Purchased Services 2,181 3,200 3,200 Property, Furnishings and Equipment 4,208 4,400 4,400 02. Operating Accounts 16,179 31,800 31,800 Total: Child Care Services - Policy and Programs 318,153 403,900 403,900 3.5.03. CHILD CARE SERVICES - REGIONAL OPERATIONS 01. Salaries 3,550,193 3,651,000 3,651,000 Operating Accounts: 400 500 500 Transportation and Communications 153,763 174,600 174,600 Supplies 13,374 14,700 14,700 Purchased Services 73,994 102,300 102,300 Property, Furnishings and Equipment 1,672 6,700 6,700 02. Operating Accounts 243,203 298,800 298,800 09. Allowances and Assistance 16,022,960 23,672,700 23,695,800 10. Grants and Subsidies 12,081,644 14,305,700 14,305,700 01. Revenue - Federal (7,383,089) - - - Total: Child Ca	Transportation and Communications	8,094	20,700	20,700
Property, Furnishings and Equipment 4,208 4,400 4,400 02. Operating Accounts 16,179 31,800 31,800 Total: Child Care Services - Policy and Programs 318,153 403,900 403,900 3.5.03. CHILD CARE SERVICES - REGIONAL OPERATIONS 3,550,193 3,651,000 3,651,000 Operating Accounts: Employee Benefits 400 500 500 Transportation and Communications 153,763 174,600 174,600 Supplies 13,374 14,700 14,700 Purchased Services 73,994 102,300 102,300 Property, Furnishings and Equipment 1,672 6,700 6,700 02. Operating Accounts 243,203 298,800 298,800 09. Allowances and Assistance 16,022,960 23,672,700 23,695,800 10. Grants and Subsidies 12,081,644 14,305,700 14,305,700 11. Revenue - Federal (7,383,089) - - Total: Child Care Services - Regional Operations 24,514,911 41,928,200 41,951,300 3.5.04. FAMILY	Supplies	906	2,000	2,000
02. Operating Accounts 16,179 31,800 31,800 Total: Child Care Services - Policy and Programs 318,153 403,900 403,900 3.5.03. CHILD CARE SERVICES - REGIONAL OPERATIONS 01. Salaries 3,550,193 3,651,000 3,651,000 Operating Accounts: 400 500 500 Employee Benefits 400 500 174,600 Supplies 13,374 14,700 14,700 Purchased Services 73,994 102,300 102,300 Property, Furnishings and Equipment 1,672 6,700 6,700 02. Operating Accounts 243,203 298,800 298,800 09. Allowances and Assistance 16,022,960 23,672,700 23,695,800 10. Grants and Subsidies 12,081,644 14,305,700 14,305,700 01. Revenue - Federal (7,383,089) - - Total: Child Care Services - Regional Operations 24,514,911 41,928,200 41,951,300 3.5.04. FAMILY RESOURCE PROGRAMS 6,653,468 6,653,500 6,630,400 Tota	Purchased Services	2,181	3,200	3,200
Total: Child Care Services - Policy and Programs 318,153 403,900 403,900 3.5.03. CHILD CARE SERVICES - REGIONAL OPERATIONS 3,550,193 3,651,000 3,651,000 Operating Accounts: 400 500 500 Transportation and Communications 153,763 174,600 174,600 Supplies 13,374 14,700 14,700 Purchased Services 73,994 102,300 102,300 Property, Furnishings and Equipment 1,672 6,700 6,700 02. Operating Accounts 243,203 298,800 298,800 09. Allowances and Assistance 16,022,960 23,672,700 23,695,800 10. Grants and Subsidies 12,081,644 14,305,700 14,305,700 01. Revenue - Federal (7,383,089) - - Total: Child Care Services - Regional Operations 24,514,911 41,928,200 41,951,300 3.5.04. FAMILY RESOURCE PROGRAMS 6,653,468 6,653,500 6,630,400 Total: Family Resource Programs 6,653,468 6,653,500 6,630,400	Property, Furnishings and Equipment	4,208	4,400	4,400
3.5.03. CHILD CARE SERVICES - REGIONAL OPERATIONS 01. Salaries 3,550,193 3,651,000 3,651,000 Operating Accounts: Employee Benefits 400 500 500 Transportation and Communications 153,763 174,600 174,600 Supplies 13,374 14,700 14,700 Purchased Services 73,994 102,300 102,300 Property, Furnishings and Equipment 1,672 6,700 6,700 02. Operating Accounts 243,203 298,800 298,800 09. Allowances and Assistance 16,022,960 23,672,700 23,695,800 10. Grants and Subsidies 12,081,644 14,305,700 14,305,700 01. Revenue - Federal (7,383,089) - - Total: Child Care Services - Regional Operations 24,514,911 41,928,200 41,951,300 3.5.04. FAMILY RESOURCE PROGRAMS 10. Grants and Subsidies 6,653,468 6,653,500 6,630,400 Total: Family Resource Programs 6,653,468 6,653,500 6,630,400	02. Operating Accounts	16,179	31,800	31,800
01. Salaries 3,550,193 3,651,000 3,651,000 Operating Accounts: Employee Benefits 400 500 500 Transportation and Communications 153,763 174,600 174,600 Supplies 13,374 14,700 14,700 Purchased Services 73,994 102,300 102,300 Property, Furnishings and Equipment 1,672 6,700 6,700 02. Operating Accounts 243,203 298,800 298,800 09. Allowances and Assistance 16,022,960 23,672,700 23,695,800 10. Grants and Subsidies 12,081,644 14,305,700 14,305,700 01. Revenue - Federal (7,383,089) - - - Total: Child Care Services - Regional Operations 24,514,911 41,928,200 41,951,300 3.5.04. FAMILY RESOURCE PROGRAMS 6,653,468 6,653,500 6,630,400 Total: Family Resource Programs 6,653,468 6,653,500 6,630,400	Total: Child Care Services - Policy and Programs	318,153	403,900	403,900
01. Salaries 3,550,193 3,651,000 3,651,000 Operating Accounts: 400 500 500 Transportation and Communications 153,763 174,600 174,600 Supplies 13,374 14,700 14,700 Purchased Services 73,994 102,300 102,300 Property, Furnishings and Equipment 1,672 6,700 6,700 02. Operating Accounts 243,203 298,800 298,800 09. Allowances and Assistance 16,022,960 23,672,700 23,695,800 10. Grants and Subsidies 12,081,644 14,305,700 14,305,700 01. Revenue - Federal (7,383,089) - - - Total: Child Care Services - Regional Operations 24,514,911 41,928,200 41,951,300 3.5.04. FAMILY RESOURCE PROGRAMS 6,653,468 6,653,500 6,630,400 Total: Family Resource Programs 6,653,468 6,653,500 6,630,400	3.5.03 CHILD CARE SERVICES - REGIONAL OPERATIONS			
Operating Accounts: Employee Benefits 400 500 500 Transportation and Communications 153,763 174,600 174,600 Supplies 13,374 14,700 14,700 Purchased Services 73,994 102,300 102,300 Property, Furnishings and Equipment 1,672 6,700 6,700 02. Operating Accounts 243,203 298,800 298,800 09. Allowances and Assistance 16,022,960 23,672,700 23,695,800 10. Grants and Subsidies 12,081,644 14,305,700 14,305,700 01. Revenue - Federal (7,383,089) - - Total: Child Care Services - Regional Operations 24,514,911 41,928,200 41,951,300 3.5.04. FAMILY RESOURCE PROGRAMS 6,653,468 6,653,500 6,630,400 Total: Family Resource Programs 6,653,468 6,653,500 6,630,400		3 550 193	3 651 000	3 651 000
Employee Benefits		3,330,133	3,031,000	3,031,000
Transportation and Communications 153,763 174,600 174,600 Supplies 13,374 14,700 14,700 Purchased Services 73,994 102,300 102,300 Property, Furnishings and Equipment 1,672 6,700 6,700 02. Operating Accounts 243,203 298,800 298,800 09. Allowances and Assistance 16,022,960 23,672,700 23,695,800 10. Grants and Subsidies 12,081,644 14,305,700 14,305,700 01. Revenue - Federal (7,383,089) - - Total: Child Care Services - Regional Operations 24,514,911 41,928,200 41,951,300 3.5.04. FAMILY RESOURCE PROGRAMS 6,653,468 6,653,500 6,630,400 Total: Family Resource Programs 6,653,468 6,653,500 6,630,400	·	400	500	500
Supplies 13,374 14,700 14,700 Purchased Services 73,994 102,300 102,300 Property, Furnishings and Equipment 1,672 6,700 6,700 02. Operating Accounts 243,203 298,800 298,800 09. Allowances and Assistance 16,022,960 23,672,700 23,695,800 10. Grants and Subsidies 12,081,644 14,305,700 14,305,700 31,898,000 41,928,200 41,951,300 01. Revenue - Federal (7,383,089) - - - Total: Child Care Services - Regional Operations 24,514,911 41,928,200 41,951,300 3.5.04. FAMILY RESOURCE PROGRAMS 6,653,468 6,653,500 6,630,400 Total: Family Resource Programs 6,653,468 6,653,500 6,630,400	• •			
Purchased Services 73,994 102,300 102,300 Property, Furnishings and Equipment 1,672 6,700 6,700 02. Operating Accounts 243,203 298,800 298,800 09. Allowances and Assistance 16,022,960 23,672,700 23,695,800 10. Grants and Subsidies 12,081,644 14,305,700 14,305,700 01. Revenue - Federal (7,383,089) - - Total: Child Care Services - Regional Operations 24,514,911 41,928,200 41,951,300 3.5.04. FAMILY RESOURCE PROGRAMS 6,653,468 6,653,500 6,630,400 Total: Family Resource Programs 6,653,468 6,653,500 6,630,400	•	•		
Property, Furnishings and Equipment 1,672 6,700 6,700 02. Operating Accounts 243,203 298,800 298,800 09. Allowances and Assistance 16,022,960 23,672,700 23,695,800 10. Grants and Subsidies 12,081,644 14,305,700 14,305,700 01. Revenue - Federal (7,383,089) - - Total: Child Care Services - Regional Operations 24,514,911 41,928,200 41,951,300 3.5.04. FAMILY RESOURCE PROGRAMS 6,653,468 6,653,500 6,630,400 Total: Family Resource Programs 6,653,468 6,653,500 6,630,400		•		
02. Operating Accounts 243,203 298,800 298,800 09. Allowances and Assistance 16,022,960 23,672,700 23,695,800 10. Grants and Subsidies 12,081,644 14,305,700 14,305,700 01. Revenue - Federal (7,383,089) - - Total: Child Care Services - Regional Operations 24,514,911 41,928,200 41,951,300 3.5.04. FAMILY RESOURCE PROGRAMS 6,653,468 6,653,500 6,630,400 Total: Family Resource Programs 6,653,468 6,653,500 6,630,400		•		
09. Allowances and Assistance 16,022,960 23,672,700 23,695,800 10. Grants and Subsidies 12,081,644 14,305,700 14,305,700 31,898,000 41,928,200 41,951,300 01. Revenue - Federal (7,383,089) - - Total: Child Care Services - Regional Operations 24,514,911 41,928,200 41,951,300 3.5.04. FAMILY RESOURCE PROGRAMS 6,653,468 6,653,500 6,630,400 Total: Family Resource Programs 6,653,468 6,653,500 6,630,400	, , ,			
10. Grants and Subsidies 12,081,644 14,305,700 31,898,000 41,928,200 41,951,300 01. Revenue - Federal (7,383,089) Total: Child Care Services - Regional Operations 24,514,911 41,928,200 41,951,300 3.5.04. FAMILY RESOURCE PROGRAMS 10. Grants and Subsidies 6,653,468 6,653,500 6,630,400 Total: Family Resource Programs 6,653,468 6,653,500 6,630,400	· •	•		
31,898,000 41,928,200 41,951,300 01. Revenue - Federal (7,383,089) - - Total: Child Care Services - Regional Operations 24,514,911 41,928,200 41,951,300 3.5.04. FAMILY RESOURCE PROGRAMS 10. Grants and Subsidies 6,653,468 6,653,500 6,630,400 Total: Family Resource Programs 6,653,468 6,653,500 6,630,400		• •		
01. Revenue - Federal (7,383,089) - - Total: Child Care Services - Regional Operations 24,514,911 41,928,200 41,951,300 3.5.04. FAMILY RESOURCE PROGRAMS 10. Grants and Subsidies 6,653,468 6,653,500 6,630,400 Total: Family Resource Programs 6,653,468 6,653,500 6,630,400	10. Static and Substates			
Total: Child Care Services - Regional Operations 24,514,911 41,928,200 41,951,300 3.5.04. FAMILY RESOURCE PROGRAMS 6,653,468 6,653,500 6,630,400 Total: Family Resource Programs 6,653,468 6,653,500 6,630,400	01 Revenue - Federal		-	-
3.5.04. FAMILY RESOURCE PROGRAMS 10. Grants and Subsidies Total: Family Resource Programs 6,653,468 6,653,500 6,630,400 6,630,400			41 928 200	41 951 300
10. Grants and Subsidies 6,653,468 6,653,500 6,630,400 Total: Family Resource Programs 6,653,468 6,653,500 6,630,400	Total. Office Oct vices Tregional Operations	24,014,011	+1,020,200	41,001,000
10. Grants and Subsidies 6,653,468 6,653,500 6,630,400 Total: Family Resource Programs 6,653,468 6,653,500 6,630,400	3.5.04. FAMILY RESOURCE PROGRAMS			
Total: Family Resource Programs 6,653,468 6,653,500 6,630,400		6.653.468	6.653.500	6.630.400
<u> </u>				
TOTAL: CHILD AND FAMILY DEVELOPMENT 32,859,181 51,012,600 50,961,900	-			
	TOTAL: CHILD AND FAMILY DEVELOPMENT	32,859,181	51,012,600	50,961,900

		Estima	ates
	Actual	Amended	Original
	\$	\$	\$
KINDERGARTEN TO GRADE 12 EDUCATION AND EARLY CHILDHOOD DEVELOPMENT			
PROVINCIAL INFORMATION AND LIBRARY RESOURCES BOARD			
CURRENT			
3.6.01. PROVINCIAL INFORMATION AND LIBRARY RESOURCES BOARD			
10. Grants and Subsidies	11,372,600	11,610,700	11,392,500
Total: Provincial Information and Library			
Resources Board	11,372,600	11,610,700	11,392,500
TOTAL: PROVINCIAL INFORMATION AND LIBRARY			
RESOURCES BOARD	11,372,600	11,610,700	11,392,500
TOTAL: KINDERGARTEN TO GRADE 12 EDUCATION			
AND EARLY CHILDHOOD DEVELOPMENT	769,880,350	795,468,900	794,700,200
TOTAL: DEPARTMENT	775,724,682	801,919,200	800,609,500

DEPARTMENT OF EDUCATION AND EARLY CHILDHOOD DEVELOPMENT (CONTINUED)

Summary of Gross Expenditure and Unexpended Balances

	\$
Original estimates (net)	800,609,500
Add (subtract) transfers of estimates	1,309,700
Addback revenue estimates net of transfers	4,266,100
Original estimates of expenditure	806,185,300
Supplementary supply	
Total Appropriation	806,185,300
Total net expenditure	775,724,682
Add revenue less transfers and statutory payments	12,642,079
Total gross expenditure (budgetary, non-statutory)	788,366,761
Unexpended balance of appropriation	17,818,539

Summary of Cash Payments and Receipts

	Payments Payments	Receipts	Net
	\$	\$	\$
Current Account	788,366,761	12,642,079	775,724,682
Totals	788,366,761	12,642,079	775,724,682

ROBERT GARDINER
Deputy Minister
Education and Early
Childhood Development

DEPARTMENT OF HEALTH AND COMMUNITY SERVICES Statement of Expenditure and Related Revenue FOR THE YEAR ENDED 31 MARCH 2018

	_	Estima	tes
	Actual	Amended	Original
	\$	\$	\$
EXECUTIVE AND SUPPORT SERVICES			
MINISTER'S OFFICE			
CURRENT			
1.1.01. MINISTER'S OFFICE 01. Salaries Operating Accounts:	203,934	204,000	203,900
Transportation and Communications Supplies	33,442 	60,000 1,000	60,000 1,000
02. Operating Accounts Total: Minister's Office	<u>33,442</u> 237,376	61,000 265,000	61,000 264,900
TOTAL: MINISTER'S OFFICE	237,376	265,000	264,900
GENERAL ADMINISTRATION			
CURRENT			
1.2.01. EXECUTIVE SUPPORT 01. Salaries Operating Accounts:	1,626,075	1,626,100	1,175,700
Employee Benefits Transportation and Communications	767 23,002	- 27,400	- 27,400
Supplies	1,717	3,900	3,900
Purchased Services	13,559	10,000	10,000
02. Operating Accounts	39,045	41,300	41,300
Total: Executive Support	1,665,120	1,667,400	1,217,000

	-	Estima	ites
	Actual	Amended	Original
	\$	\$	\$
EXECUTIVE AND SUPPORT SERVICES			
GENERAL ADMINISTRATION			
CURRENT			
1.2.02. Departmental Operations			
01. Salaries	12,045,003	12,048,400	11,706,300
Operating Accounts:			
Employee Benefits	259,219	287,400	287,400
Transportation and Communications	679,083	728,900	728,900
Supplies	104,562	98,700	98,700
Professional Services	854,241	1,030,400	1,030,400
Purchased Services	957,120	978,800	978,800
Property, Furnishings and Equipment	31,839	30,000	30,000
02. Operating Accounts	2,886,064	3,154,200	3,154,200
	14,931,067	15,202,600	14,860,500
01. Revenue - Federal	(101,215)	(60,000)	(60,000)
02. Revenue - Provincial	(169,062)	(275,000)	(275,000)
Total: Departmental Operations	14,660,790	14,867,600	14,525,500
TOTAL: GENERAL ADMINISTRATION	16,325,910	16,535,000	15,742,500
TOTAL: EXECUTIVE AND SUPPORT SERVICES	16,563,286	16,800,000	16,007,400
CLIENT SERVICES AND SUPPORT			
DRUG SUBSIDIZATION			
CURRENT			
2.1.01. PROVINCIAL DRUG PROGRAMS			
Operating Accounts:			
Professional Services	3,720,000	3,720,000	3,820,000
02. Operating Accounts	3,720,000	3,720,000	3,820,000
09. Allowances and Assistance	148,516,373	148,692,300	142,824,700
	152,236,373	152,412,300	146,644,700
02. Revenue - Provincial	(3,580,259)	(7,000,000)	(7,000,000)
Total: Provincial Drug Programs	148,656,114	145,412,300	139,644,700
TOTAL: DRUG SUBSIDIZATION	148,656,114	145,412,300	139,644,700

	_	Estima	ntes
	Actual	Amended	Original
	\$	\$	\$
CLIENT SERVICES AND SUPPORT			
MEDICAL CARE PLAN			
CURRENT			
2.2.01. PHYSICIANS' SERVICES Operating Accounts:			
Professional Services	371,963,671	371,977,500	367,487,500
02. Operating Accounts	371,963,671	371,977,500	367,487,500
09. Allowances and Assistance	11,342,590	11,361,000	10,361,000
10. Grants and Subsidies	121,652,712	121,658,400	122,658,400
	504,958,973	504,996,900	500,506,900
02. Revenue - Provincial	(2,318,595)	(3,000,000)	(3,000,000)
Total: Physicians' Services	502,640,378	501,996,900	497,506,900
2.2.02. DENTAL SERVICES Operating Accounts:			
Professional Services	11,965,040	11,965,500	10,079,500
02. Operating Accounts	11,965,040	11,965,500	10,079,500
09. Allowances and Assistance	213,501	225,000	700,000
Total: Dental Services	12,178,541	12,190,500	10,779,500
TOTAL: MEDICAL CARE PLAN	514,818,919	514,187,400	508,286,400
MEMORIAL UNIVERSITY FACULTY OF MEDICINE			
CURRENT			
2.3.01. MEMORIAL UNIVERSITY FACULTY OF MEDICINE 10. Grants and Subsidies	66,594,100	66,594,100	56,594,100
Total: Memorial University Faculty of Medicine	66,594,100	66,594,100	56,594,100
rotal. Memorial offiversity i acuity of Medicine		00,004,100	55,554,100
TOTAL: MEMORIAL UNIVERSITY FACULTY OF MEDICINE	66,594,100	66,594,100	56,594,100
TOTAL: CLIENT SERVICES AND SUPPORT	730,069,133	726,193,800	704,525,200

		Estim	ates
	Actual	Amended	Original
	\$	\$	\$
HEALTH AND COMMUNITY SERVICE DELIVERY			
REGIONAL HEALTH AUTHORITIES AND RELATED SERVICES			
CURRENT			
3.1.01. REGIONAL HEALTH AUTHORITIES AND RELATED SERVICES Operating Accounts:			
Supplies	4,763,326	4,797,900	4,435,900
Professional Services	514,633	512,000	430,000
Purchased Services	5,818,308	5,850,100	5,077,100
02. Operating Accounts	11,096,267	11,160,000	9,943,000
09. Allowances and Assistance	12,127,464	12,340,600	13,530,600
10. Grants and Subsidies	2,264,808,319	2,265,066,300	2,230,099,000
11. Debt Expenses	3,745,521	3,745,600	3,745,600
	2,291,777,571	2,292,312,500	2,257,318,200
01. Revenue - Federal	(931,083)	(928,900)	(928,900)
02. Revenue - Provincial	(26,973,872)	(31,566,000)	(31,566,000)
Total: Regional Health Authorities and Related			
Services	2,263,872,616	2,259,817,600	2,224,823,300
TOTAL: REGIONAL HEALTH AUTHORITIES AND RELATED SERVICES	2,263,872,616	2,259,817,600	2,224,823,300
HEALTH CARE INFRASTRUCTURE AND EQUIPMENT			
CAPITAL			
3.2.01. BUILDING IMPROVEMENTS, FURNISHINGS AND EQUIPMENT			
10. Grants and Subsidies	34,441,000	34,441,000	31,900,000
Total: Building Improvements, Furnishings			
and Equipment	34,441,000	34,441,000	31,900,000

		Estim	ates
	Actual	Amended	Original
	\$	\$	\$
HEALTH AND COMMUNITY SERVICE DELIVERY			
HEALTH CARE INFRASTRUCTURE AND EQUIPMENT			
CAPITAL			
3.2.02. HEALTH CARE INFRASTRUCTURE			
01. Salaries	334,443	335,000	1,585,000
Operating Accounts:			
Employee Benefits	1,284	-	-
Transportation and Communications	44,782	40,000	40,000
Supplies	5,517	-	-
Professional Services	2,250,009	2,700,000	21,700,000
Purchased Services	6,644,079	7,005,700	21,794,300
02. Operating Accounts	8,945,671	9,745,700	43,534,300
11. Debt Expenses	251,536	251,600	41,600
Total: Health Care Infrastructure	9,531,650	10,332,300	45,160,900
TOTAL: HEALTH CARE INFRASTRUCTURE AND EQUIPMENT	43,972,650	44,773,300	77,060,900
TOTAL: HEALTH AND COMMUNITY SERVICE DELIVERY	2,307,845,266	2,304,590,900	2,301,884,200
TOTAL: DEPARTMENT	3,054,477,685	3,047,584,700	3,022,416,800

DEPARTMENT OF HEALTH AND COMMUNITY SERVICES (CONTINUED)

Summary of Gross Expenditure and Unexpended Balances

	\$
Original estimates (net)	3,022,416,800
Add (subtract) transfers of estimates	25,167,900
Addback revenue estimates net of transfers	42,829,900
Original estimates of expenditure	3,090,414,600
Supplementary supply	_
Total Appropriation	3,090,414,600
Total net expenditure	3,054,477,685
Add revenue less transfers and statutory payments	34,074,086
Total gross expenditure (budgetary, non-statutory)	3,088,551,771
Unexpended balance of appropriation	1,862,829

Summary of Cash Payments and Receipts

	Payments	Receipts	Net
	\$	\$	\$
Current Account	3,044,579,121	34,074,086	3,010,505,035
Capital Account	43,972,650		43,972,650
Totals	3,088,551,771	34,074,086	3,054,477,685

JOHN G. ABBOTT Deputy Minister Health and Community Services

DEPARTMENT OF JUSTICE AND PUBLIC SAFETY Statement of Expenditure and Related Revenue FOR THE YEAR ENDED 31 MARCH 2018

	<u>-</u>	Estima	tes
	Actual	Amended	Original
	\$	\$	\$
EXECUTIVE AND SUPPORT SERVICES			
MINISTER'S OFFICE			
CURRENT			
1.1.01. MINISTER'S OFFICE			
01. Salaries	188,700	194,600	194,600
Operating Accounts:			
Employee Benefits	1,860	2,000	2,000
Transportation and Communications	60,672	64,800	64,800
Supplies	931	2,000	2,000
Purchased Services	1,837	2,000	2,000
02. Operating Accounts	65,300	70,800	70,800
Total: Minister's Office	254,000	265,400	265,400
TOTAL: MINISTER'S OFFICE	254,000	265,400	265,400
GENERAL ADMINISTRATION			
CURRENT			
1.2.01. EXECUTIVE SUPPORT			
01. Salaries	1,174,247	1,174,300	864,000
Operating Accounts:			
Employee Benefits	9,457	10,300	9,000
Transportation and Communications	43,422	44,300	34,400
Supplies	5,984	5,000	5,000
Purchased Services	1,651	2,300	2,300
Property, Furnishings and Equipment	614	3,000	3,000
02. Operating Accounts	61,128	64,900	53,700
Total: Executive Support	1,235,375	1,239,200	917,700

	<u>-</u>	Estima	ites
	Actual	Amended	Original
	\$	\$	\$
EXECUTIVE AND SUPPORT SERVICES			
GENERAL ADMINISTRATION			
CURRENT			
1.2.02. ADMINISTRATIVE AND POLICY SUPPORT			
01. Salaries	795,237	796,400	922,100
Operating Accounts:			
Employee Benefits	387,958	401,900	401,900
Transportation and Communications	396,117	369,700	369,700
Supplies	9,359	8,500	8,500
Professional Services	45,074	80,700	80,70
Purchased Services	412,017	454,600	454,600
Property, Furnishings and Equipment	634	2,900	2,90
02. Operating Accounts	1,251,159	1,318,300	1,318,30
10. Grants and Subsidies	443,260	444,800	440,00
	2,489,656	2,559,500	2,680,40
01. Revenue - Federal	-	(120,000)	(120,000
02. Revenue - Provincial	(476,909)	(210,100)	(210,100
Total: Administrative and Policy Support	2,012,747	2,229,400	2,350,300
1.2.03. LEGAL INFORMATION MANAGEMENT			
01. Salaries	516,450	517,100	463,900
Operating Accounts:	•		
Employee Benefits	260	500	500
Transportation and Communications	3,432	4,900	4,90
Supplies	407,325	424,900	424,90
Purchased Services	24,588	49,100	20,40
02. Operating Accounts	435,605	479,400	450,70
. 5	952,055	996,500	914,600
02. Revenue - Provincial		(8,200)	(8,200
Total: Legal Information Management	952,055	988,300	906,400

	Estimates		tes
	Actual	Amended	Original
	\$	\$	\$
EXECUTIVE AND SUPPORT SERVICES			
GENERAL ADMINISTRATION			
CAPITAL			
1.2.04. ADMINISTRATIVE SUPPORT Operating Accounts: Purchased Services	15,175	_	_
Property, Furnishings and Equipment	245,754	312,500	312,500
02. Operating Accounts	260,929	312,500	312,500
Total: Administrative Support	260,929	312,500	312,500
TOTAL: GENERAL ADMINISTRATION	4,461,106	4,769,400	4,486,900
FINES ADMINISTRATION			
CURRENT			
1.3.01. FINES ADMINISTRATION			
01. Salaries Operating Accounts:	644,293	644,300	760,900
Transportation and Communications	6,462	18,100	18,100
Supplies	15,473	5,800	5,800
Purchased Services	158,179	159,600	131,500
Property, Furnishings and Equipment	<u> </u>	5,800	5,800
02. Operating Accounts	180,114	189,300	161,200
	824,407	833,600	922,100
01. Revenue - Federal	-	(74,900)	(74,900)
02. Revenue - Provincial	(913,779)	(920,600)	(920,600)
Total: Fines Administration	(89,372)	(161,900)	(73,400)
TOTAL: FINES ADMINISTRATION	(89,372)	(161,900)	(73,400)
TOTAL: EXECUTIVE AND SUPPORT SERVICES	4,625,734	4,872,900	4,678,900

		_	Estima	ites
		Actual	Amended	Original
		\$	\$	\$
LEGAL AND	RELATED SERVICES			
CIVIL LAW	AND ENFORCEMENT			
	CURRENT			
2.1.01.	CIVIL LAW			
	01. Salaries	5,507,187	5,513,600	5,531,700
	Operating Accounts:	, , , ,	-,,	,,,,,,,,,,,,,,,,,,,,,,,,,,,,,,,,,,,,,,,
	Employee Benefits	88,821	84,000	84,000
	Transportation and Communications	162,733	118,900	118,900
	Supplies	21,430	13,000	13,000
	Professional Services	3,944,632	4,091,400	2,319,900
	Purchased Services	54,780	23,500	23,500
	Property, Furnishings and Equipment	1,411	4,500	4,500
	02. Operating Accounts	4,273,807	4,335,300	2,563,800
	09. Allowances and Assistance	4,467,500	4,467,500	1,500,000
	Total: Civil Law	14,248,494	14,316,400	9,595,500
2.1.02.	SHERIFF'S OFFICE			
	01. Salaries	6,364,982	6,367,900	6,164,900
	Operating Accounts:			
	Employee Benefits	-	200	200
	Transportation and Communications	378,242	269,500	266,800
	Supplies	290,078	241,400	241,400
	Professional Services	17,852	23,000	23,000
	Purchased Services	225,670	418,900	397,400
	Property, Furnishings and Equipment	16,158	8,000	8,000
	02. Operating Accounts	928,000	961,000	936,800
		7,292,982	7,328,900	7,101,700
	01. Revenue - Federal		(252,600)	(252,600)
	Total: Sheriff's Office	7,292,982	7,076,300	6,849,100
	SUPPORT ENFORCEMENT			
	01. Salaries	949,601	949,700	837,700
	Operating Accounts:			
	Employee Benefits	-	200	200
	Transportation and Communications	19,493	18,900	15,300
	Supplies	9,413	14,100	8,000
	Professional Services	-	700	700
	Purchased Services	97,191	98,000	64,400
	Property, Furnishings and Equipment	553	1,000	1,000
	02. Operating Accounts	126,650	132,900	89,600
	Total: Support Enforcement	1,076,251	1,082,600	927,300

	-	Estima	ites
	Actual	Amended	Original
	\$	\$	\$
LEGAL AND RELATED SERVICES			
CIVIL LAW AND ENFORCEMENT			
CURRENT			
2.1.04. FAMILY JUSTICE SERVICES			
01. Salaries	1,649,497	1,649,500	1,605,200
Operating Accounts: Employee Benefits	1,891	1,800	1,800
Transportation and Communications	19,594	33,000	33,000
Supplies	10,280	14,500	9,700
Professional Services	, -	500	500
Purchased Services	274,061	267,600	259,200
Property, Furnishings and Equipment	167	700	700
02. Operating Accounts	305,993	318,100	304,900
	1,955,490	1,967,600	1,910,100
01. Revenue - Federal	(361,514)	(361,600)	(361,600)
Total: Family Justice Services	1,593,976	1,606,000	1,548,500
2.1.05. ACCESS TO INFORMATION AND PROTECTION OF PRIVACY			
01. Salaries	376,436	404,900	679,600
Operating Accounts:			
Employee Benefits	7,305	100	100
Transportation and Communications	9,984	23,600	25,000
Supplies	327	800	800
Purchased Services	15,336	20,200	48,200
Property, Furnishings and Equipment	<u>-</u>	300	300
02. Operating Accounts	32,952	45,000	74,400
Total: Access to Information and Protection of Privacy	409,388	449,900	754,000
TOTAL: CIVIL LAW AND ENFORCEMENT	24,621,091	24,531,200	19,674,400

	-	Estima	tes
_	Actual	Amended	Original
	\$	\$	\$
LEGAL AND RELATED SERVICES			
CRIMINAL LAW			
CURRENT			
2.2.01. CRIMINAL LAW			
01. Salaries	6,585,322	6,585,400	6,513,700
Operating Accounts:			
Employee Benefits	108,197	114,000	114,000
Transportation and Communications	447,562	396,800	324,400
Supplies	22,721	26,300	26,300
Professional Services	54,231	51,500	51,500
Purchased Services	525,358	603,100	550,300
Property, Furnishings and Equipment	1,891	2,000	2,000
02. Operating Accounts	1,159,960	1,193,700	1,068,500
	7,745,282	7,779,100	7,582,200
01. Revenue - Federal	(114,833)	(28,800)	(28,800)
Total: Criminal Law	7,630,449	7,750,300	7,553,400
	1,000,110		.,000,.00
TOTAL: CRIMINAL LAW	7,630,449	7,750,300	7,553,400
OTHER LEGAL SERVICES			
CURRENT			
2.3.01. LEGAL AID			
10. Grants and Subsidies	17,087,500	17,087,500	17,087,500
01. Revenue - Federal	(2,207,235)	(2,204,100)	(2,204,100)
Total: Legal Aid	14,880,265	14,883,400	14,883,400
2.3.02. COMMISSIONS OF INQUIRY			
01. Salaries	107,773	355,200	53,000
Operating Accounts:	, ,	, , , , ,	,
Transportation and Communications	14,873	17,200	15,000
Supplies	203,121	15,000	10,000
Professional Services	1,478,921	1,777,900	715,000
Purchased Services	92,525	250,200	207,000
Property, Furnishings and Equipment	44,598	164,200	
02. Operating Accounts	1,834,038	2,224,500	947,000
Total: Commissions of Inquiry	1,941,811	2,579,700	1,000,000
	.,0 11,011	2,0.0,700	1,000,000

	_	Estima	tes
	Actual	Amended	Original
	\$	\$	\$
LEGAL AND RELATED SERVICES			
OTHER LEGAL SERVICES			
CURRENT			
2.3.03. OFFICE OF THE CHIEF MEDICAL EXAMINER			
01. Salaries	768,844	780,000	464,900
Operating Accounts:			
Employee Benefits	3,323	4,000	4,000
Transportation and Communications	4,199	6,700	6,700
Supplies	2,571	1,800	1,800
Professional Services	134,132	148,800	86,000
Purchased Services	455,229	443,600	336,300
Property, Furnishings and Equipment		300	300
02. Operating Accounts	599,454	605,200	435,100
Total: Office of the Chief Medical Examiner	1,368,298	1,385,200	900,000
2.3.04. HUMAN RIGHTS			
01. Salaries	692,024	692,900	705,400
Operating Accounts:			
Employee Benefits	8,309	7,900	7,900
Transportation and Communications	14,520	19,900	15,000
Supplies	10,182	9,500	9,500
Professional Services	27,399	37,000	18,000
Purchased Services	86,531	103,600	69,700
Property, Furnishings and Equipment	564	<u>-</u>	<u>-</u>
02. Operating Accounts	147,505	177,900	120,100
Total: Human Rights	839,529	870,800	825,500
2.3.05. OFFICE OF THE PUBLIC TRUSTEE			
01. Salaries	737,937	738,200	614,600
Operating Accounts:	·		
Employee Benefits	975	700	700
Transportation and Communications	8,639	11,000	11,000
Supplies	2,682	3,700	3,700
Purchased Services	95,081	94,700	94,700
Property, Furnishings and Equipment	1,001	2,000	2,000
02. Operating Accounts	108,378	112,100	112,100
, ,	846,315	850,300	726,700
02. Revenue - Provincial	(1,000,000)	(700,000)	(700,000)
Total: Office of the Public Trustee	(153,685)	150,300	26,700
TOTAL: OTHER LEGAL SERVICES	18,876,218	19,869,400	17,635,600

	<u>-</u>	Estima	tes
	Actual	Amended	Original
	\$	\$	\$
LEGAL AND RELATED SERVICES			
LEGISLATIVE COUNSEL			
CURRENT			
2.4.01. LEGISLATIVE COUNSEL			
01. Salaries	444,729	445,500	479,000
Operating Accounts:	. =	4.000	4 000
Employee Benefits	3,720	4,600	4,200
Transportation and Communications Supplies	3,596 143	3,800 500	3,800 500
Supplies Purchased Services	2,299	1,500	1,400
02. Operating Accounts	9,758	10,400	9,900
Total: Legislative Counsel	454,487	455,900	488,900
TOTAL: LEGISLATIVE COUNSEL	454,487	455,900	488,900
TOTAL: LEGAL AND RELATED SERVICES	51,582,245	52,606,800	45,352,300
LAW COURTS			, ,
SUPREME COURT			
CURRENT			
3.1.01. SUPREME COURT			
01. Salaries	4,419,204	4,419,300	4,334,200
Operating Accounts:	., ,	1,112,222	1,221,22
Employee Benefits	12,092	15,400	15,400
Transportation and Communications	141,107	126,000	126,000
Supplies	76,090	80,000	80,000
Purchased Services	356,587	485,500	810,500
Property, Furnishings and Equipment	27,789	25,000	25,000
02. Operating Accounts	613,665	731,900	1,056,900
	5,032,869	5,151,200	5,391,100
01. Revenue - Federal	(9,871)	(11,800)	(11,800)
02. Revenue - Provincial	(5,084)	-	_
Total: Supreme Court	5,017,914	5,139,400	5,379,300
TOTAL: SUPREME COURT	5,017,914	5,139,400	5,379,300

	<u>-</u>	Estimates	
	Actual	Amended	Original
	\$	\$	\$
LAW COURTS			
PROVINCIAL COURT			
CURRENT			
3.2.01. PROVINCIAL COURT			
01. Salaries Operating Accounts:	8,966,393	8,979,800	9,327,200
Employee Benefits	38,153	54,500	54,500
Transportation and Communications	446,833	459,300	214,500
Supplies	46,848	54,500	54,500
Professional Services	18,526	22,000	22,000
Purchased Services	1,618,363	1,664,100	1,675,600
Property, Furnishings and Equipment	17,722	35,200	35,200
02. Operating Accounts	2,186,445	2,289,600	2,056,300
10. Grants and Subsidies	3,000	3,000	3,000
	11,155,838	11,272,400	11,386,500
01. Revenue - Federal		(572,500)	(572,500)
Total: Provincial Court	11,155,838	10,699,900	10,814,000
TOTAL: PROVINCIAL COURT	11,155,838	10,699,900	10,814,000
COURT FACILITIES			
CAPITAL			
3.3.01. COURT FACILITIES Operating Accounts:			
Professional Services	56	350,000	500,000
Purchased Services	195,860	-	-
02. Operating Accounts	195,916	350,000	500,000
Total: Court Facilities	195,916	350,000	500,000
TOTAL: COURT FACILITIES	195,916	350,000	500,000
TOTAL: LAW COURTS	16,369,668	16,189,300	16,693,300
TOTAL. LAW COUNTO	10,303,000	10, 100,000	10,030,000

	_	Estima	ates
	Actual	Amended	Original
	\$	\$	\$
PUBLIC PROTECTION			
POLICE PROTECTION			
CURRENT			
4.1.01. ROYAL NEWFOUNDLAND CONSTABULARY			
01. Salaries	46,956,505	46,989,800	47,005,900
Operating Accounts:			
Employee Benefits	33,574	37,000	37,000
Transportation and Communications	978,948	1,162,000	1,262,000
Supplies	1,853,080	1,752,400	1,752,400
Professional Services	54,205	85,400	85,400
Purchased Services	2,620,664	2,696,100	2,696,100
Property, Furnishings and Equipment	278,972	257,900	257,900
02. Operating Accounts	5,819,443	5,990,800	6,090,800
·	52,775,948	52,980,600	53,096,700
01. Revenue - Federal	(65,401)	(201,400)	(201,400)
02. Revenue - Provincial	(690,648)	(513,700)	(513,700)
Total: Royal Newfoundland Constabulary	52,019,899	52,265,500	52,381,600
4.1.02. ROYAL CANADIAN MOUNTED POLICE Operating Accounts:			
Supplies	_	4,900	4,900
Professional Services	86,205,119	86,188,800	73,704,000
Purchased Services	6,203	17,900	17,900
02. Operating Accounts	86,211,322	86,211,600	73,726,800
o_r operating recounts	86,211,322	86,211,600	73,726,800
02. Revenue - Provincial		(77,800)	(77,800)
Total: Royal Canadian Mounted Police	86,211,322	86,133,800	73,649,000
Totali Nojai Galladian modilida i Giloc			
4.1.03. RNC PUBLIC COMPLAINTS COMMISSION			
01. Salaries	99,732	99,800	96,700
Operating Accounts:			
Employee Benefits	475	500	500
Transportation and Communications	3,712	3,000	3,000
Supplies	456	700	700
Professional Services	73,840	100,000	100,000
Purchased Services	84,151	85,000	85,000
Property, Furnishings and Equipment	-	100	100
02. Operating Accounts	162,634	189,300	189,300
Total: RNC Public Complaints Commission	262,366	289,100	286,000
TOTAL: POLICE PROTECTION	138,493,587	138,688,400	126,316,600

		<u>-</u>	Estima	ites
		Actual	Amended	Original
		\$	\$	\$
PUBLIC PROT	ECTION			
CORRECTION	S AND COMMUNITY SERVICES			
	CURRENT			
4.2.01. AD	OULT CORRECTIONS			
01	. Salaries	29,536,586	29,552,100	28,739,500
Op	perating Accounts:			
	Employee Benefits	3,399	3,000	3,000
	Transportation and Communications	456,904	478,100	583,700
	Supplies	1,293,208	1,338,600	1,338,600
	Professional Services	1,212,601	1,092,000	1,092,000
	Purchased Services	6,088,380	6,364,900	6,384,900
	Property, Furnishings and Equipment	143,053	138,600	138,600
02	. Operating Accounts	9,197,545	9,415,200	9,540,800
10	. Grants and Subsidies	94,800	94,800	94,800
		38,828,931	39,062,100	38,375,100
01	. Revenue - Federal	(5,348,495)	(6,584,900)	(6,584,900)
02	. Revenue - Provincial	(1,679,709)	(757,000)	(757,000)
To	tal: Adult Corrections	31,800,727	31,720,200	31,033,200
4.2.02. YC	OUTH SECURE CUSTODY			
	. Salaries	4,359,066	4,360,900	4,450,100
	perating Accounts:	-,,	1,000,000	1,100,100
- 1	Employee Benefits	2,805	2,500	2,500
	Transportation and Communications	38,933	42,000	42,000
	Supplies	126,238	139,800	152,600
	Professional Services	241,222	266,200	301,400
	Purchased Services	31,452	32,000	32,000
	Property, Furnishings and Equipment	6,998	10,600	10,600
02	. Operating Accounts	447,648	493,100	541,100
		4,806,714	4,854,000	4,991,200
01	. Revenue - Federal	(1,654,665)	(2,271,400)	(2,271,400)
02	. Revenue - Provincial	(10,013)	-	-
To	tal: Youth Secure Custody	3,142,036	2,582,600	2,719,800

	-	Estimates	
<u>.</u>	Actual	Amended	Original
	\$	\$	\$
PUBLIC PROTECTION			
CORRECTIONS AND COMMUNITY SERVICES			
CAPITAL			
4.2.03. CORRECTIONAL FACILITIES			
Operating Accounts:			
Professional Services	2,560	100,000	100,000
02. Operating Accounts	2,560	100,000	100,000
Total: Correctional Facilities	2,560	100,000	100,000
TOTAL: CORRECTIONS AND COMMUNITY SERVICES	34,945,323	34,402,800	33,853,000
TOTAL: PUBLIC PROTECTION	173,438,910	173,091,200	160,169,600
TOTAL: DEPARTMENT	246,016,557	246,760,200	226,894,100

Summary of Gross Expenditure and Unexpended Balances

	\$
Original estimates (net)	226,894,100
Add (subtract) transfers of estimates	19,866,100
Addback revenue estimates net of transfers	15,871,400
Original estimates of expenditure	262,631,600
Supplementary supply	
Total Appropriation	262,631,600
Total net expenditure	246,016,557
Add revenue less transfers and statutory payments	14,538,156
Total gross expenditure (budgetary, non-statutory)	260,554,713
Unexpended balance of appropriation	2,076,887

Summary of Cash Payments and Receipts

	Payments	Receipts	Net
	\$	\$	\$
Current Account	260,095,308	14,538,156	245,557,152
Capital Account	459,405	_	459,405
Totals	260,554,713	14,538,156	246,016,557

TODD STANLEY, QC Deputy Minister and Deputy Attorney General Justice and Public Safety

DEPARTMENT OF MUNICIPAL AFFAIRS AND ENVIRONMENT Statement of Expenditure and Related Revenue FOR THE YEAR ENDED 31 MARCH 2018

	-	Estimates	
	Actual	Amended	Original
	\$	\$	\$
EXECUTIVE AND SUPPORT SERVICES			
MINISTER'S OFFICE			
CURRENT			
1.1.01. MINISTER'S OFFICE 01. Salaries Operating Accounts:	184,834	196,300	196,300
Employee Benefits	-	100	100
Transportation and Communications	43,719	46,800	46,800
Supplies	667	1,100	1,100
Purchased Services	902	800	800
Property, Furnishings and Equipment	30		-
02. Operating Accounts Total: Minister's Office	45,318	48,800	48,800
Total: Minister's Office	230,152	245,100	245,100
TOTAL: MINISTER'S OFFICE	230,152	245,100	245,100
GENERAL ADMINISTRATION			
CURRENT			
1.2.01. EXECUTIVE SUPPORT			
01. Salaries	2,169,430	2,169,500	1,517,100
Operating Accounts:			
Employee Benefits	-	1,500	1,500
Transportation and Communications	31,750	49,800	49,800
Supplies	649	5,700	5,700
Purchased Services	7,880	18,100	18,100
Property, Furnishings and Equipment	30	500	500
02. Operating Accounts	40,309	75,600	75,600
00 B	2,209,739	2,245,100	1,592,700
02. Revenue - Provincial	(185,882)	(169,000)	(169,000)
Total: Executive Support	2,023,857	2,076,100	1,423,700

DEPARTMENT OF MUNICIPAL AFFAIRS AND ENVIRONMENT (CONTINUED)

Actual Amended Original S S S S S S S S S		Actual	Estimates	
CAPITAL ADMINISTRATION CURRENT			Amended	Original
CURRENT CURR		\$	\$	\$
CURRENT 1.2.02. ADMINISTRATIVE SUPPORT 1.2.02. ADMINISTRATIVE SUPPORT 1.2.02. ADMINISTRATIVE SUPPORT 1.2.03. ADMINISTRATIVE SUPPORT 1.2.04. ADMINISTRATIV	EXECUTIVE AND SUPPORT SERVICES			
1.2.02. ADMINISTRATIVE SUPPORT 01. Salaries 173,676 184,800 185,600 Operating Accounts: Employee Benefits 58,816 74,000 76,000 Transportation and Communications 94,287 120,400 120,400 Supplies 17,945 29,300 29,300 Purchased Services 394,799 397,000 397,000 397,000 20,300 Property, Furnishings and Equipment 3,398 3,000 3,000 3,000 02. Operating Accounts 569,245 623,700 625,700 10. Grants and Subsidies 16,794 16,800 16,800 16,800 16,800 16,900 10. Grants and Subsidies 16,794 16,800 16,800 16,000 10. Grants and Subsidies 16,794 16,800 16,800 10. Grants and Subsidies 16,994 16,800 16,000 10. Grants and Subsidies 16,994 16,800 16,000 10. Grants and Subsidies 16,994 16,800 16,000 10. Grants and Subsidies 16,994 16,800 16,900 10. Grants and Subsidies 16,994 16,800 16,900 10. Grants and Subsidies 16,994 16,900 16,900 16,900 10. Grants and Subsidies 16,994 16,900 16,9	GENERAL ADMINISTRATION			
01. Salaries 173,676 184,800 185,600 Operating Accounts: Employee Benefits 58,816 74,000 76,000 Transportation and Communications 94,287 120,400 120,400 Supplies 17,945 29,300 29,300 Purchased Services 394,799 397,000 397,000 Property, Fumishings and Equipment 3,398 3,000 3,000 02. Operating Accounts 569,245 623,700 625,700 10. Grants and Subsidies 16,794 16,800 16,800 02. Revenue - Provincial (99,807) (5,000) (5,000) Total: Administrative Support 659,908 820,300 823,100 1.2.03. STRATEGIC FINANCIAL MANAGEMENT 908,565 946,400 946,400 Operating Accounts: 908 1,800 7,000 Supplies 1,023 2,500 2,500 Purchased Services 5,015 7,400 7,400 Property, Fumishings and Equipment 322 1,500 1,500 02. Operating Accounts: 13,112 20,200 20,200 <td< td=""><td>CURRENT</td><td></td><td></td><td></td></td<>	CURRENT			
Operating Accounts: Employee Benefits 58,816 74,000 76,000 Transportation and Communications 94,287 120,400 120,400 Supplies 17,945 29,300 29,300 Purchased Services 394,799 397,000 397,000 Property, Furnishings and Equipment 3,398 3,000 3,000 02. Operating Accounts 569,245 623,700 625,700 10. Grants and Subsidies 16,794 16,800 16,800 02. Revenue - Provincial (99,807) (5,000) (5,000) Total: Administrative Support 659,908 320,300 823,100 1.2.03. STRATEGIC FINANCIAL MANAGEMENT 908,565 946,400 946,400 Operating Accounts: Employee Benefits 908 1,800 1,800 Transportation and Communications 5,844 7,000 7,000 Supplies 1,023 2,500 2,500 Purchased Services 5,015 7,400 7,400 Property, Fumishings and Equipment 322 1,500 1,	1.2.02. ADMINISTRATIVE SUPPORT			
Employee Benefits 58,816 74,000 76,000 Transportation and Communications 94,287 120,400 120,400 Supplies 17,945 29,300 29,300 Purchased Services 394,799 397,000 397,000 Property, Furnishings and Equipment 3,398 3,000 3,000 02. Operating Accounts 569,245 623,700 625,700 10. Grants and Subsidies 16,794 16,800 16,800 10. Grants and Subsidies 16,800 16,800 10. Salaries 99,807 (5,000) 659,908 820,300 823,100 1.2.03. STRATEGIC FINANCIAL MANAGEMENT 908,565 946,400 946,400 946,400 <td>01. Salaries</td> <td>173,676</td> <td>184,800</td> <td>185,600</td>	01. Salaries	173,676	184,800	185,600
Transportation and Communications 94,287 120,400 120,400 Supplies 17,945 29,300 29,300 Purchased Services 394,799 397,000 397,000 Property, Furnishings and Equipment 3,938 3,000 3,000 02. Operating Accounts 569,245 623,700 625,700 10. Grants and Subsidies 16,794 16,800 16,800 20. Revenue - Provincial (99,807) (5,000) (5,000) 02. Revenue - Provincial (99,807) (5,000) (5,000) Total: Administrative Support 659,908 820,300 823,100 1.2.03. STRATEGIC FINANCIAL MANAGEMENT 908,565 946,400 946,400 Operating Accounts: 908,565 946,400 946,400 Operating Accounts: 908 1,800 1,800 Transportation and Communications 5,844 7,000 7,000 Supplies 1,023 2,500 2,500 Purchased Services 5,015 7,400 7,400 Property, Furnishings and Eq	Operating Accounts:			
Supplies 17,945 29,300 29,300 Purchased Services 394,799 397,000 397,000 Property, Fumishings and Equipment 3,398 3,000 3,000 02. Operating Accounts 569,245 623,700 625,700 10. Grants and Subsidies 16,794 16,800 16,800 759,715 825,300 828,100 02. Revenue - Provincial (99,807) (5,000) (5,000) Total: Administrative Support 659,908 820,300 823,100 1.2.03. STRATEGIC FINANCIAL MANAGEMENT 908,565 946,400 946,400 Operating Accounts: 908 1,800 1,800 Transportation and Communications 5,844 7,000 7,000 Supplies 1,023 2,500 2,500 Purchased Services 5,015 7,400 7,400 Property, Fumishings and Equipment 322 1,500 1,500 02. Operating Accounts 13,112 20,200 20,200 Total: Strategic Financial Management 53,243	Employee Benefits	58,816	74,000	76,000
Purchased Services 394,799 397,000 397,000 Property, Furnishings and Equipment 3,398 3,000 3,000 02. Operating Accounts 569,245 623,700 625,700 10. Grants and Subsidies 16,794 16,800 16,800 759,715 825,300 828,100 02. Revenue - Provincial (99,807) (5,000) (5,000) Total: Administrative Support 659,908 820,300 823,100 1.2.03. STRATEGIC FINANCIAL MANAGEMENT 01. Salaries 908,565 946,400 946,400 Operating Accounts: 908 1,800 1,800 Transportation and Communications 5,844 7,000 7,000 Supplies 1,023 2,500 2,500 Purchased Services 5,015 7,400 7,400 Property, Furnishings and Equipment 322 1,500 1,500 02. Operating Accounts 13,112 20,200 20,200 Total: Strategic Financial Management 53,243 53,300 32,000 <	Transportation and Communications	94,287	120,400	120,400
Property, Furnishings and Equipment 3,398 3,000 3,000 02. Operating Accounts 569,245 623,700 625,700 10. Grants and Subsidies 16,794 116,800 16,800 02. Revenue - Provincial (99,807) 50,000 50,000 Total: Administrative Support 659,908 820,300 823,100 1.2.03. STRATEGIC FINANCIAL MANAGEMENT 01. Salaries 908,565 946,400 946,400 Operating Accounts: Employee Benefits 908 1,800 1,800 Transportation and Communications 5,844 7,000 7,000 Supplies 1,023 2,500 2,500 Purchased Services 5,015 7,400 7,400 Property, Furnishings and Equipment 322 1,500 1,500 02. Operating Accounts 13,112 20,200 20,200 Total: Strategic Financial Management 921,677 966,600 966,600 CAPITAL 1.2.04. ADMINISTRATIVE SUPPORT 53,243 53,300 32,000	Supplies	17,945	29,300	29,300
02. Operating Accounts 569,245 623,700 625,700 10. Grants and Subsidies 16,794 16,800 16,800 759,715 825,300 828,100 02. Revenue - Provincial (99,807) (5,000) (5,000) Total: Administrative Support 659,908 820,300 823,100 1.2.03. STRATEGIC FINANCIAL MANAGEMENT 908,565 946,400 946,400 Operating Accounts: 908 1,800 7,800 Employee Benefits 908 1,800 7,000 Supplies 9,844 7,000 7,000 Supplies 1,023 2,500 2,500 Purchased Services 5,015 7,400 7,400 Property, Furnishings and Equipment 322 1,500 1,500 02. Operating Accounts 13,112 20,200 20,200 CAPITAL 1.2.04. ADMINISTRATIVE SUPPORT Operating Accounts 53,243 53,300 32,000 02. Operating Accounts 53,243 53,300 32,000 Total: Administrative Support 53,243 53,300 32,000	Purchased Services	394,799	397,000	397,000
10. Grants and Subsidies 16,794 16,800 16,800 759,715 825,300 828,100 02. Revenue - Provincial (99,807) (5,000) (5,000) Total: Administrative Support 659,908 820,300 823,100 1.2.03. STRATEGIC FINANCIAL MANAGEMENT 01. Salaries 908,565 946,400 946,400 Operating Accounts: 908 1,800 1,800 Transportation and Communications 5,844 7,000 7,000 Supplies 1,023 2,500 2,500 Purchased Services 5,015 7,400 7,400 Property, Furnishings and Equipment 322 1,500 1,500 02. Operating Accounts 13,112 20,200 20,200 Total: Strategic Financial Management 921,677 966,600 966,600 CAPITAL 1.2.04. ADMINISTRATIVE SUPPORT 53,243 53,300 32,000 02. Operating Accounts: Froperty, Furnishings and Equipment 53,243 53,300 32,000 02. Operating Accounts: 53,243 53,30	, , , , , , , , , , , , , , , , , , , ,	3,398	3,000	3,000
02. Revenue - Provincial 759,715 825,300 828,100 Total: Administrative Support 659,908 820,300 823,100 1.2.03. STRATEGIC FINANCIAL MANAGEMENT 01. Salaries 908,565 946,400 946,400 Operating Accounts: Employee Benefits 908 1,800 1,800 Transportation and Communications 5,844 7,000 7,000 Supplies 1,023 2,500 2,500 Purchased Services 5,015 7,400 7,400 Property, Furnishings and Equipment 322 1,500 1,500 02. Operating Accounts 13,112 20,200 20,200 CAPITAL 1.2.04. ADMINISTRATIVE SUPPORT Operating Accounts 53,243 53,300 32,000 02. Operating Accounts 53,243 53,300 32,000 Total: Administrative Support 53,243 53,300 32,000 Total: Administrative Support 53,243 53,300 32,000	02. Operating Accounts	569,245	623,700	625,700
02. Revenue - Provincial Total: Administrative Support (99,807) (5,000) (5,000) Total: Administrative Support 659,908 820,300 823,100 1.2.03. STRATEGIC FINANCIAL MANAGEMENT 01. Salaries 908,565 946,400 946,400 Operating Accounts: 908 1,800 1,800 Transportation and Communications 5,844 7,000 7,000 Supplies 1,023 2,500 2,500 Purchased Services 5,015 7,400 7,400 Property, Furnishings and Equipment 322 1,500 1,500 02. Operating Accounts 13,112 20,200 20,200 Total: Strategic Financial Management 921,677 966,600 966,600 CAPITAL 1.2.04. ADMINISTRATIVE SUPPORT Operating Accounts 53,243 53,300 32,000 02. Operating Accounts 53,243 53,300 32,000 Total: Administrative Support 53,243 53,300 32,000 TOTAL: GENERAL ADMINISTRATION 3,658,685	10. Grants and Subsidies			
Total: Administrative Support 659,908 820,300 823,100 1.2.03. STRATEGIC FINANCIAL MANAGEMENT 908,565 946,400 946,400 Operating Accounts: 908 1,800 1,800 Transportation and Communications 5,844 7,000 7,000 Supplies 1,023 2,500 2,500 Purchased Services 5,015 7,400 7,400 Property, Furnishings and Equipment 322 1,500 1,500 02. Operating Accounts 13,112 20,200 20,200 Total: Strategic Financial Management 921,677 966,600 966,600 CAPITAL 1.2.04. ADMINISTRATIVE SUPPORT Operating Accounts: Property, Furnishings and Equipment 53,243 53,300 32,000 02. Operating Accounts 53,243 53,300 32,000 Total: Administrative Support 53,243 53,300 32,000 TOTAL: GENERAL ADMINISTRATION 3,658,685 3,916,300 3,245,400		759,715	825,300	828,100
1.2.03. STRATEGIC FINANCIAL MANAGEMENT 01. Salaries 908,565 946,400 946,400 Operating Accounts: 808 1,800 1,800 Transportation and Communications 5,844 7,000 7,000 Supplies 1,023 2,500 2,500 Purchased Services 5,015 7,400 7,400 Property, Furnishings and Equipment 322 1,500 1,500 02. Operating Accounts 13,112 20,200 20,200 Total: Strategic Financial Management 921,677 966,600 966,600 CAPITAL 1.2.04. ADMINISTRATIVE SUPPORT Operating Accounts: 53,243 53,300 32,000 02. Operating Accounts 53,243 53,300 32,000 Total: Administrative Support 53,243 53,300 32,000 TOTAL: GENERAL ADMINISTRATION 3,658,685 3,916,300 3,245,400	02. Revenue - Provincial	(99,807)	(5,000)	(5,000)
01. Salaries 908,565 946,400 946,400 Operating Accounts: Employee Benefits 908 1,800 1,800 Transportation and Communications 5,844 7,000 7,000 Supplies 1,023 2,500 2,500 Purchased Services 5,015 7,400 7,400 Property, Furnishings and Equipment 322 1,500 1,500 02. Operating Accounts 13,112 20,200 20,200 Total: Strategic Financial Management 921,677 966,600 966,600 CAPITAL 1.2.04. ADMINISTRATIVE SUPPORT Operating Accounts: 53,243 53,300 32,000 02. Operating Accounts 53,243 53,300 32,000 Total: Administrative Support 53,243 53,300 32,000 TOTAL: GENERAL ADMINISTRATION 3,658,685 3,916,300 3,245,400	Total: Administrative Support	659,908	820,300	823,100
01. Salaries 908,565 946,400 946,400 Operating Accounts: Employee Benefits 908 1,800 1,800 Transportation and Communications 5,844 7,000 7,000 Supplies 1,023 2,500 2,500 Purchased Services 5,015 7,400 7,400 Property, Furnishings and Equipment 322 1,500 1,500 02. Operating Accounts 13,112 20,200 20,200 Total: Strategic Financial Management 921,677 966,600 966,600 CAPITAL 1.2.04. ADMINISTRATIVE SUPPORT Operating Accounts: 53,243 53,300 32,000 02. Operating Accounts 53,243 53,300 32,000 Total: Administrative Support 53,243 53,300 32,000 TOTAL: GENERAL ADMINISTRATION 3,658,685 3,916,300 3,245,400	1.2.03. STRATEGIC FINANCIAL MANAGEMENT			
Operating Accounts: Employee Benefits 908 1,800 1,800 Transportation and Communications 5,844 7,000 7,000 Supplies 1,023 2,500 2,500 Purchased Services 5,015 7,400 7,400 Property, Furnishings and Equipment 322 1,500 1,500 02. Operating Accounts 13,112 20,200 20,200 Total: Strategic Financial Management 921,677 966,600 966,600 CAPITAL 1.2.04. ADMINISTRATIVE SUPPORT Operating Accounts: 700 53,243 53,300 32,000 02. Operating Accounts 53,243 53,300 32,000 Total: Administrative Support 53,243 53,300 32,000 TOTAL: GENERAL ADMINISTRATION 3,658,685 3,916,300 3,245,400		908.565	946 400	946 400
Employee Benefits 908 1,800 1,800 Transportation and Communications 5,844 7,000 7,000 Supplies 1,023 2,500 2,500 Purchased Services 5,015 7,400 7,400 Property, Furnishings and Equipment 322 1,500 1,500 02. Operating Accounts 13,112 20,200 20,200 CAPITAL 1.2.04. ADMINISTRATIVE SUPPORT Operating Accounts: Property, Furnishings and Equipment 53,243 53,300 32,000 02. Operating Accounts 53,243 53,300 32,000 Total: Administrative Support 53,243 53,300 32,000 TOTAL: GENERAL ADMINISTRATION 3,658,685 3,916,300 3,245,400		000,000	0.10,100	0.10, 100
Transportation and Communications 5,844 7,000 7,000 Supplies 1,023 2,500 2,500 Purchased Services 5,015 7,400 7,400 Property, Furnishings and Equipment 322 1,500 1,500 02. Operating Accounts 13,112 20,200 20,200 CAPITAL 1.2.04. ADMINISTRATIVE SUPPORT Operating Accounts: Property, Furnishings and Equipment 53,243 53,300 32,000 02. Operating Accounts 53,243 53,300 32,000 Total: Administrative Support 53,243 53,300 32,000 TOTAL: GENERAL ADMINISTRATION 3,658,685 3,916,300 3,245,400	· -	908	1.800	1.800
Supplies 1,023 2,500 2,500 Purchased Services 5,015 7,400 7,400 Property, Furnishings and Equipment 322 1,500 1,500 02. Operating Accounts 13,112 20,200 20,200 CAPITAL 1.2.04. ADMINISTRATIVE SUPPORT Operating Accounts: Property, Furnishings and Equipment 53,243 53,300 32,000 02. Operating Accounts 53,243 53,300 32,000 Total: Administrative Support 53,243 53,300 32,000 TOTAL: GENERAL ADMINISTRATION 3,658,685 3,916,300 3,245,400	· ·		•	
Purchased Services 5,015 7,400 7,400 Property, Furnishings and Equipment 322 1,500 1,500 02. Operating Accounts 13,112 20,200 20,200 CAPITAL 1.2.04. ADMINISTRATIVE SUPPORT Operating Accounts: 53,243 53,300 32,000 02. Operating Accounts 53,243 53,300 32,000 Total: Administrative Support 53,243 53,300 32,000 TOTAL: GENERAL ADMINISTRATION 3,658,685 3,916,300 3,245,400	·	•	•	
Property, Furnishings and Equipment 322 1,500 1,500 02. Operating Accounts 13,112 20,200 20,200 Total: Strategic Financial Management 921,677 966,600 966,600 CAPITAL 1.2.04. ADMINISTRATIVE SUPPORT Operating Accounts: Property, Furnishings and Equipment 53,243 53,300 32,000 02. Operating Accounts 53,243 53,300 32,000 Total: Administrative Support 53,243 53,300 32,000 TOTAL: GENERAL ADMINISTRATION 3,658,685 3,916,300 3,245,400				
02. Operating Accounts 13,112 20,200 20,200 Total: Strategic Financial Management 921,677 966,600 966,600 CAPITAL 1.2.04. ADMINISTRATIVE SUPPORT Operating Accounts: 53,243 53,300 32,000 02. Operating Accounts 53,243 53,300 32,000 Total: Administrative Support 53,243 53,300 32,000 TOTAL: GENERAL ADMINISTRATION 3,658,685 3,916,300 3,245,400		•		
Total: Strategic Financial Management 921,677 966,600 966,600 CAPITAL 1.2.04. ADMINISTRATIVE SUPPORT Operating Accounts: Froperty, Furnishings and Equipment 53,243 53,300 32,000 02. Operating Accounts 53,243 53,300 32,000 Total: Administrative Support 53,243 53,300 32,000 TOTAL: GENERAL ADMINISTRATION 3,658,685 3,916,300 3,245,400				
1.2.04. ADMINISTRATIVE SUPPORT Operating Accounts: Property, Furnishings and Equipment 53,243 53,300 32,000 02. Operating Accounts 53,243 53,300 32,000 Total: Administrative Support 53,243 53,300 32,000 TOTAL: GENERAL ADMINISTRATION 3,658,685 3,916,300 3,245,400				
Operating Accounts: Property, Furnishings and Equipment 53,243 53,300 32,000 02. Operating Accounts 53,243 53,300 32,000 Total: Administrative Support 53,243 53,300 32,000 TOTAL: GENERAL ADMINISTRATION 3,658,685 3,916,300 3,245,400	CAPITAL			
Property, Furnishings and Equipment 53,243 53,300 32,000 02. Operating Accounts 53,243 53,300 32,000 Total: Administrative Support 53,243 53,300 32,000 TOTAL: GENERAL ADMINISTRATION 3,658,685 3,916,300 3,245,400	1.2.04. ADMINISTRATIVE SUPPORT			
Property, Furnishings and Equipment 53,243 53,300 32,000 02. Operating Accounts 53,243 53,300 32,000 Total: Administrative Support 53,243 53,300 32,000 TOTAL: GENERAL ADMINISTRATION 3,658,685 3,916,300 3,245,400	Operating Accounts:			
02. Operating Accounts 53,243 53,300 32,000 Total: Administrative Support 53,243 53,300 32,000 TOTAL: GENERAL ADMINISTRATION 3,658,685 3,916,300 3,245,400	. •	53,243	53,300	32,000
TOTAL: GENERAL ADMINISTRATION 3,658,685 3,916,300 3,245,400	02. Operating Accounts	53,243	53,300	
	Total: Administrative Support	53,243	53,300	
TOTAL: EXECUTIVE AND SUPPORT SERVICES 3,888,837 4,161,400 3,490,500	TOTAL: GENERAL ADMINISTRATION	3,658,685	3,916,300	3,245,400
	TOTAL: EXECUTIVE AND SUPPORT SERVICES	3,888,837	4,161,400	3,490,500

DEPARTMENT OF MUNICIPAL AFFAIRS AND ENVIRONMENT (CONTINUED)

	Actual	Estimates	
		Amended	Original
	\$	\$	\$
FIRE, EMERGENCY AND CORPORATE SERVICES			
LOCAL GOVERNANCE			
CURRENT			
2.1.01. LOCAL GOVERNANCE AND PLANNING			
01. Salaries	837,137	851,200	934,100
Operating Accounts:			
Employee Benefits	381	2,500	2,500
Transportation and Communications	42,707	61,600	61,600
Supplies	1,046	10,800	10,800
Professional Services	25,052	37,000	37,000
Purchased Services	17,644	31,800	31,800
Property, Furnishings and Equipment	50		
02. Operating Accounts	86,880	143,700	143,700
10. Grants and Subsidies	22,000	114,800	118,500
	946,017	1,109,700	1,196,300
02. Revenue - Provincial	(6,800)	(38,500)	(38,500)
Total: Local Governance and Planning	939,217	1,071,200	1,157,800
TOTAL: LOCAL GOVERNANCE	939,217	1,071,200	1,157,800
POLICY AND STRATEGIC PLANNING			
CURRENT			
2.2.01. POLICY AND STRATEGIC PLANNING			
01. Salaries	1,130,176	1,134,500	1,208,100
Operating Accounts:			
Employee Benefits	-	1,400	1,400
Transportation and Communications	4,967	9,600	9,600
Supplies	2,644	2,400	2,400
Purchased Services	5,472	8,800	8,800
Property, Furnishings and Equipment	129	1,800	1,800
02. Operating Accounts	13,212	24,000	24,000
10. Grants and Subsidies	169,003	169,100	168,900
Total: Policy and Strategic Planning	1,312,391	1,327,600	1,401,000
TOTAL: POLICY AND STRATEGIC PLANNING	1,312,391	1,327,600	1,401,000
			· · ·

	_	Estima	ites
	Actual	Amended	Original
	\$	\$	\$
FIRE, EMERGENCY AND CORPORATE SERVICES			
FIRE AND EMERGENCY SERVICES			
CURRENT			
2.3.01. FIRE SERVICES			
01. Salaries	667,956	670,000	653,900
Operating Accounts:			
Employee Benefits	6,325	6,400	6,400
Transportation and Communications	99,468	103,500	103,500
Supplies	59,368	73,600	71,600
Purchased Services	255,131	241,000	241,000
Property, Furnishings and Equipment	<u>-</u>	500	500
02. Operating Accounts	420,292	425,000	423,000
09. Allowances and Assistance	197,650	197,700	194,200
10. Grants and Subsidies	240,873	241,000	241,000
Total: Fire Services	1,526,771	1,533,700	1,512,100
2.3.02. EMERGENCY SERVICES			
01. Salaries	457,618	491,500	491,500
Operating Accounts:			
Employee Benefits	650	500	500
Transportation and Communications	137,957	146,000	146,000
Supplies	17,359	30,700	30,700
Purchased Services	19,375	27,600	27,600
Property, Furnishings and Equipment	90	6,000	6,000
02. Operating Accounts	175,431	210,800	210,800
	633,049	702,300	702,300
02. Revenue - Provincial	(6,143)	(103,900)	(103,900)
Total: Emergency Services	626,906	598,400	598,400

		Estima	ites
	Actual	Amended	Original
	\$	\$	\$
FIRE, EMERGENCY AND CORPORATE SERVICES			
FIRE AND EMERGENCY SERVICES			
CURRENT			
2.3.03. DISASTER ASSISTANCE			
01. Salaries	181,704	231,000	231,000
Operating Accounts:			
Transportation and Communications	2,481	5,000	5,000
Supplies	, -	1,000	1,000
Professional Services	347,876	370,000	1,830,000
Purchased Services	76,856	78,000	3,000,000
02. Operating Accounts	427,213	454,000	4,836,000
09. Allowances and Assistance	3,378,777	3,420,000	1,300,000
10. Grants and Subsidies	1,953,892	2,462,000	200,000
Total: Disaster Assistance	5,941,586	6,567,000	6,567,000
TOTAL: FIRE AND EMERGENCY SERVICES	8,095,263	8,699,100	8,677,500
TOTAL: FIRE, EMERGENCY AND CORPORATE		0,000,100	0,077,000
SERVICES	10,346,871	11,097,900	11,236,300
MUNICIPAL INFRASTRUCTURE AND SUPPORT			
REGIONAL AND FINANCIAL SUPPORT			
CURRENT			
3.1.01. REGIONAL SUPPORT			
01. Salaries	1,053,886	1,061,900	984,400
Operating Accounts:		400	400
Employee Benefits Transportation and Communications	- 64,499	400 84,800	400 84,800
Supplies	3,004	5,400	5,400
Purchased Services	45,185	56,400	56,400
Property, Furnishings and Equipment	1,028	1,500	1,500
02. Operating Accounts	113,716	148,500	148,500
, ,	1,167,602	1,210,400	1,132,900
02. Revenue - Provincial	(320,000)	(160,000)	(160,000)
Total: Regional Support	847,602	1,050,400	972,900

	Actual	Estimates	
		Amended	Original
	\$	\$	\$
MUNICIPAL INFRASTRUCTURE AND SUPPORT			
REGIONAL AND FINANCIAL SUPPORT			
CURRENT			
3.1.02. MUNICIPAL FINANCE			
01. Salaries	726,899	735,800	635,800
Operating Accounts:			
Employee Benefits	-	500	500
Transportation and Communications	5,644	9,700	9,700
Supplies	117	1,700	1,700
Purchased Services	3,396	4,900	4,900
Property, Furnishings and Equipment	1,673	300	300
02. Operating Accounts	10,830	17,100	17,100
Total: Municipal Finance	737,729	752,900	652,900
TOTAL: REGIONAL AND FINANCIAL SUPPORT	1,585,331	1,803,300	1,625,800
ENGINEERING SERVICES			
CURRENT			
3.2.01. MUNICIPAL INFRASTRUCTURE AND WASTE MANAGEMENT			
01. Salaries	555,531	555,600	539,900
Operating Accounts:			
Employee Benefits	-	500	500
Transportation and Communications	7,688	21,000	21,000
Supplies	1,914	500	500
Purchased Services	780	1,500	1,500
Property, Furnishings and Equipment	30	200	200
02. Operating Accounts	10,412	23,700	23,700
10. Grants and Subsidies	232,500	232,500	232,500
Total: Municipal Infrastructure and Waste Management	798,443	811,800	796,100

	-	Estimates	
	Actual	Amended	Original
	\$	\$	\$
MUNICIPAL INFRASTRUCTURE AND SUPPORT			
ENGINEERING SERVICES			
CURRENT			
3.2.02. INDUSTRIAL WATER SERVICES			
Operating Accounts:			
Transportation and Communications	3,413	8,900	8,900
Professional Services	37,678	64,000	64,000
Purchased Services	240,569	210,600	192,800
02. Operating Accounts	281,660	283,500	265,700
02. Revenue - Provincial	(96,991)	(120,000)	(120,000)
Total: Industrial Water Services	184,669	163,500	145,700
TOTAL: ENGINEERING SERVICES	983,112	975,300	941,800
FINANCIAL ASSISTANCE			
CURRENT			
3.3.01. MUNICIPAL DEBT SERVICING			
10. Grants and Subsidies	1,502,783	1,600,000	1,600,000
Total: Municipal Debt Servicing	1,502,783	1,600,000	1,600,000
3.3.02. MUNICIPAL DEBT SERVICING - PRINCIPAL			
10. Grants and Subsidies	12,357,099	12,400,000	12,400,000
Total: Municipal Debt Servicing - Principal	12,357,099	12,400,000	12,400,000
3.3.03. MUNICIPAL OPERATING GRANTS			
10. Grants and Subsidies	21,875,893	22,000,000	22,000,000
Total: Municipal Operating Grants	21,875,893	22,000,000	22,000,000
rotal. mullicipal Operating Grants	21,070,000	22,000,000	22,000,000
3.3.04. SPECIAL ASSISTANCE			
10. Grants and Subsidies	4,084,108	4,311,000	2,716,000
Total: Special Assistance	4,084,108	4,311,000	2,716,000

		Estima	ates
	Actual	Amended	Original
	\$	\$	\$
MUNICIPAL INFRASTRUCTURE AND SUPPORT			
FINANCIAL ASSISTANCE			
CURRENT			
3.3.05. COMMUNITY ENHANCEMENT			
10. Grants and Subsidies	4,204,777	4,902,200	4,902,200
Total: Community Enhancement	4,204,777	4,902,200	4,902,200
3.3.06. PROVINCIAL GAS TAX REVENUE SHARING			
10. Grants and Subsidies	7,043,201	7,100,000	7,100,000
Total: Provincial Gas Tax Revenue Sharing	7,043,201	7,100,000	7,100,000
TOTAL: FINANCIAL ASSISTANCE	51,067,861	52,313,200	50,718,200
MUNICIPAL INFRASTRUCTURE			
CURRENT			
3.4.01. MUNICIPAL INFRASTRUCTURE			
01. Salaries	2,100,394	2,449,000	2,449,000
Operating Accounts:			
Employee Benefits	677	1,000	1,000
Transportation and Communications	81,125	153,800	192,900
Supplies	3,158	11,000	11,000
Professional Services	-	150,000	150,000
Purchased Services	20,200	39,000	39,000
Property, Furnishings and Equipment	1,688	6,000	6,000
02. Operating Accounts	106,848	360,800	399,900
10. Grants and Subsidies	20,186,795	35,300,000	35,300,000
00 B	22,394,037	38,109,800	38,148,900
02. Revenue - Provincial	(100,000)	(100,000)	(100,000)
Total: Municipal Infrastructure	22,294,037	38,009,800	38,048,900
3.4.02. FEDERAL/PROVINCIAL INFRASTRUCTURE PROGRAMS			
10. Grants and Subsidies	73,984,223	99,155,500	101,078,600
01. Revenue - Federal	(43,687,317)	(69,354,600)	(69,354,600)
Total: Federal/Provincial Infrastructure Programs	30,296,906	29,800,900	31,724,000
			, , <u>, , , , , , , , , , , , , , , , , </u>

		Estima	ates
	Actual	Amended	Original
	\$	\$	\$
MUNICIPAL INFRASTRUCTURE AND SUPPORT			
MUNICIPAL INFRASTRUCTURE			
CURRENT			
3.4.03. CANADA/NEWFOUNDLAND AND LABRADOR			
GAS TAX PROGRAM 01. Salaries Operating Accounts:	319,251	319,300	312,000
Transportation and Communications	2,552	4,700	12,000
Supplies	-	2,000	2,000
Professional Services	12,337	15,000	15,000
Purchased Services	3,551	8,000	8,000
Property, Furnishings and Equipment		1,000	1,000
02. Operating Accounts	18,440	30,700	38,000
10. Grants and Subsidies	41,531,231	62,408,000	62,408,000
	41,868,922	62,758,000	62,758,000
01. Revenue - Federal	(31,358,312)	(31,358,000)	(31,358,000)
Total: Canada/Newfoundland and Labrador			
Gas Tax Program	10,510,610	31,400,000	31,400,000
3.4.04. FIRE PROTECTION VEHICLES AND EQUIPMENT			
10. Grants and Subsidies	1,857,341	1,880,000	1,880,000
Total: Fire Protection Vehicles and Equipment	1,857,341	1,880,000	1,880,000
Total. The Frotection vehicles and Equipment	1,007,041	1,000,000	1,000,000
TOTAL: MUNICIPAL INFRASTRUCTURE	64,958,894	101,090,700	103,052,900
TOTAL: MUNICIPAL INFRASTRUCTURE AND SUPPORT	118,595,198	156,182,500	156,338,700

	<u>-</u>	Estima	ntes
	Actual	Amended	Original
	\$	\$	\$
ENVIRONMENTAL MANAGEMENT AND CONTROL			
ENVIRONMENTAL MANAGEMENT			
CURRENT			
4.1.01. POLLUTION PREVENTION			
01. Salaries	2,078,555	2,090,000	2,154,600
Operating Accounts:	, ,		
Employee Benefits	911	500	500
Transportation and Communications	41,467	53,000	60,000
Supplies	14,481	25,000	25,000
Professional Services	225,397	275,000	275,000
Purchased Services	41,700	42,800	42,800
Property, Furnishings and Equipment	1,870	3,300	3,300
02. Operating Accounts	325,826	399,600	406,600
	2,404,381	2,489,600	2,561,200
01. Revenue - Federal	(11,900)		-
02. Revenue - Provincial	(241,829)	(164,600)	(164,600)
Total: Pollution Prevention	2,150,652	2,325,000	2,396,600
TOTAL: ENVIRONMENTAL MANAGEMENT	2,150,652	2,325,000	2,396,600
WATER RESOURCES MANAGEMENT			
CURRENT			
4.2.01. WATER RESOURCES MANAGEMENT			
01. Salaries	1,903,714	1,903,800	1,652,000
Operating Accounts:			
Employee Benefits	7,092	4,300	4,300
Transportation and Communications	203,652	226,700	201,700
Supplies	92,575	133,300	133,300
Professional Services	1,461,923	1,485,400	1,157,300
Purchased Services	388,997	327,600	305,600
Property, Furnishings and Equipment	9,653	3,000	3,000
02. Operating Accounts	2,163,892	2,180,300	1,805,200
	4,067,606	4,084,100	3,457,200
01. Revenue - Federal	-	(50,000)	(50,000)
02. Revenue - Provincial	(540,287)	(955,400)	(955,400)
Total: Water Resources Management	3,527,319	3,078,700	2,451,800

	<u>-</u>	Estima	ites
	Actual	Amended	Original
	\$	\$	\$
ENVIRONMENTAL MANAGEMENT AND CONTROL			
WATER RESOURCES MANAGEMENT			
CURRENT			
4.2.02. WATER QUALITY AGREEMENT			
01. Salaries	868,505	868,600	864,400
Operating Accounts:			
Employee Benefits	928	3,000	3,000
Transportation and Communications	122,714	123,800	123,800
Supplies	155,170	159,700	163,900
Purchased Services	41,737	45,200	45,200
Property, Furnishings and Equipment	1,394	1,000	1,000
02. Operating Accounts	321,943	332,700	336,900
	1,190,448	1,201,300	1,201,300
01. Revenue - Federal		(76,300)	(76,300)
02. Revenue - Provincial	(1,089,937)	(922,300)	(922,300)
Total: Water Quality Agreement	100,511	202,700	202,700
TOTAL: WATER RESOURCES MANAGEMENT	3,627,830	3,281,400	2,654,500
ENVIRONMENTAL ASSESSMENT			
CURRENT			
4.3.01. ENVIRONMENTAL ASSESSMENT AND SUSTAINABLE DEVELOPMENT			
01. Salaries	961,132	969,500	735,300
Operating Accounts:	050	000	000
Employee Benefits	250	300	300
Transportation and Communications	15,696	37,500	77,500
Supplies	15,220	7,500	7,500
Purchased Services	4,903	9,500	9,500
02. Operating Accounts	36,069	54,800	94,800
00 Develope Presided	997,201	1,024,300	830,100
02. Revenue - Provincial	(161,268)	(298,000)	(298,000)
Total: Environmental Assessment and	005.000	700 000	500 400
Sustainable Development	835,933	726,300	532,100
TOTAL: ENVIRONMENTAL ASSESSMENT	835,933	726,300	532,100
TOTAL: ENVIRONMENTAL MANAGEMENT AND CONTROL	6,614,415	6,332,700	5,583,200

		Estima	ates
	Actual	Amended	Original
	\$	\$	\$
CLIMATE CHANGE			
CLIMATE CHANGE			
CURRENT			
5.1.01. CLIMATE CHANGE			
01. Salaries	627,515	627,600	563,000
Operating Accounts:			
Employee Benefits	1,403	1,700	1,700
Transportation and Communications	29,091	34,100	34,100
Supplies	1,166	4,900	4,900
Professional Services	129,010	148,000	148,000
Purchased Services	3,936	7,300	7,300
Property, Furnishings and Equipment	1,688	500	500
02. Operating Accounts	166,294	196,500	196,500
10. Grants and Subsidies	178,318	500,000	500,000
Total: Climate Change	972,127	1,324,100	1,259,500
TOTAL: CLIMATE CHANGE	972,127	1,324,100	1,259,500
TOTAL: CLIMATE CHANGE	972,127	1,324,100	1,259,500
TOTAL: DEPARTMENT	140,417,448	179,098,600	177,908,200

DEPARTMENT OF MUNICIPAL AFFAIRS AND ENVIRONMENT (CONTINUED)

Summary of Gross Expenditure and Unexpended Balances

	\$
Original estimates (net)	177,908,200
Add (subtract) transfers of estimates	1,190,400
Addback revenue estimates net of transfers	103,875,600
Original estimates of expenditure	282,974,200
Supplementary supply	
Total Appropriation	282,974,200
Total net expenditure	140,417,448
Add revenue less transfers and statutory payments	77,906,473
Total gross expenditure (budgetary, non-statutory)	218,323,921
Unexpended balance of appropriation	64,650,279

Summary of Cash Payments and Receipts

	Payments	Receipts	Net
	\$	\$	\$
Current Account	218,270,678	77,906,473	140,364,205
Capital Account	53,243		53,243
Totals	218,323,921	77,906,473	140,417,448

JAMIE CHIPPETT
Deputy Minister
Municipal Affairs and Environment

NEWFOUNDLAND AND LABRADOR HOUSING CORPORATION Statement of Expenditure and Related Revenue FOR THE YEAR ENDED 31 MARCH 2018

		Estima	ites
	Actual	Amended	Original
	\$	\$	\$
HOUSING			
HOUSING OPERATIONS AND ASSISTANCE			
CURRENT			
1.1.01. HOUSING OPERATIONS AND ASSISTANCE			
10. Grants and Subsidies	40,913,935	40,914,000	40,134,600
Total: Housing Operations and Assistance	40,913,935	40,914,000	40,134,600
TOTAL: HOUSING OPERATIONS AND ASSISTANCE	40,913,935	40,914,000	40,134,600
TOTAL: HOUSING	40,913,935	40,914,000	40,134,600
TOTAL: NEWFOUNDLAND AND LABRADOR HOUSING CORPORATION	40,913,935	40,914,000	40,134,600

NEWFOUNDLAND AND LABRADOR HOUSING CORPORATION (CONTINUED)

Summary of Gross Expenditure and Unexpended Balances

	\$
Original estimates (net)	40,134,600
Add (subtract) transfers of estimates	779,400
Addback revenue estimates net of transfers	<u>-</u>
Original estimates of expenditure	40,914,000
Supplementary supply	_
Total Appropriation	40,914,000
Total net expenditure	40,913,935
Add revenue less transfers and statutory payments	_
Total gross expenditure (budgetary, non-statutory)	40,913,935
Unexpended balance of appropriation	65

Summary of Cash Payments and Receipts

	Payments	Receipts	Net
	\$	\$	\$
Current Account	40,913,935		40,913,935
Totals	40,913,935		40,913,935

GLENN GOSS (A) Chair and Chief Executive Officer Newfoundland and Labrador Housing Corporation

CONTINGENCY RESERVE Statement of Expenditure and Related Revenue FOR THE YEAR ENDED 31 MARCH 2018

		Estimates	
	Actual	Amended	Original
	\$	\$	\$
CONTINGENCY RESERVE			
CONTINGENCY RESERVE			
CURRENT			
1.1.01. CONTINGENCY RESERVE			
14. Contingency Reserve	-	6,649,800	25,000,000
Total: Contingency Reserve		6,649,800	25,000,000
TOTAL: CONTINGENCY RESERVE	<u>-</u>	6,649,800	25,000,000
TOTAL: CONTINGENCY RESERVE		6,649,800	25,000,000
TOTAL: CONTINGENCY RESERVE	-	6,649,800	25,000,000

CONTINGENCY RESERVE

Summary of Gross Expenditure and Unexpended Balances

	\$
Original estimates (net)	25,000,000
Add (subtract) transfers of estimates	(18,350,200)
Addback revenue estimates net of transfers	_
Original estimates of expenditure	6,649,800
Supplementary supply	_
Total Appropriation	6,649,800
Total net expenditure	-
Add revenue less transfers and statutory payments	_
Total gross expenditure (budgetary, non-statutory)	_
Unexpended balance of appropriation	6,649,800

Summary of Transfers of Estimates

Department

Advanced Education, Skills and Labour	1,700,000
Children, Seniors and Social Development	11,422,700
Justice and Public Safety	5,227,500
Total	18,350,200

Schedule 1

PROVINCE OF NEWFOUNDLAND AND LABRADOR

Provincial and Federal Revenue Current Account Revenue for the year ended 31 March 2018 with comparative figures for 2017

	<u>2018</u> (\$000)	2017 (\$000)
GENERAL GOVERNMENT SECTOR AND LEGISLATIVE BRANCH:		
DEPARTMENT OF FINANCE		
Government of Canada		
Statutory subsidies:		
Special	9,100	9,100
Population	420	420
Government and legislation	190	190
Payments under Federal-Provincial fiscal arrangements:	100	100
Health and social transfers - note 1	739,369	725,097
Less: Tax equalization recovery	-	(4,520)
,	749,079	730,287
Taxation		
Personal income tax - note 2	1,400,314	1,510,940
Harmonized sales tax - note 3	1,136,430	1,086,287
Gasoline tax - note 4	268,153	297,419
Corporate income tax - note 5	189,639	269,098
Health and post secondary education tax (payroll tax)	168,930	177,148
Tobacco tax	148,802	160,891
Sales tax	130,178	73,610
Insurance companies tax	87,142	82,910
Mining tax and royalties	62,758	88,563
Financial corporation capital tax	39,412	33,656
Provincial business tax	1,572	2,444
School tax	8	15
	3,633,338	3,782,981

PROVINCIAL AND FEDERAL REVENUE (continued)

	2018	2017
	(\$000)	(\$000)
DEPARTMENT OF FINANCE (CONTINUED)		
Other		
Newfoundland Liquor Corporation	180,000	198,000
Atlantic Lottery Corporation Incorporated	130,580	134,283
Offshore revenue fund	5,766	26,272
Tobacco Settlement	1,796	1,783
Certificate Fees	560	602
Wholesalers licence fees	486	598
Statutory oil royalties	390	387
Diesel permits	176	150
Miscellaneous revenue	122	43
Dividend revenue	<u></u>	3,000
	319,876	365,118
Total: Department of Finance	4,702,293	4,878,386
SERVICE NEWFOUNDLAND AND LABRADOR		
Vehicles and drivers licences	96,769	99,168
Registration fees	38,006	39,202
Licences and certificates	3,404	3,167
Miscellaneous revenue	308	191
Total: Service Newfoundland and Labrador	138,487	141,728
Total: General Government Sector and Legislative Branch	4,840,780	5,020,114
RESOURCE SECTOR:		
DEPARTMENT OF FISHERIES AND LAND RESOURCES		
Inland fish and game licences	4,925	4,958
Crown lands	3,737	3,652
Forestry royalties and fees	2,058	2,161
Licences and certificates	948	941
Miscellaneous revenue	154	808
Total: Department of Fisheries and Land Resources	11,822	12,519

PROVINCIAL AND FEDERAL REVENUE (continued)

	2018	2017
	(\$000)	(\$000)
RESOURCE SECTOR (CONTINUED):		
DEPARTMENT OF NATURAL RESOURCES		
Offshore royalties	959,477	1,087,648
Water power rentals	6,361	7,542
Quarry royalties	3,202	767
Mining lease rentals	1,866	2,086
Mineral licence renewals	789	348
Regular quarry permits	626	265
Quarry fees and leases	441	280
Exploration licences and fees	277	357
Mineral holding tax	226	60
Forfeitures of security deposits	62	262
Miscellaneous revenue	33	42
Total: Department of Natural Resources	973,360	1,099,657
DEPARTMENT OF TOURISM, CULTURE, INDUSTRY AND INNOVATION		
Miscellaneous revenue	1,259	1,353
Park permits	1,413	1,237
Total: Department of Tourism, Culture, Industry and Innovation	2,672	2,590
Total: Resource Sector	987,854	1,114,766
SOCIAL SECTOR:		
DEPARTMENT OF JUSTICE AND PUBLIC SAFETY		
Court fees and forfeitures	10,832	9,061
Supreme court fees	2,650	2,645
Total: Department of Justice and Public Safety	13,482	11,706

PROVINCIAL AND FEDERAL REVENUE (continued)

	2018	2017
	(\$000)	(\$000)
SOCIAL SECTOR (CONTINUED):		
DEPARTMENT OF MUNICIPAL AFFAIRS AND ENVIRONMENT		
Water power rentals	883	823
Miscellaneous revenue	106	72
Total: Department of Municipal Affairs and Environment	989	895
Total: Social Sector	14,471	12,601
Total: Current Account Revenue	5,843,105	6,147,481

See accompanying notes.

Less: Other tax credits

REPORT ON THE PROGRAM EXPENDITURES AND REVENUES OF THE CONSOLIDATED REVENUE FUND

NOTES TO SCHEDULE OF PROVINCIAL AND FEDERAL REVENUE FOR THE YEAR ENDED 31 MARCH 2018

1. Health and Social Transfers	
The health and social transfer payments for the year ended 31 March 2018 consist of the following:	
	(\$000)
Health Transfers	. ,
2017-18 entitlement	536,008
Plus: 2016-17 CHT underpayment	447
Plus: Home Care and Mental Health Funding	4,383
	540,838
Social Transfers	
2017-18 CST entitlement	198,366
Plus: 2016-17 CST underpayment	165
	198,531
Total Health and Social Transfers	739,369
2. Personal Income Tax	
Personal Income Tax payments for the year ended 31 March 2018 consist of the following:	
	(\$000)
2017-18 entitlement	1,527,009
Plus: Home heat fuel tax credit	4
Less: Seniors credit	54,525
Less: HST low income tax credit	65,142
Less: Child tax benefit	6,725
Less: Parental support	48

259

1,400,314

189,639

REPORT ON THE PROGRAM EXPENDITURES AND REVENUES OF THE CONSOLIDATED REVENUE FUND

NOTES TO SCHEDULE OF PROVINCIAL AND FEDERAL REVENUE (continued)

3. Harmonized Sales Tax

Harmonized Sales Tax payments for the year ended 31 March 2018 consist of the following:

	That me made of the foundation and the foundation and the following.	
		(\$000)
	2017-18 entitlement	1,206,951
	Plus: 2010 tax year underpayment	5
	Plus: 2011 tax year underpayment	1,081
	Plus: 2012 tax year underpayment	464
	Plus: 2014 tax year underpayment	1,142
	Less: 2012 tax year overpayment	80
	Less: 2013 tax year overpayment	2,948
	Less: 2014 tax year overpayment	608
	Less: 2015 tax year overpayment	21,260
	Less: 2016 tax year overpayment	33,476
	Less: 2017 tax year overpayment	14,675
	Less: Refund of taxes	166
		1,136,430
4.	Gasoline Tax	
	Gasoline taxes for the year ended 31 March 2018 consist of the following:	
		(\$000)
	2017-18 tax paid	270,488
	Less: Gasoline tax rebate	2,335
		268,153
_	Cornerate Income Tay	
5.	Corporate Income Tax	
	Corporate Income Tax payments for the year ended 31 March 2018 consist of the following:	
		(\$000)
	2017-18 entitlement	371,430
	Plus: 2016 Preferred share dividend	6,599
	Less: Overpayment of taxes	1,920
	Less: R&D tax credit	17,223
	Less: Film and video tax credit	4,041
	Less: Interactive digital media tax credit	897
	Less: Recovery of CIT (2013 tax year)	164,309

Schedule 2

PROVINCE OF NEWFOUNDLAND AND LABRADOR

Net Capital Expenditure Summarized for the year ended 31 March 2018 with comparative figures for 2017

	Gross	Revenue	venue Net	
	Expenditure	Applied	2018	2017
	(\$000)	(\$000)	(\$000)	(\$000)
General Capital Expenditures:				
Buildings and land	34,083	3	34,080	82,706
Highways, roads, bridges and airstrips	102,390	24,464	77,926	(16,651)
Machinery, equipment and ferries	28,029	2,550	25,479	32,228
	164,502	27,017	137,485	98,283
Capital Grants	52,117	5,762	46,355	(4,494)
Loans, Advances and Investments	1,273,273	232,876	1,040,397	1,082,794
	1,489,892	265,655	1,224,237	1,176,583

Note:

The composition of General Capital Expenditures is consistent with the definition of Capital Account Expenditures per page ii of the 2017-18 Estimates.

Refer to Statement I of the 2017-18 Estimates for original estimates of net capital expenditure (\$801.6 million).